Czech University of Life Sciences Prague

Faculty of Tropical AgriSciences



Maternal Behaviour in Giraffes

(Giraffa camelopardalis)


PhD Thesis

Ing. Markéta Gloneková

Department of Animals Science and Food Processing

Chief supervisor: prof. MVDr. Eva Baranyiová, CSc. Specialist supervisor: Ing. Karolína Brandlová, PhD.

Prague 2016



ALLONURSING IN CAPTIVE GIRAFFES

© Markéta Gloneková

STATEMENT

I declare that I prepared this dissertation thesis entitled "Maternal behaviour in Giraffes (*Girafa camelopardalis*)" alone and that I used the literature that is mentioned in the references. All presented photographs were taken by myself.

In Prague: 2.9. 2016

Markéta Gloneková

ACKNOWLEDGEMENTS

I would like to thank my chief supervisor Eva Baranyiová for her leadership, support and helpful comments on all of the manuscripts, other output and the dissertation as a whole. Special thanks goes to my specialist supervisor Karolína Brandlová who started this project, gave me the opportunity to join it as she was the supervisor of my bachelor and master thesis, became my very good friend, colleague and co-author of all the output. Further I would like to express really sincere thanks to Jan Pluháček, first as the opponent of my master thesis and independent anonymous opponent of other output, who became my friend and co-author as well and always helped me with all my requirements.

I would also like to thank Pavla Jůnková Vymyslická for the many hours we spent together observing giraffes in Senegal, cooperation on the manuscript and all helpful comments, Magdalena Žáčková for cooperation on manuscripts and Edita Horová for very good collaboration in observing giraffes in Prague as well as writing the manuscript.

I am very grateful to the management and other staff of the zoological gardens for their help during my research and providing the necessary information. Namely Libuše Veselá from Olomouc zoo, Barbora Dobiášová, Jan Marek, Jaroslav Šimek, Katka Pechrová and Jindra Kotrbáčková from Prague zoo, Luděk Čulík from Dvůr Králové zoo and Luboš Melichar from Liberec zoo; I also sincerely thank the Society for the Protection of the Environment and Fauna in Senegal (SPEFS) and Directorate of National Parks of Senegal (DPN) for the opportunity to observe giraffes in the Bandia reserve in Senegal.

I am very thankful to Tamara Fedorova for her patient help with all the formal aspects of the work, Michaela Levá, Pavla Hejcmanová and Radim Kotrba for the helpful comments during the research. I owe an equal debt to the students who cooperated on the research in both environments Lucie Valdhansová, Barbora Olejníková, Markéta Grúňová, Markéta Švejcarová and Lenka Malyjurková.

Special thanks go to my family, primarily to my mother and grandmother for their support, especially for babysitting my daughter during the writing of this thesis and my partner for support and help with collecting data.

This work was supported by the Grant Agency of the Czech University of Life Sciences Prague CIGA 20135010, CIGA 20134217 and the Grant Agency of the Faculty of Tropical AgriSciences IGA 20155014, IGA 20165017.

ABSTRACT

Allomaternal care is one of the most interesting types of cooperation among females. Its most extreme form is allonursing, nursing of a non-filial young, which is still not completely understood, even though many hypotheses have been postulated. This type of cooperation among giraffes had not been expected for long time. This was based on the initial opinion that giraffes do not have social system and form only weak social bonds. However, my bachelor and master theses showed high occurrence of allonursing in captive giraffes.

The first aim (1) of this thesis was to test all possible hypotheses explaining allonursing in captive giraffes. However, a lot of the information needed to test them were missing, which resulted in the formulation of further aims. The second aim (2) was to test the hierarchy in captive giraffes. The third aim (3) was to describe the growth and weight of captive giraffes. The fourth aim (4) was to compare nursing patterns in the zoo and in the nature reserve Bandia, Senegal and the last aim (5) was to test the social bonds among giraffes in the nature reserve Bandia, Senegal.

(1) From 2007 - 2011, the nursing behaviour of 24 females and 37 calves was observed. Eighty-three percent of the females allonursed a nonfilial calf and 86.5% of calves allosuckled from a nonmaternal female. Allonursing in giraffes was explained by milk-theft from the point of view of the calves and possible reciprocity among females. (2) The agonistic interactions of 31 giraffes were recorded in four herds. A linear hierarchy was been found among giraffes and rank was significantly affected by age and time spent in the herd. (3) The weight data from 43 giraffes in Prague zoo were collected from 2009 - 2013 and provided the basic information about giraffe growth and weight. (4) I also observed the nursing behaviour of seven and four female-calf pairs in the fenced Bandia reserve, Senegal, and in Prague zoo, respectively, both for 22 days. The differences in nursing patterns were likely to reflect anti-predator behaviour, the population density of animals and the distribution of food resources. (5) Finally, I investigated the social preferences of 28 introduced giraffes in semi-captivity in the nature reserve Bandia, Senegal and provided the results supporting the existence of a fission-fusion social system among giraffes with social preferences among adult females.

The overall results provide unique findings on allonursing in general as well as changing our perspective on giraffe social behaviour.

Key Words: Maternal behaviour, allonursing, social behaviour, hierarchy, weight, growth, giraffe, *Giraffa camelopardalis*

ABSTRAKT

Alomateřská péče je jedním z nejzajímavějších typů spolupráce mezi samicemi. Extrémní formou alomateřské péče je alokojení, kojení nevlastního mláděte, které stále není jednoznačně pochopeno, ačkoliv k jeho vysvětlení byla stanovena řada hypotéz. Tuto formu spolupráce mezi žirafami nikdo nepředpokládal, neboť se dlouho předpokládalo, že žirafy nemají rozvinutý sociální systém a tvoří pouze velmi slabé sociální vazby. Výsledky mojí bakalářské a diplomové práce však ukázaly vysoký výskyt alokojení u žiraf v zoologické zahradě.

Prvním cílem (1) této práce bylo testovat všechny hopotézy, které by mohly vysvětlovat alokojení u žiraf v zoologické zahradě. Mnoho informací potřebných k naplnění prvního cíle ale chybělo, proto vznikly cíle další. Druhým cílem (2) bylo testovat hierarchii žiraf v zoologické zahradě, třetím (3) popsat růst a hmotnost žiraf v zoologické zahradě, třetím (3) popsat růst a hmotnost žiraf v zoologické zahradě, čtvrtý cíl byl (4) porovnat kojení v zoologické zahradě a v přírodní rezervaci Bandia v Senegalu a poslední cíl (5) testovat sociální vztahy mezi žirafami v přírodní rezervaci Bandia v Senegalu.

(1) V letech 2007 – 2011 bylo sledováno kojení 24 samic a 37 mláďat. Osmdesát tři procent samic alokojilo nevlastní mláďata a 86.5% mláďat alosálo od cizích samic. Alokojení bylo vysvětleno pomocí hypotézy krádeže mléka z pohledu mláďat a reciprocitou z pohledu samic. (2) Byly sledovány agonistické intereakce 31 žiraf ve 4 stádech a prokázána lineární hierarchie. Postavení žiraf v rámci této hierarchie bylo signifikantně ovlivněno věkem a dobou strávenou ve stádě. (3) V letech 2009 – 2013 byla sbírána data o hmotnosti 43 žiraf v pražské zoo, tyto údaje daly vznik prvnímu přehledu o žirafím růstu a hmotnosti vůbec. (4) Pozorovala jsem také kojení 7 a 4 dvojic samicemládě v přírodní rezervaci Bandia v Senegalu a v Zoo Praha, obě skupiny po dobu 22 dní. Byly nalezeny rozdíly v kojení způsobené pravděpodobně antipredačním chováním, hustotou populace a distribucí potravních zdrojů. (5) Nakonec jsem také zkoumala sociální preference 28 introdukovaných žiraf v přírodní rezervaci Bandia v Senegalu. Výsledky podporují existenci sociálního systému fission – fusion a sociálních preferencí mezi samicemi žiraf. Všechny závěry této práce jsou velmi unikátní a přinášejí jak nové výsledky o alokojení obecně, tak mění původní pohled na sociální chování žiraf, které bylo několik let opomíjené.

Klíčová slova: Mateřské chování, alokojení, sociální chování, hierarchie, hmotnost, růst, žirafa, *Giraffa camelopardalis*

1. CONTENT

1.	Introduction10
2.	Theoretical background12
2.1.	Maternal behaviour
	2.1.1. Allomaternal behaviour
	2.1.2. Allonursing
2.2.	The Giraffe
	2.2.1. Giraffe status, subspecies and numbers
	2.2.2. Social behaviour of giraffes
	2.2.3. Maternal behaviour of giraffes
3.	Aims of the Thesis23
4.	Material and Methods24
4.1.	The observed animals
4.2.	Management of stables of involved zoos
5.	Results
5.1.	Stealing milk by young and reciprocal mothers: high incidence of allonursing in giraffes (<i>Giraffa Camelopardalis</i>)
5.2.	The First Description of Dominance Hierarchy in Captive Giraffe: Not Loose and Egalitarian, but Clear and Linear
5.3.	The Weight of Rothschild Giraffe—Is It Really Well Known?55
5.4.	Giraffe nursing behaviour reflects environmental conditions
5.5.	Social Preferences of Translocated Giraffes (<i>Giraffa camelopardalis giraffa</i>) in Senegal: Evidence for Friendship among Females?
6.	Discussion and conclusion102
7.	References105
8.	List of Appendices119

1. INTRODUCTION

Cooperation is currently a very attractive topic in behavioural ecology (Clutton-Brock 2009; Bshary & Oliveira 2015; Engelhardt 2016). An especially important form of cooperation is common parental care or allomaternal care (Clutton-Brock 1991; Engelhardt 2016), since raising young requires a great deal of energy (Sadleir 1984; Clutton-Brock 1991; Gittleman & Thompson 1988). An extreme form of allomaternal behaviour is allonursing (Cameron et al., 1999a), a phenomenon where a female nurses young or young ones that are not her own (Packer et al. 1992; Roulin 2002). This behaviour is still not understood, even if it is found in many mammalian species and many hypotheses exist, as different studies obtained different results and came to different conclusions (Boness 1990; Cassinello 1999; Nunez et al. 2013; Zapata et al. 2009b; Zapata et al. 2010; Maniscalco et al. 2007; Brandlová et al. 2013; Víchová & Bartoš 2005; Engelhardt et al. 2015).

When I started this research, giraffes (*Giraffa camelopardalis*) were thought to be animals without a social system and social bonds (Estes 1991). Moreover, some studies indicated that the relationship between mother and young giraffe is weak (Dagg & Foster 1976), because calves spent more time with other young than with their mothers (Saito 2009). Contradicting this opinion is the fact that giraffes create so-called "nurseries" (*crèches*), groups of young guarded by one female (Pratt & Anderson 1979). The creation of nurseries could be understood as a form of common parental care (Riedman 1982). Despite this fact, giraffe social behaviour has not been studied for many years.

Recent studies, including this thesis, produced the opposite results and confirm the existence of a social system as well as a stronger bond between the mother and calf than was previously argued (Bercovitch et al. 2006; Bercovitch & Berry 2010; Carter et al. 2013b). This thesis is the result of long-term research started in 2007 by observing the nursing behaviour of giraffes in Prague zoo, which I joined in 2008 and which provided the first results in the form of my bachelor and master's thesis. I discovered an extremely high rate of allonursing in captive giraffes, which represents more than 50% of all nursing. Such a rate remains one of the highest occurrences in mammals and makes the giraffe a very suitable species for studying allomaternal behaviour.

The main aim was to test all the possible hypotheses explaining allonursing. However, a lot of information needed to test the hypotheses was missing – the existence of a hierarchy in giraffe females in the zoo was unknown, social bonds among the females both in the zoo and in the reserve needed to be clarified and information about the weight and growth of giraffes in general has not been published before. For this reason my first aim to study allonursing changed somewhat and I have been trying to fill in the gaps in the story of giraffes through my other aims. Therefore, the final form of this thesis consists of four articles and one manuscript (submitted after major revision). All of them relate to the maternal and social behaviour of giraffes, mostly in the zoo, partly in a nature reserve in Senegal.

I believe that my thesis helps to understand both allonursing behaviour in general and the related behaviour of the giraffe, an animal who everyone knows, but still holds many surprises.

2. THEORETICAL BACKGROUND

2.1. Maternal behaviour

Parental care in general is the strategy which helps offspring to survive, thereby increasing the fitness of a parent's offspring (Clutton-Brock, 1991) and enhancing the parents' reproductive success (Klopfer 1967; Trivers 1972). The parental care evolved by natural selection and its origins lies at the basis of social behaviour (Darwin 1871). There is a great diversity of parental care patterns (Clutton-Brock 1991; Krebs & Davies 2012): biparental care when both parents care, uniparental care when only the male or only female cares or no care. Some species exhibit multiple patterns of care, where more than one of these basic patterns is present (Clutton-Brock 1991; Webb et al. 1999). There are few, if any species of mammal, and certainly no species of ungulate, in which the young can survive in the absence of maternal care (Alexander 1988) as the nursing relationship between the young and the mother is the most important (Gubbernick 2013).

The maternal-filial relationship has been considered a special relationship and very intensive in ungulates (Klopfer 1967). Among ungulates, two strategies are known; offspring follow the mother ("following" strategy) versus species in which the offspring remain hidden ("hiding" strategy; Fisher et al. 2002). These two strategies also differ in their nursing behaviour. While shorter and more frequent suckling bouts occur in followers, the nursing of hiders takes place only a few times per day but is longer (Carl & Robbins 1988).

2.1.1. Allomaternal behaviour

Allomaternal behaviour is the behaviour devoted to a non-filial young and is most common in cooperative breeding societies (Solomon & French 1997). However, allomaternal care is very costly in terms of the mother's energy (Maniscalco et al. 2007; Trivers 1974). Over 120 mammalian species were reported to be cooperative breeders (Riedman 1982). Cooperative breeding could be explained as breeding females' assistance in the protection and feeding of other females' offspring (Lukas & Clutton-Brock 2012). Animals that are active in taking care of other family members are called "helpers" (Krebs & Davies 1981). Franck (1996) and also Krebs and Davies (1981) prefaced that helpers are often not related or are only a distant relation (Clutton-Brock 2002). So-called allomaternal behavior has been reported in many groups across mammalian orders and includes various degrees of common care (Riedman 1982). Common nesting (Komdeur 1994), babysitting a group of young from different females by only one female (Doolan & Macdonald 1999), the creation of "nurseries" (*creches*) formed of the young ones of different females (Bon & Campan 1996) where each female becomes a babysitter in turn (Riedman 1982; Stanford 1992). Nurseries relieve females from various maternal activities, especially from nursing (Riedman 1982).

2.1.2. Allonursing

Allonursing or allosuckling is suckling behaviour between a female and a nonfilial offspring of the same species (Packer et al. 1992). The term allonursing is used when a female nurses a non-filial calf and allosuckling when a calf suckles from a non-maternal female (Bartoš et al. 2001ab; Drábková et al. 2008; Zapata et al. 2009ab). Packer et al. (1992) created the pivotal list of species as he assambled data on more than 100 species of mammals. Allonursing has been reported in almost 70 taxa in his study. Packer's work was a very important launching point for research into allonursing. Many of his sources were on the basis of personal communication and many have been not published yet. Appendix 1 shows the allonursing species reported from Packer's research, contains both the original and current sources and has grown to more than 100 allonursing species.

Allonursing is not yet completely understood, because lactation is very energydemanding (Gittleman & Thompson 1988) and the risk of transmission of pathogens between the female and the non-filial calf is increased (Roulin 2002). On the other hand, allosuckling is easier to understand, as the young ones can gain more energy supply, compensate for growth deficiency (Bartoš et al. 2001a) or get a more diverse spectrum of immunoglobulins, if they suckle from several females (Roulin & Heeb 1999). The causes of alloparental care may be based on endocrinological levels of prolactin, future direct fitness, present and future indirect fitness, and social structures providing opportunities for the expression of parent-like behaviour in an alloparental context (Mumme 1997). Many hypotheses explaining allonursing which are not mutually exclusive have been formulated.

2.1.2.1. Kin selection hypothesis

The kin selection hypothesis suggests cooperation among relatives (Clutton-Brock 2002). The female nurses a non-filial calf only if they share genes (Packer et al. 1992). More precisely, this hypothesis predicts that females preferentially nurse more or less related than unrelated offspring. A review of empirical evidence for this prediction requires a distinction between species in which social groups are often composed of closely related females (Hayes 2000) or of a mixture of related and unrelated individuals (Roulin 2002). Several studies supported the kin-selection hypothesis as a possible explanation for allonursing in ungulates (Ekvall 1998; Engelhardt et al. 2016b).

2.1.2.2. Reciprocity hypothesis

The reciprocity hypothesis suggests cooperation among individuals of the same herd (Roulin 2002). This hypothesis assumes that one animal helps another (allonurse the non-filial offspring) and expects that the recipient will help back (Roulin 2002). According to Pusey & Packer (1994), two females raise young of a higher fitness when they nurse each other's offspring than when they do not share milk. The benefits for a female of having her offspring nursed by other females should be so large that she agrees to reciprocate by nursing the offspring of others to ensure that members of her group will continue to nurse her offspring (Roulin 2002). Usually, some individuals performed more allonursing than others (Murphey et al. 1991; 1995; Pusey & Packer 1994; Plesner Jensen et al. 1999). Reciprocating females may differ in their state of health and therefore if they exchange the same amount of similar quality milk, they may pay a different cost of doing so (Roulin 2002). Only two recent studies supported reciprocity as an explanation for allonursing (Ekvall 1998).

2.1.2.3. Parenting hypothesis

In the parenting hypothesis, the female improves her maternal skills (Packer et al. 1992; Roulin 2002). Therefore, this hypothesis suggests that the primiparous (and less experienced) females will allonurse more than the multiparous (thus more experienced) females (Roulin 2002). This hypothesis is particularly relevant in species in which young,

virgin females lactate spontaneously, since in these species the females can acquire maternal skills without having to pay the cost of producing offspring. The parenting hypothesis is unlikely to apply to females that nurse alien offspring alongside their own. This is because the nursing of genetic offspring should be sufficient to gain maternal experience (Roulin 2002). Empirical evidence of this is still lacking.

2.1.2.4. The hypothesis of social benefits

In hierarchically ordered societies, adult females could also receive social benefits by allonursing non-filial calves. According to this hypothesis of social benefits, females preferentially allonurse the offspring of dominant females (Packer et al. 1992; Roulin 2002; Baldovino & Di Bitetti 2007). By nursing non-filial offspring females may have access to a social group, increase their social status or avoid aggression from conspecifics (Riedman 1982; Plesner Jensen et al. 1999; Roulin 2002). Packer et al. 1992 in his list of allonursing animals noted one case of a dominant female allonursing the young of a subordinate female. This information was obtained by personal communication and has never been confirmed or clarified in any research articles.

2.1.2.5. The milk evacuation hypothesis

Females can nurse non-filial offspring to evacuate the surplus milk that their own offspring do not consume (Wilkinson 1992). 'Therefore, the milk evacuation hypothesis does not apply when a female nurses an alien offspring while her own offspring are still hungry and attempt to suckle foster mothers' (Roulin 2002). Wilkinson (1992) proposed that well-fed females nurse allosucklers to evacuate the rest of their milk before resuming foraging activities. In this way, they may reduce their own body weight, avoid teat infection, and reduce painful pressure in the breast (Lee 1987; O'Brien & Robinson 1991). Allonursing as a strategy to evacuate milk may also explain females that lose their young and adopt other young (Riedman & Le Boeuf 1982), as it may enable females to lose body weight quicker (Roulin 2002).

2.1.2.6. The misdirected parental care hypothesis

In this case the female cannot recognize that she is nursing a non-filial calf, often found in young or primiparous unexperienced females (Roulin 2002; Zapata et al. 2009b; Maniscalco et al. 2007). This hypothesis can be included among the non-adaptive behaviour arising from unnatural conditions or high density of animals (Clutton-Brock & Harvey 1979) and would persist as a by-product of a group living where the benefits of breeding close to each other are greater than the costs, including those associated with allomaternal care (Pusey & Packer 1994; Manning et al. 1995). Furthermore, misdirected parental care is more common in animal groups producing larger litters, as it may be more difficult to find a non-filial offspring in the group of filial ones (Packer et al. 1992).

2.1.2.7. The milk theft hypothesis

The misdirected parental care hypothesis is often connected with the milk theft hypothesis (Roulin 2002; Brandlová et al. 2013), explaining the behaviour of the non-filial calves "stealing" the milk without the female noticing (Zapata et al. 2009b; Packer et al. 1992). Milk theft or "parasitism" is most widespread in monotocous taxa (Murphey et al. 1995; Packer et al. 1992). The calves mostly suckle in positions where it would be difficult to identify them (Zapata et al. 2009b) or together with the filial calf (Brandlová et al. 2013).

2.1.2.8. The compensation hypothesis

The compensation hypothesis suggests that offspring allosuckle to compensate for low birth mass, insufficient maternal milk supply or inadequate growth (Roulin & Heeb 1999; Víchová & Bartoš 2005). A few studies found that calves are probably allosucking to compensate for previous deficiencies in maternal milk (Zapata et al. 2010; Víchová & Bartoš 2005) which is in line with the compensation hypothesis.

2.1.2.9. The hypothesis of improved nutrition

The improved nutrition hypothesis states that offspring improve their nutrition, and hence mass gain, by the ingestion of non-maternal milk in addition to maternal milk (Engelhardt et al. 2016a). The improved nutrition hypothesis was found in domesticated red deer, *Cervus elaphus* (Landete-Castillejos et al. 2005) and reindeer (*Rangifer tarandus*; Engelhardt et al. 2016a).

2.2. The Giraffe

2.2.1. Giraffe status, subspecies and numbers

Giraffe as a species (*Giraffa Camelopardalis*) is listed as Least Concern in the IUCN Red List as the species remains widespread, with a total population numbering more than 100,000 individuals. However, the population trend is declining. Some populations remain stable, but some are genuinely threatened (Fennessy & Brown 2010).

Giraffe subspecies classifications are still being investigated and changing (Dagg & Foster 1976; Kingdon 1997; East 1999; Grubb 2005; Groves & Grubb 2011), and have been confusing and even contradictory for nearly 250 years (Fennessy 2008). The taxonomic and even geographic limits for the subspecies remain uncertain (Fennessy & Brown 2010) and recent genetic work suggests that several subspecies could be reclassified as species (Brown et al. 2007). It is widely accepted that there are nine subspecies: *G. c. angolensis, G. c. giraffa, G. c. peralta, G. c. reticulata, G. c. rothschildi, G. c. tippelskirchi, G. c. antiquorum, G. c. reticulata and G. c. tippelskirchi* (Brown et al. 2007; Hassanin et al. 2007; Brenneman et al. 2009). Furthermore, there is Tornicroft's giraffe, *Giraffa camelopardalis thornicrofti*, which is a geographically isolated subspecies of giraffe found only in north-east Zambia (Fennessy et el. 2013). This subspecies seems to be the most closely related to the subspecies *G. c. tippelskirchi* (Fennessy et el. 2013).

There are two subspecies of giraffes whos status is "Endangered", *G. C. peralta* and *G. c. rothschildi. G. C. peralta* subspecies is a genetically unique population (Suraud et al. 2012). Their current population trend is increasing under targeted conservation programmes. This subspecies survives only in the wild (Hassanin et al. 2007) in a number fewer than 200 individuals (Fennessy & Brown 2010). Rothschild's current population is still decreasing. The estimates of the wild population are below 2,500 mature individuals. However, the numbers are declining overall and no subpopulation is estimated to contain more than 250 mature individuals. The population is potentially close to meeting the population threshold for "Critically Endangered" under criterion C (Fennessy & Brown 2010). According to the Zoological Information Management System (ZIMS) database, 578 individualRothschild giraffes currently live in zoological gardens.

Groves & Grubb (2011) divided the subspecies into the Northern complex which includes *Giraffa c. camelopardalis*; *Giraffa c. reticulata*; *Giraffa c. antiquorum*; *Giraffa c. peralta* and the Southern complex which include *Giraffa c. tippelskirchi*; *Giraffa c. thornicroft*; *Giraffa c. giraffa* and *Giraffa c. angolensis*. *G. c. rothschildi* and *G. c. camelopardalis* are synonymous in this study, but there is no morphological or genetic evidence to support this, therefore I still tend to classify the Rothschild giraffe as a subspecies, as does the IUCN Red List (Fennessy & Brown 2010).

2.2.2. Social behaviour of giraffes

Giraffe social behaviour has been neglected for many years. Giraffes live in groups whose composition is unstable and can change every day (Estes 1991), which is probably why these animals were described as forming only loose, unstable and frequently changing ties to their conspecifics (Estes 1991; Le Pendu et al. 2000). The only strong bond among giraffes was supported to be between a mother and her dependent calf (Langman 1977) and between young giraffes (Le Pendu et al. 2000). Many recent studies focused on giraffe social behaviour have been conducted that came to completely the opposite conclusions (Tarou et al. 2000; Bashaw et al. 2007; Bercovitch & Berry 2013a). Giraffe herds make a fission-fusion social system that is embedded in a larger community with a changing size and composition of herds (Bercovitch et al. 2006; Bercovitch & Berry 2010; Carter et al. 2013b; Bercovitch & Berry 2013b).

Giraffe females are more social than males. Males live in the herd until about three years of age and then form bachelors' groups (Estes 1991). When they mature, they mostly become loners (Estes et al. 1991). In both cases they often merge with female herds (Estes 1991). The females compose the herds with other females and their calves. Most herds consist of a variety of age groups of both sexes (Bercovitch & Berry 2013b). Female giraffes showed a significant preference for, or avoidance of, other giraffes (Bercovitch & Berry 2013b) and therefore form a stable population of individuals that is divided into geographically distinct subgroups, despite the absence of physical barriers (van der Jeugd & Prins 2000; Carter et al. 2013b). Social ties in giraffe society could be influenced by kinship and social attraction, or may only associate because they have

similar habitat preferences (Carter et al. 2013ab). The bonds among giraffes may persist through time (Bashaw et al. 2007).

A recent publication by Bashaw et al. (2007) demonstrated that captive giraffe females formed a complex social structure with strong relationships. Further, experimental social separation of captive giraffes proved the importance of social relationships to a specific individual (Tarou et al. 2000). Bashaw's other findings (2011) supported the fact that captive giraffes maintain strong relationships and suggested that studies of giraffe relationships were applicable across a range of captive conditions.

Giraffes are horned in both sexes and non-territorial (Estes 1991), with only adult males becoming territorial during the breeding season (Kingdon 2003). The dominance hierarchy has only been described for male giraffes (Coe 1967) and has not been deeply analysed. The theory that the long neck of the giraffe evolved to gain dominance in sexual encounters (Simmons & Scheepers 1996) is recently being abandoned (Mitchell et al. 2009, Wilkinson & Ruxton 2012). No studies dealing with the hierarchy of adult females have been made.

2.2.3. Maternal behaviour of giraffes

The relationships between giraffe mothers and their calves in early ontogeny are unclear. Giraffe calves have been described both as followers (Bercovitch et al. 2004) and as hiders (Langman 1977; Pratt & Anderson 1979). Ralls et al. (1986) claims that the calves exhibited a unique pattern. They were neither hiders nor followers. She ranked those giraffe as belonging to the "intermediate" cluster.

Before delivery, the female separates from the group to a hidden and inaccessible place (Estes 1991; Packer et al. 1992) and gives birth to her calf. After birth, the calf usually rises to its feet in 5 minutes (Kingdon 2003). During the first week, the calf spends half of the day lying down and is carefully guarded by the mother at night. They stay recluse for 1-3 weeks (Smithers 1983). Mother giraffes tend to form herds with other mothers. They seem to act in this way to protect their offspring from predation and they share responsibilities with other mothers (Bercovitch & Berry 2013b) in nurseries (*crèches;* Pratt & Anderson 1979; Horwich et al. 1983), specifically with offspring from about the 16th day of age (Pratt & Anderson 1979). Females spent most of the day looking

for food or water, while leaving the group of young ones together (Pratt & Anderson 1979). One or more mothers are often nearby (Langman 1977; Horwich et al. 1983) but tend to leave the nursery of youngsters by themselves at midday (Kingdon 2003). Mothers come two to four times during the day to nurse the calf (Langman 1977) and return every evening before dusk to nurse the offspring and stay close to them all night (Estes et al. 1991). In captivity the social organization of herds also allows mothers to leave their calves in the safe environment of a *crèche*. They are tended by other giraffes, while the mother searches for food (Greene et al. 2006).

Juveniles begin to ruminate between their 3rd and 4th month; between the 12th and 16th month they are already fully separated (Estes 1991). They suckle up to the age of 13 months but remain associated with the mothers for another 2–5 months (Leuthold & Leuthold 1978). Social bonds between the mothers and calves persist past weaning until another calf is born (Langman 1977; Smithers 1983). Dagg (1976) characterized the bond between mother and her young giraffe as slightly weaker than what is known in other ungulates. The strongest bond between mother and calf exists for a year or one and a half years. Current studies indicate a stronger bond between the mother and calf than the previous ones (Bercovitch & Berry 2013b).

2.2.3.1. Nursing behaviour of giraffes

Nursing frequency has not been described in detail yet. However, the nursing frequency is highest in the first weeks after birth in the wild and also in captivity (Pratt & Anderson 1979; Horwich et al. 1983). The reported nursing duration in the wild is from 4 to 360s (Langman 1977; Pratt & Anderson 1979). Kaleta & Marczewska (2007) observed that nursing duration in the zoo is 120 - 360s. Nakamichi et al. (2015) observed nursing with a duration of approximately 60 s or less in captive giraffes when the young turned one month old. Giraffe calves of all ages in captivity and also in the wild attempted to suckle more often than the female allowed them (Pratt & Anderson 1979; Horwich et al. 1983).

2.2.3.2. Allonursing in giraffes

Allonursing in giraffes has not been studied before. Pratt & Anderson (1979) recorded several attempts to suckle from a non-maternal female in the wild. However, only one attempt was successful when a non-filial calf joined the filial nursing. No other cases of allosuckling in nature have been described since then. Kaleta & Marczewska (2007) observed that in captivity a non-filial calf suckled together with the filial offspring quite frequently. And also Dagg (1970) found that when the filial calf started to suckle, other calves and even adults came to join them.

3. AIMS OF THE THESIS

The main aim of this research was to describe the maternal behaviour of giraffes, with a special focus on nursing and allonursing behaviour in the zoo. To test all the possible hypotheses, I further aimed to observe the hierarchy among giraffes and perform a detailed analysis of giraffe weight and growth.

The next aim was to compare giraffe nursing behaviour in captivity and in the wild in the Bandia reserve in Senegal, with special focus on the modification of social behaviour under conditions of limited space. Further I aimed to test and confirm the presence of social bonds among herd members according to the association index.

4. MATERIAL AND METHODS

Descriptions of the methodologies are included in the particular articles in Results. Here I added useful information which could not be included in the articles due to their limited scope.

4.1. The observed animals

In the Prague herd, there was one male and six nursing female giraffes. One adult female died during the research. The number of young ones was changing during the observation period as new calves were born and a few older calves went to other zoos. One young female came to the herd. The number of calves present in the herd ranged from one to eight. Up to five young ones were one year of age (calves) and up to five were grownup juveniles (sub-adults). The herd composition is shown in Appendix 2, Table 1.

The herd of Olomouc zoo consisted of one adult male, four adult females, five sub-adult females and one sub-adult male. A sub-adult female was moved due to premature rut and one adult female came to the herd after delivery as her young one had died. The composition of the herd is shown in Appendix 2, Table 2. The composition of the herd in Liberec zoo did not change during the research and is shown in Appendix 2, Table 3. Also the composition of the herds in Dvůr Králové zoo was stable for the duration of the research period and is shown in Appendix 2, Table 4 and Table 5.

4.2. Management of stables of involved zoos

The management of the individual zoos was quite similar. The male remained in the herd for most of the observation period. The giraffes in Prague zoo were kept in a heated stable during most of the winter months, and moved to an adjoining yard during periods of maintenance. The herd spent most of their time in an outdoor enclosure on warmer days which was shared with common eland (*Taurotragus oryx spp.*), addax (*Adax nasomaculatus*), beisa oryx (*Oryx beisa*), red lechwe (*Kobus leche cafuensis*) and Grevy's zebra (*Equus grevyi*). The feed ration of giraffes from Prague zoo can be found in Appendix 3, Table 1. Females in advanced stages of pregnancy or after parturition were additionally fed a milk mash.

In Olomouc zoo the stable occupied by animals for most of the winter was also heated. The giraffes went into a small outdoor enclosure with a solid concrete surface for a limited time according to the outdoor temperature. In the summer time, they were in a large grassy enclosure for most of the day. Chapman's zebra (*Equus quagga chapmanni*) can enter the giraffes' grassy enclosure. However, they have their own space inaccessible for giraffes. The feed ration of giraffes from Olomouc zoo is in Appendix 3, Table 2.

The animals in Dvůr Králové zoo had similar housing conditions, but when dwelling in the stable, the male was always separated and the herd split into females with calves and other animals. Their feed ration is given in Appendix 3, Table 3. In Liberec zoo, the giraffes spent most of the day outside in the summer (ca 10 hours) as well. In winter they went outside for at least one hour if the surface was not slippery. Their feed ration is given in Appendix 3, Table 4.

The zoo enclosures differed in size (Prague Zoo—400 m2 indoor, 2.2 ha outdoor, Liberec Zoo 700 m2 indoor, 0.1426 ha outdoor, Dvůr Králové Zoo—270 m2 indoor, 0.22 ha outdoor, Olomouc zoo— 150 m2 indoor, 360 m2 outdoor concrete paddock and 0.45 ha outdoor grassy paddock), but were similar in structure.

5. **RESULTS**

5.1. Stealing milk by young and reciprocal mothers: high incidence of allonursing in giraffes (*Giraffa Camelopardalis*)

Markéta Goneková, Karolína Brandlová, & Jan Pluháček

Animal Behaviour

2016

Citation: Gloneková, M., Brandlová, K., & Pluháček, J. (2016). Stealing milk by young and reciprocal mothers: high incidence of allonursing in giraffes, *Giraffa camelopardalis*. Animal Behaviour, 113, 113-123.

Animal Behaviour 113 (2016) 113-123

Contents lists available at ScienceDirect

Animal Behaviour

journal homepage: www.elsevier.com/locate/anbehav

Stealing milk by young and reciprocal mothers: high incidence of allonursing in giraffes, *Giraffa camelopardalis*



Markéta Gloneková^a, Karolína Brandlová^{a,*}, Jan Pluháček^{b, c}

^a Department of Animal Science and Food Processing in Tropics and Subtropics, Czech University of Life Sciences Prague, Czech Republic

^b Department of Ethology, Institute of Animal Science, Praha-Uhříněves, Czech Republic

^c Ostrava Zoo, Ostrava, Czech Republic

ARTICLE INFO

Article history: Received 17 April 2015 Initial acceptance 27 May 2015 Final acceptance 22 October 2015 Available online MS. number: 15-00316R

Keywords: allonursing allosuckling Giraffa camelopardalis milk theft reciprocity Allonursing, the nursing of nonfilial offspring, has been reported in a number of mammalian species; however, very few studies have investigated more than three hypotheses. The aim of our study was to investigate seven hypotheses explaining allonursing in captive giraffes. During 2007–2011, we observed 24 females and 37 calves in four zoological gardens in the Czech Republic, recording 2514 suckling events. We found that 83% of the females allonursed a nonfilial calf and 86.5% of calves allosuckled from a nonmaternal female; thus giraffes represent one of the highest occurrences of allonursing among nondomesticated mammals. The nonfilial calves more often allosuckled together with the filial ones than alone and tried to adopt positions where they may be harder to recognize, providing evidence for the milk theft hypothesis. In addition, the probability that a calf successfully allosuckled at least once from any female was higher when its mother allonursed successfully at least once than when she rejected calves. However, we found no evidence for the same rate of allonursing between reciprocal dyads of females and calves. Thus, we suggest that allonursing in giraffes is caused by offspring trying to steal milk and that females may tolerate this behaviour if reciprocal, in line with recent findings about giraffe

© 2015 The Association for the Study of Animal Behaviour. Published by Elsevier Ltd.

Lactation is the most costly parental investment for mammalian females, demanding more energy than gravidity (Clutton-Brock, 1991; Gittleman & Thompson, 1988). Therefore, allonursing, the nursing of nonfilial offspring, can be regarded as an extreme case of communal care (Pusey & Packer, 1994). Causes of alloparental care may be based on endocrinological levels of prolactin, future direct fitness, present and future indirect fitness, and social structures providing opportunities for the expression of parent-like behaviour in an alloparental context (Mumme, 1997). Allonursing may increase several risks, such as a lack of milk for the filial offspring and the high probability of pathogen transmission between females and the nonfilial offspring (Roulin, 2002).

Many hypotheses explaining allonursing which are not mutually exclusive have been formulated. These hypotheses explain allonursing either as an adaptive behaviour for females, or as an adaptive behaviour for the young, which may be nonadaptive for females (Emlen, 1982; Jamieson, 1989; Jamieson & Craig, 1987).

* Correspondence: K. Brandlová, Faculty of Tropical AgriSciences, Czech University of Life Sciences Prague, Kamýcká 129, 165 21 Praha 6 Suchdol, Czech Republic. *E-mail address:* brandlova@ftz.cu.cz (K. Brandlová). Allonursing may have been favoured by reciprocal altruism (reciprocity hypothesis; Trivers, 1971), which predicts that females will reciprocate allonursing bouts provided to their respective infants. Reciprocal altruism has been documented in animal societies with elaborate social structures for behaviours where the costs paid by the donor are low in comparison with the benefits gained by the recipient (Davies, Krebs, & West, 2012). This reciprocal allonursing is hypothesized to occur when two females achieve a higher fitness when nursing each other's offspring to a similar extent than when they do not share milk (Pusey & Packer, 1994; Roulin, 2002), which could correspond with biological market theory (Noë & Hammerstein, 1994; Noë, Hooff, & Hammerstein, 2001).

The kin selection hypothesis (Hamilton, 1964) is one of the most frequent explanations of allonursing in societies composed of closely related females. It assumes that allonursing is preferentially directed to close kin and therefore serves to improve the inclusive fitness of the female. According to the parenting hypothesis, allonursing by inexperienced females may improve their ability to raise their own offspring (Packer, Lewis, & Pusey, 1992; Roulin, 2002), as has been documented for other allomaternal behaviours, for example spontaneous lactation (Creel & Rabenold, 1994). In addition, according to the milk evacuation hypothesis (Roulin, 2002),

0003-3472/© 2015 The Association for the Study of Animal Behaviour. Published by Elsevier Ltd.



http://dx.doi.org/10.1016/j.anbehav.2015.11.026

females can nurse nonfilial offspring to evacuate the surplus milk that their own offspring do not consume. 'Therefore, the milk evacuation hypothesis does not apply when a female nurses an alien offspring while her own offspring are still hungry and attempt to suckle foster mothers' (Roulin, 2002, p. 204). In hierarchically ordered societies, adult females could also receive social benefits by allonursing nonfilial calves. According to this hypothesis of social benefits, females preferentially allonurse the offspring of dominant females (Baldovino & Di Bitetti, 2007; Roulin, 2002).

Among nonadaptive hypotheses explaining allonursing from the female point of view, the misdirected care hypothesis is the most cited. According to this hypothesis, a female nurses a nonfilial offspring because she does not recognize that the offspring is not her own; in fact, the female is unable to discriminate her own offspring from a nonfilial one (Boness, 1990; Cassinello, 1999; Nuñez, Adelman, & Rubenstein, 2013). If allosuckling occurs due to misdirected care, the female does not reject the nonfilial young (Zapata, Gaete, Correa, González, & Ebensperger, 2009). Misdirected care is often found in young or primiparous inexperienced females (Maniscalco, Harris, Atkinson, & Parker, 2007) or in situations when the mechanisms for offspring recognition are violated (nest parasitism, high population density, captive conditions; Beecher, 1991). On the other hand, the female may be fooled by the nonfilial offspring's behaviour and nurse it alongside her own offspring without even noticing it.

Although the misdirected maternal care hypothesis is nonadaptive, the misdirected maternal behaviour may be explained by the adaptive milk theft hypothesis, when the offspring tries to steal the milk from a nonmaternal female by suckling in a specific position, for example, far from a female's head or behind the filial offspring (Packer et al., 1992). If the female recognizes that the calf is not her own, then she may refuse to nurse it (Brandlová, Bartoš, & Haberová, 2013; Roulin, 2002; Zapata, González, & Ebensperger, 2009). This behaviour has mainly been documented in high-density populations.

Young may suckle nonmaternal females, i.e. 'allosuckle', for various reasons. They may compensate (compensation hypothesis) for some nutritional deficiency such as low weight at birth or insufficient supply of maternal milk (Víchová & Bartoš, 2005). Another explanation of allosuckling is that offspring receive a more diverse spectrum of immunoglobulins if they suck from more females (Roulin & Heeb, 1999). The calf may also just use opportunity and learn to suck from nonmaternal females to get some extra energy (Murphey, Paranhos da Costa, Lima, & Duarte, 1991).

Most recent studies support the milk theft hypothesis (Maniscalco et al., 2007; Murphey, Paranhos da Costa, Gomes da Silva, & de Souza, 1995; Zapata, González, & Ebensperger, 2009), misdirected care hypothesis (Boness, Craig, Honigman, & Austin, 1998; Maniscalco et al., 2007; McCracken & Gustin, 1991) or kin selection hypothesis (Bartoš, Vaňková, Šiler, & Illmann, 2001b; Ekvall, 1998; Eberle & Kappeler, 2006), whereas the hypotheses of social benefits (Baldovino & Di Bitetti, 2007), milk evacuation (Wilkinson, 1992) and reciprocity (Engelhardt, Weladji, Holand, Røed, & Nieminen, 2015) are among the less well-documented hypotheses explaining allonursing. However, only a few studies have investigated more than three hypotheses (Engelhardt et al., 2014; Maniscalco et al., 2007).

Giraffes form a fission—fusion social system in the wild (Carter, Seddon, Frere, Carter, & Goldizen, 2013) with several subgroups formed within one herd. These subgroups change according to certain social preferences among the adult females. These preferences may depend on kinship (Bercovitch & Berry, 2013; Malyjurková, Hejzlarová, Jůnková Vymyslická, & Brandlová, 2014). A complex social structure has also been documented in captive giraffes (Bashaw, Bloomsmith, Maple, & Bercovitch, 2007). A dominance hierarchy in the wild has been reported only in bulls (Dagg & Foster, 1976); however, a clear linear age-dependent dominance hierarchy exists in captive giraffe herds (Horová, Brandlová, & Gloneková, 2015). Males live mainly solitarily and associate with females in oestrus (Bercovitch, Bashaw & del Castillo, 2006). Females leave the herd before parturition and give birth (Estes, 1991). Mother and calf join other female giraffes with offspring 1–2 weeks after parturition (Pratt & Anderson, 1979). Calves of similar ages form peer groups, nurseries (crèches), which may be guarded by one of the mothers (Horwich, Kitchen, Wangel, & Ruthe, 1983; Pratt & Anderson, 1979). Guarding of the nursery is a form of alloparental care and therefore provides favourable conditions for the extension of such care to allonursing (Olléová, Pluháček, & King, 2012).

Allonursing has been reported in many mammalian species including even-toed ungulate species in both the wild and captivity (Packer et al., 1992). Studies of captive animals have proven to be insightful for understanding the evolutionary origins of allonursing (Olléová et al., 2012). The few studies on allonursing in giraffes suggest it seldom occurs; however, these studies did not test the hypotheses statistically (Dagg, 1970; Pratt & Anderson, 1979).

In this study, we report for the first time in detail the occurrence of allonursing in giraffes, which is among the highest incidence of allonursing in mammals. We also tested the kin selection, reciprocity, misdirected parental care and milk theft, social benefits, parenting and milk evacuation hypotheses (Table 1).

METHODS

Ethical Note

The observation of giraffes in zoos was carried out from the visitors' area. The observer did not disturb the animals, did not influence their behaviour and did not interfere with the daily management in the stables. Observations were approved by head keepers responsible for the animals in each zoo. No other specific permissions were required.

Study Animals

In total, we observed 24 nursing females and 37 suckling calves of giraffes in four zoological gardens in the Czech Republic: Praha Zoo (six females and 17 calves in 2007–2011), Dvůr Králové Zoo (12 females and 14 calves in 2008, 2009, 2011), Olomouc Zoo (four females and four calves in 2011) and Liberec Zoo (two females and two calves in 2008). We observed the giraffes when two or more calves were present in the herd only; hence, the number of calves simultaneously present in the herd ranged from two to eight.

Twenty-five females gave birth before or during observation at least once. The females gave birth on average once per 20 months. One female gave birth but the calf died. Six females were primiparous (three in 2007 and three in 2011). The calves in all herds were born throughout the year. All calves in each herd in each season were sired by the same bull, making them half-siblings to one another (except in the case of Praha Zoo in 2007 and in 2008, where two breeding herds with calves from two different sires were mixed together).

All giraffes were kept in a stable during most of the winter months, while they spent most of the warm days in the outdoor enclosures. They were fed ad libitum with hay and branches, with limited supplements of granulated food, fruit and vegetables. Females at advanced stages of pregnancy, during and shortly after parturition were separated and fed with milk supplements. Giraffes

Table 1	
Hypotheses and predictions of allonursing in giraffes	

Hypothesis	Prediction	Statistical model
Kin selection hypothesis	The probability of an allosuckling bout being successful will increase with the coefficient of kinship	Va
Reciprocity hypothesis	Acceptance rate in dyad A will be quantitatively associated with acceptance rate in dyad B	Vb
	Acceptance rate in dyad A will be qualitatively associated with acceptance rate in dyad B	VI
Hypothesis of misdirected	There will be no difference in initiating of filial and nonfilial nursing	I
parental care	The acceptance rate of filial and nonfilial calves will not differ	II
	There will be no difference in the probability of an allosuckling bout being successful when the suckling solicitation involves only one calf (filial or nonfilial)	II
Milk theft hypothesis	Nonfilial calves will try to adopt positions behind the female more often than filial calves	IV
	The filial calf will start multiple nursing more often than a nonfilial calf	III
	The acceptance rate will be higher for filial than for nonfilial calves	II
Hypothesis of social benefits	Females with lower social positions will reject allosuckling solicitation less often than females with higher social positions	II
Parenting hypothesis	The probability of an allosuckling bout being successful will be higher in primiparous than multiparous females	II
Milk evacuation hypothesis	Calves of females that allonursed only a nonfilial calf (without a filial calf present) will not allosuckle from nonmaternal females	

were identified individually by their coat pattern, body size, shape of the horns, shape of the hooves and sex (Estes, 1991).

(excluding *i*) by which those represented in *L* were defeated (Horová et al., 2015).

Data Collection

The data were collected by ad libitum sampling of all suckling events (Altmann, 1974). The observations were conducted every 7–14 days, starting as soon as possible after the birth of the second calf in the herd in the calving season, and finished when the calves were separated from their mothers or when they were weaned (approximately at 12 months of age). Each observation session lasted for 6 h.

During the observation sessions, we recorded all suckling events, including suckling bouts and suckling attempts. A suckling attempt was when the calf took the teat into the mouth for less than 5 s (Drábková et al., 2008), or when the calf just approached the udder of the female closer than the length of the head of the calf (Špinka & Illmann, 1992). The term solicitation was used for suckling attempts and suckling bouts together.

We defined a successful suckling bout as when the calf held the teat in the mouth for 5 s or longer, irrespective of the number of calves simultaneously participating in one nursing. We considered the suckling bout finished when the calf stopped suckling for more than 10 s (Drábková et al., 2008).

For each suckling bout and suckling attempt, we recorded the identity of the nursing female, the identity of the suckling calf, its position (antiparallel, parallel, perpendicular), who initiated (calf/female: the female leads the calf away, sniffs or licks the calf, moves her head towards the udder), who terminated (female/calf/other), number of sucking calves within the suckling bout, order of suckling calves within the suckling bout (which calf came to suckle first, second, etc.), relatedness (filial/nonfilial), sniffing of the calf by the female (yes/no), active rejection of nursing by the female (yes/no) and duration of nursing (s). The parallel and perpendicular positions are thought to prevent lactating females from identifying calves (Bartoš, Vaňková, Hyánek & Šiler, 2001a; Brandlová et al., 2013; Zapata, González, & Ebensperger, 2009).

We determined social rank in the group according to the Clutton-Brock index (CBI) (Clutton-Brock, Albon, & Guinness, 1984). The CBI was calculated using the formula described by Gammell, De Vries, Jennings, Carlin, and Hayden (2003): CBI = $(B + \sum b + 1)$ /($L + \sum l + 1$), where *B* represents the number of individuals that *i* defeated in one or more interactions, $\sum b$ represents the total number of individuals (excluding *i*) that those represented in *B* defeated, *L* represents the number of individuals by which *i* was defeated and $\sum l$ represents the total number of individuals

Statistics

Data were analysed using the SAS system, version 9.4 (SAS Institute Inc., Cary, NC, U.S.A.). We used an analysis of categorical repeated measurements based on the generalized estimating equation approach (Liang & Zeger, 1986), using logistical regression (GENMOD procedure). To verify the hypotheses of misdirected parental care and milk theft, social benefits, parenting and milk evacuation, we performed four analyses in which we tested the probability that (1) the suckling bout was initiated by the female, (2)the suckling bout was successful (i.e. not rejected by the female), (3) the calf started the bout and (4) the suckling occurred in the perpendicular or parallel position. The independent variables were relatedness (filial, nonfilial calf), herd identity, age of the calf (in months), success of the bout (successful bout, unsuccessful attempt), parity of the nursing female (1-11), the age of the nursing female (5–23 years), hierarchy rank difference between the nursing female and the calf's own mother (lower, higher), the order of suckling calves within the suckling bout (1-6), the position of the suckling calf (antiparallel/perpendicular and parallel) and their first-order interaction terms. The overview of the variables and their inclusion in each statistical model are shown in Appendix Table A1.

To verify the kin selection and the reciprocity hypotheses, we analysed the acceptance rate in female-calf dyads (models V and IV). Dyads involving filial offspring were excluded from these analyses. For each possible dyad (dyad A), we counted this acceptance rate as the number of successful suckling bouts divided by the sum of these bouts and unsuccessful attempts rejected. We introduced a new variable 'kinship', which included Wright's coefficient of relatedness (*r*; Wright, 1922) calculated for each calf-female dyad based on studbook data. Using a general linear model (GLMM, PROC MIXED, SAS), we tested whether the acceptance rate in the dyad was affected by kinship, female parity, herd identity and/or season (model Va). To test reciprocity, we added the acceptance rate of the reciprocal dyad (dyad B; e.g. when dyad A = calf A and female B, the reciprocal dyad B = calf B and female A) to the independent variables and limited the data set to include each dyad pair only once (model Vb).

In addition, we examined whether allonursing occurred at least once between reciprocal dyads (A and B; model VI). Again, we applied logistic regression (GENMOD procedure) using allonursing within dyad A (yes, no) as the dependent variable and allonursing within dyad B (yes, no), kinship of dyad A, female's parity, herd identity and/or the season as independent ones. To quantify how evenly successful allonursing was spread by each individual to every other potential individual, we used the standardized Shannon–Wiener diversity index (*H*') (Newton-Fisher & Lee, 2011; Silk, Seyfarth, & Cheney, 1999): $H' = -(p_i \times \ln p_i + p_{i+1} \times \ln p_{i+1} + p_{i+2} \times \ln p_{i+2} + \dots + p_n \times \ln p_n) / (\ln n - 1)$, where p_i is the relative proportion of allonursing directed towards the *i*th individual's calf, and *n* is the number of calves in the group. This index varies from 0 (allonursing focused on a single partner's calf) to 1 (allonursing spread evenly across all potential partners' calves). To verify whether there is any correlation between the Shannon–Wiener diversity index and parity, age of the female or number of females in the herd we used Spearman correlation.

Repeated measures on the same female (models I–III, V, VI) or calf (model IV) were handled with the individual (allo)nursing female entering the model as a subject in the repeated statement. We started with the full model including all of the fixed effects and sequentially dropped those effects that were not significant.

RESULTS

In total, we recorded 2514 interactions including 1644 (65.4%) unsuccessful suckling attempts and 870 (34.6%) suckling bouts, of which 381 (43.8%) included a nonfilial calf (allosuckling bouts). In total, 20 of 24 individual females were observed (representing 83%) allonursing one or more nonfilial calves. Similarly, 32 (86.5%) of 37 calves succeeded in allosuckling from one or more nonmaternal females (Table 2). In 385 cases the suckling bout involved one calf only, of which 290 cases (75.3%) were filial. Multiple nursing occurred 189 times, including the nursing of two calves in 106 cases, the nursing of three calves in 65 cases, the nursing of four calves in 13 cases, the nursing of five calves in four cases and one case of nursing six calves simultaneously. Only in five cases did multiple nursing occur without the filial calf. Of the calves of females that allonursed just a nonfilial calf (without the filial calf present) at least once, 87.5% allosuckled a nonmaternal female (Appendix Table A2).

There were 131 possible dyads of female and nonfilial calf; in 74 of them allonursing occurred at least once, in 32 the calf attempted to allosuckle without success, and in 25 no solicitation was recorded. There were 56 possible reciprocal dyads. The Shannon–Wiener diversity index (H') ranged between 0 and 0.94768 (mean = 0.43 ± 0.31). The Shannon–Wiener diversity index did not correlate with parity, age of the female or the number of females in the herd. Shannon–Wiener indexes for each female are given in Appendix Table A3.

Initiation of Nursing by Females: Model I

The females initiated 105 of 2514 suckling bouts and attempts. They initiated more suckling bouts (10.8%, N = 870) than suckling attempts (0.7%, N = 1644; $\chi_1^2 = 9.38$, P < 0.005; estimate [suckling bouts]: -1.5339; SE: 0.3871; 95% confidence limits: -2.2926, -0.7752) and more suckling events of filial (6.0%, N = 999) than nonfilial offspring (1.4%, N = 1515; $\chi_1^2 = 6.63$, P = 0.01; estimate [nonfilial]: 2.9735; SE: 0.3313; 95% confidence limits: 2.3242, 3.6228). The initiation by females tended to decrease with the increasing age of calves ($\chi_1^2 = 3.55$, P = 0.06; estimate: -0.0771; SE: 0.0395; 95% confidence limits: -0.1546, 0.0004).

Probability of Successful Nursing Bouts: Model II

The probability that the suckling bout was successful (i.e. not rejected by the female) was affected by relatedness ($\chi_1^2 = 7.53$, *P* < 0.01; estimate [nonfilial]: -0.4575; SE: 0.1762; 95% confidence limits: -0.8028, -0.1120), the order of suckling calves ($\chi_1^2 = 6.04$, *P* < 0.05; estimate: 1.7990; SE: 0.1908; 95% confidence limits: 1.4250, 2.1730), by female parity ($\chi_1^2 = 6.42$, *P* < 0.05; estimate: 0.1041; SE: 0.0271; 95% confidence limits: 0.0510, 0.1572), and by position ($\chi_1^2 = 5.02$, *P* < 0.05; estimate [antiparallel]: -0.4575; SE: 0.1762; 95% confidence limits: -0.8028, -0.1120). The only nonsignificant variable left in the final model was the herd identity $(\chi_{10}^2 = 16.40, P = 0.09)$. It was not affected by kinship or social rank. In contrast to our predictions, nonfilial calves were more successful (38.1%, *N* = 999) than filial ones (32.3%, *N* = 1515). The probability of successful suckling was higher from antiparallel (37.5%, N = 1598) then from parallel or perpendicular (29.6%, N = 916) positions, and it increased with increasing order of suckling calves (Fig. 1) and with increasing female parity (Fig. 2).

When only suckling solicitations involving one calf were considered, the probability of successful suckling was affected by relatedness only ($\chi_1^2 = 5.33$, P < 0.05; estimate [nonfilial]: -0.5108; SE: 0.3105; 95% confidence limits: -1.1192, 0.0977). Nevertheless, in this case the filial calves were more successful (13.9%, N = 1238) than nonfilial ones (4.5%, N = 611).

When only suckling solicitations involving nonfilial calves were considered, the probability of successful suckling was affected by the order of suckling calves ($\chi_1^2 = 6.55$, P < 0.05; estimate: 1.8079; SE: 0.2024; 95% confidence limits: 1.4111, 2.2046), and by female parity ($\chi_1^2 = 4.16$, P < 0.05; estimate: 0.1082; SE: 0.0281; 95% confidence limits: 0.0532, 0.1632).

Table 2
Overview of allonursing in giraffes in individual herds in individual zoos

Herd	Year	Number of nursing bouts	Filial nursing bouts	Nonfilial nursing bouts	Number of allonursing females	Number of allosuckling calves
Dvur	2009	16	11	5	3/3	3/4
Liberec	2008	11	6	5	2/3	1/2
Olomouc	2011	47	36	11	2/4	2/4
Praha	2009	101	51	50	5/5	5/5
Praha	2010	110	53	57	5/5	6/6
Praha	2011	201	113	88	5/5	3/4
Praha Herd 1	2007	34	14	20	3/3	3/3
Praha Herd 1	2008	53	23	30	3/3	2/3
Praha Herd 1	2009	20	17	3	2/2	2/2
Praha Herd 2	2007	27	16	11	3/3	2/4
Praha Herd 2	2008	67	41	26	3/3	5/5
Praha Herd 2	2009	29	16	13	3/4	4/4
Dvur Herd 1	2011	90	50	40	4/6	5/5
Dvur Herd 2	2011	64	42	22	4/5	4/5

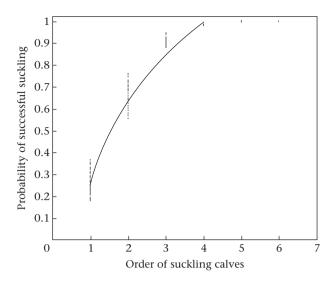


Figure 1. The probability of successful suckling in relation to the order of suckling calves within the suckling bout (which calf came to suckle first, second, etc.; 1–6).

Which Calf Started Suckling? Model III

In this analysis, we considered only successful suckling bouts. We found that filial calves were the first to suckle within the same bout more often (93.3%, N = 489) than nonfilial ones (32.6%, N = 381; $\chi_1^2 = 8.29$, P < 0.005; estimate [nonfilial]: -3.1889; SE: 0.2894; 95% confidence limits: -3.7560, -2.6218). The calves that were the first to start a suckling bout (order of suckling calves = 1) tended to be younger ($\chi_1^2 = 3.30$, P = 0.069; estimate: -3.1889; SE: 0.2894; 95% confidence limits: -3.7560, -2.6218) than calves that joined the bout (order of suckling calves = 2 and more).

Suckling Position: Model IV

The probability that a calf adopted the parallel and perpendicular positions, which are more difficult for the lactating female to see, was related to the bout's success ($\chi_1^2 = 6.26$, P < 0.05; estimate [successful bouts]: -0.5839; SE: 0.1463; 95% confidence limits: -0.8706, -0.2973) and by the interaction between relatedness and success ($\chi_1^2 = 5.50$, P < 0.05; estimate: 0.5929; SE: 0.1977; 95% confidence limits: 0.2053, 0.9804; the relatedness itself had a marginal effect: $\chi_1^2 = 3.76$, P = 0.053). It was higher in unsuccessful attempts (39.2%, N = 1644) than in successful bouts (31.2%, N = 870). In filial calves this probability was higher in unsuccessful

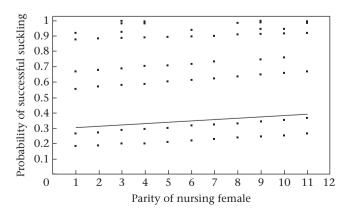


Figure 2. The probability of successful suckling in relation to the parity of the nursing female, i.e. the lifetime number of the female's offspring including current offspring.

attempts (38.1%, N = 1026) than in successful bouts (25.6%, N = 489; z = -3.99, P < 0.0001; estimate: -0.5839; SE: 0.1463), and for successful bouts this probability was higher for nonfilial (38.3%, N = 381) than for filial calves (25.6%, N = 489; z = 3.00, P < 0.01; estimate: 0.5929; SE: 0.1977).

Acceptance Rate in Female-calf Dyads: Model V

We found that the acceptance rate within female-calf dyads was affected only by female parity ($F_{1,101} = 5.71$, P < 0.05; solution for fixed effect: estimate: 0.03225; SE: 0.01350, $_{108} = 2.39$). The acceptance rate within the dyad increased with increasing parity of the female (Fig. 3). No other factor, including kinship within the dyad, affected this rate. When we compared the acceptance rate between all possible reciprocal dyads (N = 56 pairs), we did not find any significant results.

Probability of At least One Allosuckling within Female-calf Dyad: Model VI

Nevertheless, comparing the occurrence of allosuckling within all possible reciprocal dyads, we found that in 22 dyads allosuckling occurred at least once in both dyads, in 18 dyads the allosuckling occurred in one dyad only and in 16 dyads no allosuckling was recorded within either dyad (Appendix Table A4). Thus, the probability that the calf within dyad A successfully allosuckled at least once was higher when the calf within dyad B successfully allosuckled at least once also (66.7%, N = 33) than when it did not allosuckle (40.0%, N = 30; $\chi_1^2 = 4.92$, P < 0.05; estimate [unsuccessful allosuckling in dyad B]: -1.3475; SE: 0.5436; 95% confidence limits: -2.4131, -0.2820). The herd identity was also significant ($\chi_2^2 = 6.61$, P < 0.05; estimate [Dvůr Králové]: -2.228; SE: 0.7023; 95% confidence limits: -3.5993, -0.8463; estimate [Olomouc]: -1.5680; SE: 1.9086; 95% confidence limits: -3.7212, -0.5853).

DISCUSSION

Although allonursing in giraffes has been recorded before (Dagg, 1970; Pratt & Anderson, 1979), our study is the first to examine it in detail. We found that more than 80% of observed females allonursed, more than 86% of calves allosuckled successfully and 43% of all nursing bouts involved nonfilial calves. Thus, our findings represent the highest rates of allonursing that have ever been recorded among mammals, except for a study on domestic buffaloes, *Bubalus bubalis* (Murphey et al., 1995; for other studies on ungulates see Table 3). Since domestic buffaloes have been selected for milk production, the allonursing rate in captive giraffes is the highest among

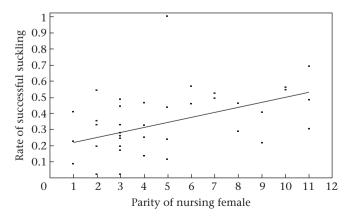


Figure 3. The acceptance rate within the dyad in relation to the parity of the female, i.e. the lifetime number of the female's offspring including current offspring.

nondomesticated mammals overall. Although allonursing in giraffes has not been frequently documented in the wild, its incidental occurrence and apparent attempts have been observed by field researchers from different localities (Kenya, Z. Muller, personal communication; Namibia, J. Fennessy, personal communication; Zambia, F. Bercovitch, personal communication) and in the introduced population of giraffes in Senegal (M. Gloneková, personal observation), suggesting that such behaviour appears across a wide range of environmental conditions. Therefore, giraffes may be a very suitable species for testing various hypotheses on allonursing.

Most of our findings supported the milk theft hypothesis as the most likely explanation of allonursing in giraffes. The nonfilial calves allosuckled more often with the filial calves than alone. This coincides with previous reports on allonursing in giraffes (Dagg, 1970; Pratt & Anderson, 1979) which concluded that 'when one calf was suckled usually the others were attracted and tried to nurse from the suckling mother' (Pratt & Anderson, 1979, p. 240), thus that the best way for a calf to allosuckle was to join a suckling pair. The suckling of nonfilial calves mostly together with the filial calf rather than alone has also been observed in other studies favouring the milk theft hypothesis (camels, *Camelus bactrianus*, Brandlová et al., 2013; captive guanacos, Zapata, González, & Ebensperger, 2009).

According to our results, calves approaching a female from parallel and perpendicular positions were less likely to be successful than those approaching from an antiparallel position. In addition, if the nonfilial calves succeeded, they were more likely to be further from the female's head in parallel and perpendicular positions rather than in the antiparallel position adopted mostly by filial calves. These findings suggest that nonfilial calves were most successful when adopting the positions further from the female's head, where they may be harder to recognize and refuse, as reported in other studies supporting the milk theft hypothesis (Brandlová et al., 2013; Zapata, González, & Ebensperger, 2009).

Giraffe calves apparently try to take advantage of any opportunity to suckle milk from any female. Nevertheless, the milk theft hypothesis itself cannot explain the rather high tolerance of giraffe females to allonursing. Of all the tested hypotheses (which need not be mutually exclusive; Roulin, 2002) our results seem to slightly favour the reciprocity hypothesis. The probability that the calf within dyad A successfully allosuckled at least once was higher when the calf within dyad B successfully allosuckled at least once as well. However, there was no evidence that if the female allonursed more, her calf received more. We ascribe this result to the fact that a giraffe female cannot determine how much milk her calf has received from another female, but she is able to identify from which female her calf received the milk. Therefore, our findings are not in line with biological market theory (Noë & Hammerstein, 1994). This may be for several reasons: the costs of allonursing in captivity may be lower, giraffe females may not be selected to count how often their calves are rejected by other females or the qualitative value of the milk transferred from nonmaternal females may be of higher benefit than the quantity.

According to the hypothesis of misdirected parental care, the female should not distinguish between filial and nonfilial calves (Boness, 1990; Cassinello, 1999; Nuñez et al. 2013). We found that the females initiated more nursing events of filial than nonfilial offspring and therefore could probably distinguish between them. However, to our surprise nonfilial calves were more successful when solicited than filial calves suggesting support of the hypothesis of misdirected parental care. On the other hand, when only bouts involving one calf were considered, the filial calves were more successful than nonfilial ones and filial calves started suckling bouts more often than nonfilial ones. The acceptance of the non-filial calf that started the successful suckling bout could be

explained by the reciprocity hypothesis. Some females gave preference to certain nonfilial calves and initiated nursing of them. Sometimes the female initiated nursing of the filial calf while the calf was lying down, and the filial calf could therefore be slower than a nonfilial one standing nearby. Thus, it is likely that females identified calves that arrived first to suckle and in these cases they accepted the filial calf more often than a nonfilial one. Nonfilial calves were therefore more successful when joining an existing bout than when starting it. Since filial calves rarely joined suckling bouts (N = 33 cases, 7% of successful suckling performed by filial calves), the higher rejection rate of filial than nonfilial calves could be explained by a higher rejection rate of the calf starting the bout. These findings show that the female distinguished between filial and nonfilial calves and that the different strategies of these calves were clearly in favour of the milk theft hypothesis but not in line with the hypothesis of misdirected parental care.

A wider problem in the milk theft literature (for a review see MacLeod & Lukas, 2014) is whether it is actual 'theft' without the nursing female realizing it is not her offspring, or whether females tolerate other offspring, perhaps because the costs are low, as we suggest later. Our study provides a nice example to illustrate that in this case the tolerance is key not lack of recognition as it may be in other studies (Maniscalco et al., 2007; Murphey et al., 1995). To investigate whether giraffes allonurse one individual more than another or allonurse all individuals equally, we used the Shannon-Wiener diversity index. We found that allonursing in giraffes showed extremely large interindividual variability when compared with other frequently allonursing ungulates (Engelhardt et al., 2015). The average values were low. Thus, the giraffes did not focus on a single partner's calf but also did not spread their allonursing evenly across all potential partners' calves. However, this does not exclude reciprocity, as the number of 'partner' dyads may vary greatly between individuals. This uneven distribution of dyadic preferences is in agreement with recent findings on giraffe kinship, where the social preferences are also not distributed evenly among herd members (Bashaw et al., 2007; Bercovitch & Berry, 2013; Malyjurková et al., 2014). On the other hand, we cannot exclude the possibility that the slight support for reciprocity found in our study could be an artefact of the high overall incidence of allonursing among the observed giraffes.

Most previous studies examining allonursing found no evidence for the reciprocity hypothesis (Bartoš, Vaňková, Hyánek, & Šiler, 2001a; Murphey et al., 1995; Pusey & Packer, 1994). However, two recent studies supported reciprocity as an explanation of allonursing (Engelhardt et al., 2015; Jones & Treanor, 2008). Nevertheless, in the case of allonursing in bison (Jones & Treanor, 2008), where two females gave birth within 1 h of each other at the same location and shared the care of each other's calf, adoption (Pluháček, Bartošová, & Bartoš, 2011; Riedman, 1982) seems to be the explanation. The second study (Engelhardt et al., 2015) shows patterns of reciprocal allonursing at both the group level and across bouts and within dyads in captive reindeer, *Rangifer tarandus*. In line with our results, in the case of reindeer, no evidence of quantitative reciprocity in terms of allonursing duration between dyads was found (Engelhardt et al., 2015).

Since the probability of successful suckling did not increase with the coefficient of kinship, our results do not support the kin selection hypothesis. The kin selection hypothesis has been suggested as an explanation of allonursing in many studies (Bartoš, Vaňková, et al., 2001a; Eberle & Kappeler, 2006; Ekvall, 1998) but most of these studies involved communally breeding mammals such as dwarf mongooses, *Helogale parvula* (Creel & Rabenold, 1994) or mice, *Mus domesticus* (König, 1994), or mammals forming matrilineal groups (Eberle & Kappeler, 2006) unlike the giraffe. The

Table 3			
Overview	of allonursing	in	ungulates

.....

Species	Allonursing as a percentage of all observed nursing (N=number of allosuckling bouts)	Number of allosuckling calves/total number of calves	Number of allonursing females/total number of females	Source
Bison, Bison bison	NA	2/2	2/2	Jones and Treanor (2008)
Cattle, Bos primigenius	19	15/18	NA/21	Víchová and Bartoš (2005)
Water buffalo, Bubalus bubalis	NA	NA	13/14	Murphey et al. (1991)
Water buffalo, Bubalus bubalis	50 (<i>N</i> =351)	30/31	13/30?	Murphey et al. (1995)
Camel, Camelus bactrianus	8.6 (N=32)	5/10	6/9	Brandlová et al. (2013)
Red deer, Cervus elaphus	36 (<i>N</i> =325)	25/39	NA	Bartoš, Vaňková, et al., 2001a
Red deer, Cervus elaphus	8 (N=128)	26/38	22/26	Drábková et al. (2008)
Fallow deer, Dama dama	43 (<i>N</i> =125)	16/NA	13/16	Ekvall (1998)
Plains zebra, Equus quagga	27 (<i>N</i> =113)	1/5	1/4	Pluháček et al. (2011)
Feral horse, Equus caballus	NA	1/1	1/1	Nuñez et al. (2013)
Feral horse, Equus caballus	NA	1/113	1/NA	Cameron, Linklater, Stafford, and Minot (1999)
Grevy's zebra, Equus grevyi	0.8 (N=13)	5/8	7/8	Olléová et al. (2012)
Guanaco, Lama guanicoe	5.3 (<i>N</i> =NA)	NA	6/15; 9/14	Zapata, González, & Ebensperger, 2009
Guanaco, Lama guanicoe	5.7 (<i>N</i> =84)	9/15; 10/14	6/15; 9/14	Zapata, Correa, Soto-Gamboa, Latorre, González, and Ebensperger (2010)
Warthog, Phacochoerus africanus	NA	NA	NA	Plesner Jensen, Siefert, Okori, and Clutton-Brock (1999)
Reindeer, Rangifer tarandus	NA	22/25	25/25	Engelhardt et al. (2015)
Reindeer, Rangifer tarandus	21 (<i>N</i> =1389)	23/25	25/25	Engelhardt et al. (2014)
Domestic pig, Sus scrofa domesticus	17.4 (N=74)	18/191	NÁ	Illmann, Pokorná, and Špinka (2007)
Giraffe, Giraffa camelopardalis	43.8 (N=381)	38/42	20/24	
Common hippopotamus, Hippopotamus amphibius	15.5% (<i>N</i> =71)	1/1	1/1	Pluháček and Bartošová, 2011

NA = data were not available.

evolution of cooperative breeding is often associated with kin selection (Clutton-Brock, 2002).

We found that the probability of a suckling bout being successful increased with an increasing number of suckling calves. This means that the female decides whether to allow or prevent suckling mostly when the first calf arrives and when she accepts a calf she does not differentiate that from other calves (allo)suckling from her. Our finding corresponds with the situation described in camels (Brandlová et al., 2013) in which allosuckling was more likely with an increasing number of suckling calves. This result suggests that an increasing number of calves does not bring extra costs for the female, as the amount of milk produced for one nursing bout is limited by the capacity of the udder. On the other hand, our finding differs from that reported recently for reindeer in which females often accepted the calf that arrived second but not those that tried to join later (Engelhardt et al., 2014).

Since the probability that the suckling bout was successful (i.e. not rejected by the female) was not affected by the social rank of the female, our results do not correspond with the hypothesis of social benefits which assumes that adult females can obtain social benefits by allonursing a dominant female's young (Baldovino & Di Bitetti, 2007; Riedman, 1982).

If a female allonursed because she had to evacuate surplus milk, her calf should be satiated and should not need to satisfy its energetic needs by allosuckling (Víchová & Bartoš, 2005). The fact that the majority of calves whose mother allonursed nonfilial calves (14 of 16 cases; Appendix Table A3) did allosuckle suggests that their needs were not fulfilled and therefore our results are inconsistent with the milk evacuation hypothesis. On the other hand, we recorded 95 cases of nursing only nonfilial offspring, representing more than 10% of all successful suckling bouts, and the milk evacuation hypothesis is a possible explanation for this. Thus, although this hypothesis seems to be an unlikely explanation of allosuckling in giraffes, we cannot reject it.

Similarly, the parenting hypothesis was not supported by our results. Indeed, we found the opposite: multiparous females allonursed more often than primiparous ones, as in wild fallow deer, *Dama dama* (Ekvall, 1998). This result may be explained by residual fitness theory (Lessells, 1998). According to this theory, more experienced mothers could provide more milk than less experienced ones. Therefore, when plenty of resources are available (as in captive conditions), the more experienced females could be more tolerant towards nonfilial offspring than less experienced ones (Clutton-Brock et al., 1984).

In conclusion, we report one of the largest occurrences of allonursing in mammals. Based on our results, allonursing in giraffes may be explained mostly by the milk theft hypothesis. In addition, we also found evidence supporting the reciprocity hypothesis to some extent and we did not disprove the milk evacuation hypothesis. This might be important as reciprocity is not favoured by most studies on allonursing.

Acknowledgments

We thank the management and staff of the cooperating zoos, namely Jaroslav Šimek, Barbora Dobiášová, Jan Marek, Katka Pechrová, Jindra Kotrbáčková from Praha Zoo, Libuše Veselá from Olomouc Zoo, Luděk Čulík from Dvůr Králové Zoo, and Luboš Melichar from Liberec Zoo. For help with data collection, we thank Barbora Olejníková, Edita Horová, Lucie Valdhansová and Kamila Švarcová. Huge thanks go also to Pavla Hejcmanová and Eva Baranyiová for their helpful comments. We are grateful to Alexandre Roulin and two anonymous referees for their helpful comments. This work was supported by the Grant Agency of the Czech Univesity of Life Sciences Prague CIGA 20135010 and IGA 20155014.

References

- Altmann, J. (1974). Observational study of behavior: sampling methods. *Behaviour*, 49(3), 227–266.
- Baldovino, M. C., & Di Bitetti, M. S. (2007). Allonursing in tufted capuchin monkeys (Cebus nigritus): milk or pacifier? Folia Primatologica; International Journal of Primatology, 79(2), 79–92.
- Bartoš, L., Vaňková, D., Hyánek, J., & Šiler, J. (2001a). Impact of allosucking on growth of farmed red deer calves (*Cervus elaphus*). *Animal Science*, 72, 493–500.

Bartoš, L., Vaňková, D., Šiler, J., & Illmann, G. (2001b). Adoption, allonursing and allosucking in farmed red deer (*Cervus elaphus*). Animal Science, 72, 483–492.

Bashaw, M. J., Bloomsmith, M. A., Maple, T. L., & Bercovitch, F. B. (2007). The structure of social relationships among captive female giraffe (*Giraffa camelopardalis*). Journal of Comparative Psychology, 121(1), 46–53.

- Beecher, M. D. (1991). Successes and failures of parent-offspring recognition in animals. In P. G. Hepper (Ed.), *Kin recognition* (pp. 94–124). Cambridge, U.K.: Cambridge University Press.
- Bercovitch, F. B., Bashaw, M. J., & del Castillo, S. M. (2006). Sociosexual behavior, male mating tactics, and the reproductive cycle of giraffe *Giraffa camelopardalis*. *Hormones and Behavior*, 50(2), 314–321.
- Bercovitch, F. B., & Berry, P. S. M. (2013). Herd composition, kinship and fission-fusion social dynamics among wild giraffe. *African Journal of Ecology*, 51(2), 206–216.
- Boness, D. J. (1990). Fostering behavior in Hawaiian monk seals: is there a reproductive cost? *Behavioral Ecology and Sociobiology*, 27(2), 113–122.
- Boness, D. J., Craig, M. P., Honigman, L., & Austin, S. (1998). Fostering behavior and the effect of female density in Hawaiian monk seals, *Monachus schauinslandi*. *Journal of Mammalogy*, 79, 1060–1069.
- Brandlová, K., Bartoš, L., & Haberová, T. (2013). Camel calves as opportunistic milk thefts? The first description of allosuckling in domestic bactrian camel (*Camelus* bactrianus). PLoS One, 8(1), e53052. http://dx.doi.org/10.1371/journal.pone .0053052.
- Cameron, E. Z., Linklater, W. L., Stafford, K. J., & Minot, E. O. (1999). A case of cooperative nursing and offspring care by mother and daughter feral horses. *Journal of Zoology*, 249, 469–493.
- Carter, K. D., Seddon, J. M., Frere, C. H., Carter, J. K., & Goldizen, A. W. (2013). Fission-fusion dynamics in wild giraffes may be driven by kinship, spatial overlap and individual social preferences. *Animal Behaviour*, 85(2), 385–394.
- Cassinello, J. (1999). Allosuckling behaviour in Ammotragus. Zeitschrift für Säugetierkunde, 64(6), 363–370.
- Clutton-Brock, T. H. (1991). The evolution of parental care. Princeton University Press. Clutton-Brock, T. (2002). Breeding together: kin selection and mutualism in cooperative vertebrates. Science, 296(5565), 69–72.
- Clutton-Brock, T. H., Albon, S. D., & Guinness, F. E. (1984). Maternal dominance, breeding success and birth sex ratios in red deer. *Nature*, 308(5957), 358–360.
- Creel, S. R., & Rabenold, K. N. (1994). Inclusive fitness and reproductive strategies in dwarf mongooses. *Behavioral Ecology*, 5(3), 339–348.
- Dagg, A. I. (1970). Tactile encounters in a herd of captive giraffes. Journal of Mammalogy, 51(2), 279–287.
- Dagg, A. I., & Foster, J. B. (1976). The giraffe: its biology, behaviour, and ecology. New York, NY: Van Nostrand Reinhold.
- Davies, N. B., Krebs, J. R., & West, S. A. (2012). An introduction to behavioural ecology. Chichester, U.K.: J. Wiley.
- Drábková, J., Bartošová, J., Bartoš, L., Kotrba, R., Pluháček, J., & Švecová, L. (2008). Sucking and allosucking duration in farmed red deer (*Cervus elaphus*). Applied Animal Behaviour Science, 113, 215–223.
- Eberle, M., & Kappeler, P. M. (2006). Family insurance: kin selection and cooperative breeding in a solitary primate (*Microcebus murinus*). Behavioral Ecology and Sociobiology, 60, 582–588.
- Ekvall, K. (1998). Effects of social organization, age and aggressive behaviour on allosuckling in wild fallow deer. *Animal Behaviour*, *56*, 695–703.
- Emlen, S. T. (1982). The evolution of helping. I. An ecological constraints model. *American Naturalist*, 29–39.
- Engelhardt, S. C., Weladji, R. B., Holand, Ø., de Rioja, C. M., Ehmann, R. K., & Nieminen, M. (2014). Allosuckling in reindeer (*Rangifer tarandus*): milk-theft, mismothering or kin selection? *Behavioural Processes*, 107, 133–141.
- Engelhardt, S. C., Weladji, R. B., Holand, Ø., Røed, K. H., & Nieminen, M. (2015). Evidence of reciprocal allonursing in reindeer, *Rangifer tarandus. Ethology*, 121(3), 245–259.
- Estes, R. (1991). The behavior guide to African mammals. Berkeley, CA: University of California Press.
- Gammell, M. P., De Vries, H., Jennings, D. J., Carlin, C. M., & Hayden, T. J. (2003). David's score: a more appropriate dominance ranking method than Clutton-Brock et al.'s index. *Animal Behaviour*, 66, 601–605.
- Gittleman, J. L., & Thompson, S. D. (1988). Energy allocation in mammalian reproduction. American Zoologist, 28, 863–875.
- Hamilton, W. D. (1964). The genetical evolution of social behaviour. II. Journal of Theoretical Biology, 7(1), 17–52.
- Horová, E., Brandlová, K., & Gloneková, M. (2015). The first description of dominance hierarchy in captive giraffe: not loose and egalitarian, but clear and linear. *PLoS One*, 10(5), e0124570. http://dx.doi.org/10.1371/journal.pone.0124570.
- Horwich, R. H., Kitchen, C., Wangel, M., & Ruthe, R. (1983). Behavioral development in okapis and giraffes. Zoo Biology, 2(2), 105–125. http://dx.doi.org/10.1002/ zoo.1430020204.
- Illmann, G., Pokorná, Z., & Špinka, M. (2007). Allosuckling in domestic pigs: teat acquisition strategy and consequences. *Applied Animal Behaviour Sciences*, 106, 26–38.
- Jamieson, I. G. (1989). Behavioral heterochrony and the evolution of birds' helping at the nest: an unselected consequences of communal breeding? *American Naturalist*, 394–406.
- Jamieson, I. G., & Craig, J. L. (1987). Critique of helping behavior in birds: a departure from functional explanations. In P. P. G. Bateson (Ed.), *Perspectives in ethology* (pp. 79–98). New York, NY: Springer.

- Jones, J. D., & Treanor, J. J. (2008). Allonursing and cooperative birthing behavior in Yellowstone bison, *Bison bison. Canadian Field-Naturalist*, 122(2), 171–172.
- König, B. (1994). Fitness effects of communal rearing in house mice: the role of relatedness versus familiarity. Animal Behaviour, 48(6), 1449–1457.
- Lessells, C. (1998). A theoretical framework for sex-biased parental care. Animal Behaviour, 56(2), 395–407.
- Liang, K. Y., & Zeger, S. L. (1986). Longitudinal data analysis using generalized linear models. *Biometrika*, 73, 13–22.
- MacLeod, K. J., & Lukas, D. (2014). Revisiting non-offspring nursing: allonursing evolves when the costs are low. *Biology Letters*, 10(6), 20140378.
- Malyjurková, L., Hejzlarová, M., Jůnková Vymyslická, P., & Brandlová, K. (2014). Social preferences of translocated giraffes (*Giraffa camelopardalis giraffa*) in Senegal: evidence for friendship among females? Agricultura Tropica et Subtropica, 47(1), 8.
- Maniscalco, J. M., Harris, K. R., Atkinson, S., & Parker, P. (2007). Alloparenting in Steller sea lions (*Eumetopias jubatus*): correlations with misdirected care and other observations. Journal of Ethology, 25(2), 125–131.
- McCracken, G. F., & Gustin, M. K. (1991). Nursing behavior in Mexican free-tailed bat maternity colonies. *Ethology*, 89(4), 305–321.
- Mumme, R. (1997). A bird's-eye view of mammalian cooperative breeding. In N. G. Solomon, & J. A. French (Eds.), *Cooperative breeding in mammals* (pp. 364–388). Cambridge, U.K.: Cambridge University Press.
- Murphey, R. M., Paranhos da Costa, M. J. R., Gomes da Silva, R., & de Souza, R. C. (1995). Allonursing in river buffalo, *Bubalus bubalis* – nepotism, incompetence, or thievery. *Animal Behaviour*, 49(6), 1611–1616.
- Murphey, R. M., Paranhos da Costa, M. J. R., Lima, L. O. S., & Duarte, F. A. M. (1991). Communal suckling in water-buffalo (*Bubalus bubalis*). Applied Animal Behaviour Science, 28(4), 341–352.
- Newton-Fisher, N. E., & Lee, P. C. (2011). Grooming reciprocity in wild male chimpanzees. Animal Behaviour, 81(2), 439–446.
- Noë, R., & Hammerstein, P. (1994). Biological markets: supply and demand determine the effect of partner choice in cooperation, mutualism and mating. *Behavioral Ecology and Sociobiology*, 35(1), 1–11.
- Noë, R., Hooff, J. A. R. A. M., & Hammerstein, P. (2001). Economics in nature: social dilemmas, mate choice and biological markets. Cambridge, U.K.: Cambridge University Press.
- Nuñez, C. M., Adelman, J. S., & Rubenstein, D. I. (2013). A free-ranging, feral mare Equus caballus affords similar maternal care to her genetic and adopted offspring. American Naturalist, 182, 674–681.
- Olléová, M., Pluháček, J., & King, S. R. B. (2012). Effect of social system on allosuckling and adoption in zebras. *Journal of Zoology*, 288, 127–134.
- Packer, C., Lewis, S., & Pusey, A. (1992). A comparative analysis of nonoffspring nursing. *Animal Behaviour*, 43(2), 265–281.
- Plesner Jensen, S., Siefert, L., Okori, J., & Clutton-Brock, T. (1999). Age-related participation in allosuckling by nursing warthogs (*Phacochoerus africanus*). *Journal of Zoology*, 248(04), 443–449.
- Pluháček, J., & Bartošová, J. (2011). A case of suckling and allosuckling behaviour in captive common hippopotamus. *Mammalian Biology*, 76, 380–383.
- Pluháček, J., Bartošová, J., & Bartoš, L. (2011). A case of adoption and allonursing in captive plains zebra (*Equus burchellii*). Behavioural Processes, 86(2), 174–177.
- Pratt, D. M., & Anderson, V. H. (1979). Giraffe cow-calf relationships and social development of the calf in the Serengeti. *Zeitschrift für Tierpsychologie*, 51(3), 233–251.
- Pusey, A. E., & Packer, C. (1994). Non-offspring nursing in social carnivores minimizing the costs. *Behavioral Ecology*, 5(4), 362–374.
- Riedman, M. L. (1982). The evolution of alloparental care and adoption in mammals and birds. Quarterly Review of Biology, 57(4), 405–435.
- Roulin, A. (2002). Why do lactating females nurse alien offspring? A review of hypotheses and empirical evidence. *Animal Behaviour*, 63, 201–208.
- Roulin, A., & Heeb, P. (1999). The immunological function of allosuckling. *Ecology Letters*, 2(5), 319–324.
- Silk, J. B., Seyfarth, R. M., & Cheney, D. L. (1999). The structure of social relationships among female savanna baboons in Moremi Reserve, Botswana. *Behaviour*, 136(6), 679–703.
- Špinka, M., & Illmann, G. (1992). Suckling behaviour of young dairy calves with their own and alien mothers. Applied Animal Behaviour Science, 33(2), 165–173.
- Trivers, R. L. (1971). The evolution of reciprocal altruism. Quarterly Review of Biology, 35–57.
- Víchová, J., & Bartoš, L. (2005). Allosuckling in cattle: gain or compensation? Applied Animal Behaviour Science, 94(3-4), 223-235.
- Wilkinson, G. S. (1992). Communal nursing in the evening bat, Nycticeius humeralis. Behavioral Ecology and Sociobiology, 31(4), 225–235.
- Wright, S. (1922). Coefficients of inbreeding and relationship. American Naturalist, 56(645), 330–338.
- Zapata, B., Correa, L., Soto-Gamboa, M., Latorre, E., González, B. A., & Ebensperger, L. A. (2010). Allosuckling allows growing offspring to compensate for insufficient maternal milk in farmed guanacos (*Lama guanicoe*). Applied Animal Behaviour Science, 122(2), 119–126.
- Zapata, B., Gaete, G., Correa, L., González, B., & Ebensperger, L. (2009). A case of allosuckling in wild guanacos (*Lama guanicoe*). Journal of Ethology, 27(2), 295–297.
- Zapata, B., González, B. A., & Ebensperger, L. A. (2009). Allonursing in captive guanacos, *Lama guanicoe*: milk theft or misdirected parental care? *Ethology*, 115(8), 731–737.

Appendix

Table A1
Overview of statistical models including all independent variables involved in the full model

		•	Independen	Independent variables																	
number		variable	Relatedness	of	e Age of nursing f female			Observer		nursing	of	c Order of suckling f calf within suckling bout	in	rank of	rank	bout* relatedness	of bout*	Relatedness* order of suckling calf	-	Rate of allonursing in dyad B	
I	GENMOD	Initiation of suckling	х	х	х	x	x		х	х	x	х	x			х	x				
IIa	GENMOD	•	Х	х	x	х	x	x		х	x	Х	х	x	x			x			
IIb	GENMOD		Х		x	x	x	x		x	x		x	x	х			х			
IIc	GENMOD			Х	х	x	x	х		Х		Х	х	х	х						
III	GENMOD	Calf suckling in first	х	х	x	x	х	x		x			х	x	х						
IV	GENMOD	Position	х	х	х	x	x	х	Х	х	х	х				х	х	х			
V	GLMM	Rate of allonursing in dyad A				х	х			х									x	x	
VI		Allonursing within dyad A				Х	х			x									x		х

x indicates variables involved in the initial model and dropped as nonsignificant during the procedure, X indicates variables left in the final model. Model IIb included only those bouts for which one calf was present; models IIc, V and VI included only solicitations made by nonfilial calves.

Table A2

Overview of females that allonursed a nonfilial calf at least once without the filial calf being present and the allosuckling behaviour of their filial calves

Herd	Year	Female	Filial calf	Solicitations to mother/solicitations to nonmaternal female	Attempts with mother/ attempts with nonmaternal female	Allosuckled successfully in other female
Dvur	2011	Brindisi*				
Praha	2010	Diana	Sofie	119/51	100/41	Yes
Praha	2007	Eliska	Mahulena	106/7	77/6	Yes
Praha	2009	Eliska	Jirik	147/55	116/43	Yes
Praha	2010	Eliska	Frantisek	178/13	155/12	Yes
Praha	2011	Jaruna	Johan	18/12	9/7	Yes
Praha	2007	Kleopatra	Ludek	63/40	46/27	Yes
Praha	2009	Kleopatra	Gabriela	159/60	117/53	Yes
Praha	2010	Kleopatra	Doubravka	200/5	149/3	Yes
Dvur	2011	Lydie	Lukrecie	34/3	23/1	Yes
Liberec	2008	Nancy	Nisa	13/0	7/0	No
Dvur	2008	Nina	Noel	8/1	1/0	No
Praha	2007	Nora	Sandra	97/35	83/25	Yes
Praha	2009	Nora	Bedriska	54/35	28/38	Yes
Liberec	2008	Sulikat				
Dvur	2011	Tootsie	Tim	19/12	11/10	Yes
Olomouc	2011	Veronika	Vambua	92/29	73/24	Yes
Olomouc	2011	Zaira	Zainabu	17/22	14/18	Yes

* Pregnant female without calf in the herd at that time.
 † Female with subadult calf in the herd at that time.

Table A3 Overview of the standardized Shannon–Wiener diversity index (H') for each allonursing female

Female	Herd	Year	Members of herd	Calves in herd	Females in herd	Shannon–Wiener diversity index (H')	Parity of female	Age of female (years)
Berta	Praha	2007	9	5	3	0.61	10	20
Berta	Praha	2009	8	4	4	0.92	11	22
Berta	Praha	2010	12	7	5	0.38	11	23
Brindisi	Dvur Herd 1	2011	12	6	5	0.43	7	21
Diana	Praha	2008	10	6	4	0.66	1	5.5
Diana	Praha	2009	8	4	4	0.86	2	7
Diana	Praha	2010	12	7	5	0.47	2	8
Diana	Praha	2011	9	4	5	0.39	3	8
Eliska	Praha	2008	10	6	4	0.54	3	12
Eliska	Praha	2009	8	4	4	0.95	4	13
Eliska	Praha	2010	12	7	5	0.31	4	14
Eliska	Praha	2011	9	4	5	0	5	16
Etola	Dvur Herd 2	2011	11	6	5	0.31	5	10
Jaruna	Dvur Herd 2	2011	11	6	5	0.63	6	12
Jaruna	Dvur	2009	7	4	3	0	5	14
Julie	Dvur Herd 1	2011	12	6	5	0	3	8
Kasunga	Praha	2007	9	5	3	0.46	1	8
Kenia	Dvur	2009	7	4	3	0	4	10
Kimi	Dvur Herd 2	2011	11	6	5	0.04	9	22
Kleopatra	Praha	2007	9	5	3	0.77	7	15
Kleopatra	Praha	2010	12	7	5	0.44	8	17
Kleopatra	Praha	2011	9	4	5	0.49	8	18
Lydie	Dvur Herd 1	2011	12	6	5	0.65	3	9.5
Nina	Dvur	2009	7	4	3	0	5	11
Nora	Praha	2008	10	6	4	0.75	2	8
Nora	Praha	2009	8	4	4	0.94	3	9
Nora	Praha	2010	12	7	5	0.41	3	10
Tootsie	Dvur Herd 1	2011	12	6	5	0.65	6	16
Veronika	Olomouc	2011	8	5	3	0.33	9	22
Viktoria	Dvur Herd 2	2011	11	6	5	0	3	10
Zaira	Olomouc	2011	8	5	3	0	2	8

Members in herd = all members in the herd at a given time including the adult male and all subadult individuals.

Table A4	
Overview of dyadic reciprocity values	

Herd	Female A	Calf B	Ratio AB	Female B	Calf A	Ratio BA
Praha	Berta	Bedriska	0.67	Nora	Laura	0.63
Praha	Berta	Dagmar	0.43	Kasunga	Vaclav	0.00
Praha	Berta	Frantisek	0.00	Eliska	Laura	0.27
Praha	Berta	Gabriela	0.67	Kleopatra	Laura	0.25
Praha	Berta	Jirik	1.00	Eliska	Laura	0.27
Praha	Berta	Ludek	0.48	Kleopatra	Vaclav	0.52
Praha	Berta	Mahulena	0.00	Eliska	Vaclav	1.00
Praha	Berta	Slavek	0.67	Diana	Laura	0.44
Praha	Diana	Bedriska	0.50	Nora	Slavek	0.33
Praha	Diana	Doubravka	0.67	Kleopatra	Sofie	0.29
Praha	Diana	Frantisek	0.00	Eliska	Sofie	0.00
Praha	Diana	Jirik	0.50	Eliska	Slavek	0.56
Praha	Diana	Kuba	0.42	Nora	Sofie	0.00
Praha	Diana	Mahulena	0.00	Eliska	Inka	0.00
Praha	Diana	Marek	0.75	Eliska	Inka	0.00
Praha	Eliska	Bedriska	0.39	Nora	lirik	0.57
Praha	Eliska	Gabriela	0.15	Kleopatra	Jirik	0.10
Praha	Eliska	Kuba	0.12	Nora	Frantisek	0.00
Praha	Eliska	Sandra	0.36	Nora	Marek	0.63
Praha	Kasunga	Gabriela	0.11	Kleopatra	Borek	0.73
Praha	Kasunga	Ludek	0.18	Kleopatra	Dagmar	0.43
Praha	Kasunga	Vaclav	0.00	Berta	Borek	1.00
Praha	Kleopatra	Bedriska	0.50	Nora	Gabriela	0.18
Praha	Kleopatra	Frantisek	0.50	Eliska	Doubravka	0.18
Praha		Kuba	0.30	Nora	Doubravka	0.00
	Kleopatra	Slavek		Diana	Gabriela	0.45
Praha Praha	Kleopatra Nora	Inka	0.00 0.75	Diana	Sandra	0.43
Praha Praha	Nora	Mahulena	0.75	Eliska	Sandra	0.87
			0.50		Inka	0.36
Praha	Diana	Vaclav		Berta		
Praha	Nora	Vaclav	0.00	Berta	Sandra	0.00
Olomouc	Kimberly	Vambua	0.00	Veronika	Kaila	0.00
Olomouc	Kimberly	Zainabu	0.00	Zaira	Kaila	0.00
Olomouc	Zaira	Vambua Tim	0.24	Veronika	Zainabu	0.19
Dvur	Julie		0.00	Tootsie	Justyna	1.00
Dvur	Julie	Lukrecie	0.00	Lydie	Justyna	0.50
Dvur	Julie	Tanja	0.00	Tanaka	Justyna	0.00
Dvur	Lydie	Tanja T	1.00	Tanaka	Lukrecie	0.00
Dvur	Lydie	Tim	0.57	Tootsie	Lukrecie	1.00
Dvur	Tanaka	Tim	0.00	Tootsie	Tanja	1.00
Dvur	Ella	Ozak	0.00	Etola	Legas	0.00
Dvur	Ella	Tery	0.00	Viktoria	Legas	0.50
Dvur	Ella	Edgar	0.00	Etola	Legas	0.00
Dvur	Ella	Johan	0.00	Jaruna	Legas	0.00
Dvur	Ella	Mick	0.00	Kimi	Legas	0.00
Dvur	Viktoria	Edgar	0.00	Etola	Tery	0.00
Dvur	Viktoria	Johan	0.00	Jaruna	Tery	1.00
Dvur	Viktoria	Mick	0.00	Kimi	Tery	0.00
Dvur	Viktoria	Ozak	0.00	Etola	Tery	0.00
Dvur	Etola	Johan	0.50	Jaruna	Edgar	1.00
Dvur	Etola	Mick	0.80	Kimi	Edgar	0.83
Dvur	Jaruna	Mick	1.00	Kimi	Johan	1.00
Dvur	Jaruna	Ozak	0.00	Etola	Johan	0.50
Dvur	Kimi	Ozak	0.00	Etola	Mick	0.80
Dvur	Jaruna	Ali	1.00	Kenia	Jan	1.00
Dvur	Jaruna	Noel	0	Nina	Jan	0
	Kenia	Noel	0	Nina	Ali	0

Ratio = number of nursing bouts/number of solicitations.

5.2. The First Description of Dominance Hierarchy in Captive Giraffe: Not Loose and Egalitarian, but Clear and Linear

Edita Horová, Karolína Brandlová, & Markéta Gloneková

PLoSOne

2015

Citation: Horová E., Brandlová K., & Gloneková M. (2015). The first description of dominance hierarchy in captive giraffe: not loose and egalitarian, but clear and linear. *PLoSOne*, 10(5), e0124570. <u>http://dx.doi.org/10.1371/journal.pone.0124570</u>



Citation: Horová E, Brandlová K, Gloneková M (2015) The First Description of Dominance Hierarchy in Captive Giraffe: Not Loose and Egalitarian, but Clear and Linear. PLoS ONE 10(5): e0124570. doi:10.1371/journal.pone.0124570

Academic Editor: Elissa Z. Cameron, University of Tasmania, AUSTRALIA

Received: July 10, 2014

Accepted: March 16, 2015

Published: May 13, 2015

Copyright: © 2015 Horová et al. This is an open access article distributed under the terms of the <u>Creative Commons Attribution License</u>, which permits unrestricted use, distribution, and reproduction in any medium, provided the original author and source are credited.

Data Availability Statement: All relevant data are within the paper and its Supporting Information files.

Funding: This study was supported by Internal grant agency of Institute of Tropics and Subtropics 2012 n. 51120/1312/3110, IGA FTZ 20145027, and CULS Prague University Internal Grant Agency 20135010. The funders had no role in study design, data collection and analysis, decision to publish, or preparation of the manuscript.

Competing Interests: The authors have declared that no competing interests exist.

RESEARCH ARTICLE

The First Description of Dominance Hierarchy in Captive Giraffe: Not Loose and Egalitarian, but Clear and Linear

Edita Horová[®], Karolína Brandlová^{*®}, Markéta Gloneková

Department of Animal Science and Food Processing in Tropics and Subtropics, Czech University of Life Sciences Prague, Prague, Czech Republic

• These authors contributed equally to this work.

* <u>brandlova@ftz.czu.cz</u>

Abstract

Wild giraffes live in extensive groups in the fission fusion system, maintaining long social distances and loose social bonds. Within these groups, resources are widely distributed, agonistic encounters are scarce and the dominance hierarchy was reported in males only, while never deeply analysed. In captivity, the possibility to maintain inter-individual distances is limited and part of the resources is not evenly distributed. Consequently, we suggest that agonistic encounters should be more frequent, leading to the establishment of the dominance hierarchy. Based on the differences in resource-holding potential, we suggested that the rank of an individual would be affected by age and sex. Based on hypotheses of prior ownership, we tested whether rank was positively affected by the time spent in a herd and whether it was stable in adult females, which were present long-term in the same herd. We originally monitored four herds of Rothschild giraffes (Giraffa camelopardalis rothschildii) in Dvůr Králové zoo (n = 8), Liberec zoo (n = 6), and two herds in Prague zoo: Prague 1 (n = 8) and Prague 2 (n = 9). The Prague 1 and Prague 2 herds were then combined and the resulting fifth herd was observed over three consecutive years (2009, 2010, and 2011) (n = 14, 13, and 14, respectively). We revealed a significantly linear hierarchy in Dvůr Králové, Prague 2 and in the combined herd in Prague. Rank was significantly affected by age in all herds; older individuals dominated the younger ones. In females, rank was positively affected by the time spent in the herd and adult females in Prague maintained their rank during three consecutive years. This study represents the first analysis of the dominance hierarchy in the captive giraffe, and discusses the behavioural flexibility of the social structure in response to monopolisable resources in a captive environment.

Introduction

Life in a group for prey species often evolved as a response to predation pressure [1]. Benefits as increased vigilance, foraging efficiency, and better offspring survival force individuals

together, in balance with costs that arise from close proximity. The costs of group living are mostly connected with competition, either for mates or resources [1]. Due to this competition, individuals often participate in agonistic interactions. When these interactions are easily identified and repeated in a consistent way, they can be referred to as dominance-subordinate interactions based on a winner and loser effect [2]. These interactions may lead to the establishment of dominance hierarchies that decrease the overall level of agonistic interactions within the group [1], since the subordinate individuals might actively avoid conflict with the dominant ones. The formation of such interactions presumes that an individual can recognise and remember other group members [3]. An individual's rank is mostly used as a measure of its position in the hierarchy [4-6]. Both agonistic ranks based on the interactions and competitive feeding ranks based on differential access to food can be measured and tend to be strongly correlated [7]. The rank orders are mostly sex- and age-dependent [8] and correlate with many behavioural variables, such as reactions to novelty and learning performance [9], and success at foraging and reproduction [10-15]. The dominance rank order however, might reflect the resource-holding potential (RHP) of an individual [16,17]. The resource holding potential is based on the assessment of rival's abilities and probability of the conflict escalation over the resource or withdrawal from the resource. The higher is the difference between rivals, the lower is probability of conflict escalation. Therefore, an individual assesses its rival according to external features (as size or body-mass) and decides whether to enter the conflict or not [17]. Alternatively, the experience of an individual may play role in the hierarchy formation, based on prior ownership. Despite of lower body mass, an individual may be in possession of a resource and develops an effective strategy for its protection. In such a case, the rival approaching a resource may lose despite of larger size or higher body-mass [18,19]. Those two approaches are not mutually exclusive. Once formed, the rank orders can be stable for long periods or continually reassessed. The stability of female social rank over time should provide important benefits as increased reproductive success [20].

Species that live in loose groups with abundant and widespread resources are not expected to establish dominance hierarchies to gain priority access to such an "unlimited" resource [21]. Moreover, interactions that lead to the establishment and maintenance of hierarchies can be stressful to subordinate animals, and might also result in serious or fatal injuries [12,22], suggesting that the hierarchies are formed when such costs are outweighed by benefits gained from priority access to resources. Abundant and widespread resources are typical for the most of wild ungulates, but not for captive ones. In captivity, two types of food are usually provided—forage and concentrates. While the access to the forage is generally unlimited, the concentrates are fed in limited amount per head, and they are generally considered attractive resource. The feeding rank in ungulates is therefore often studied during feeding of concentrates [23–26]. Limited resources in wild giraffes cause changes in females and also males social behaviour [27], while even water may be considered such a limited resource [28], we can therefore expect such a behavioural change also in captive environment.

In the captive environment an individual is unable to leave the group to avoid the interaction, but is forced to stay in the group and deal with its herdmates. Such artificial change of conditions may lead to the expression of behavioural flexibility of the species in the changing environmental conditions [29], corresponding to the presumptions that in the limited space of stables and outdoor enclosures, animals establish a mechanism to prevent inter-individual conflicts over limited resources as the concentrate feeding is [3,30,31]. The ability of a species to exhibit behavioural flexibility to environmental conditions was proved to be important for its survival [29], provides advantages in new environments [30] and during habitat alterations [31]. The giraffe (*Giraffa camelopardalis*) is an example of a prey species with loose social bonds that uses abundant and widespread resources. Social bonds among giraffes have been recently discussed and perceptions of the social system have switched from loose aggregations of individuals with non-lasting social bonds [32-34] to an advanced fission—fusion system with an elaborated communication structure [35-38].

Wild giraffes live in low densities and rarely approach conspecifics, except for feeding at the same tree and maintaining a distance over 20 m apart [32]. Social interactions in wild giraffes are very subtle and are restricted mainly to mother—offspring contact and the agonistic encounters of males [39]. The social life of wild female giraffes has been described as an association of small groups of a few members, which generally includes calves and occasionally some younger males [36,40,41]. Groups are temporary and their size depends on the season [41]. Temporary changes in group size were first explained by Bercovitch and Berry [42], who described giraffe social structure as a fission—fusion system within large groups. This also corresponds with evidence that wild female giraffes form stable populations within an area [40]. The dominance hierarchy has been described for male giraffes only [34] and has not been deeply analysed. The theory that the long neck of a giraffe evolved to gain dominance in sexual encounters [43] has recently been abandoned [44,45].

The Rothschild giraffe (*Giraffa camelopardalis rothschildi*) belongs to the Red List of endangered taxa [46] about which limited knowledge from the wild exists. Rothschild giraffes inhabit dense savannah woodland in Uganda and Kenya with fewer than 1,100 wild individuals remaining. They are successfully bred in captivity mainly in European and US zoos, with numbers exceeding 500 living individuals (according to ZIMS—Zoological Information Management System 2014), thus providing an excellent base for research and conservation.

A recent publication of Bashaw et al. [47] demonstrated that Rothschild giraffes in captivity have a complex social structure. This fact challenges the original opinion that the only strong bonds among giraffes are between a mother and her dependent young [48]. Furthermore, the experimental social separation of captive Rothschild giraffes provided another evidence of complex and long-term relationships of giraffe [49]. Another finding of Bashaw [50] supports the fact that captive giraffes maintain social relationships and suggests that studies of giraffe social relationships and activity are applicable across a range of captivity conditions [51]. However, the dominance hierarchy has never been studied in captive giraffes.

Given that the possibility to maintain social distances in captivity similar to those in the wild is limited by the size of enclosure or stable, the number of social encounters increases. Moreover, the access to preferred food (pellets, vegetables or concentrates) is limited to several occasions throughout the day, resulting in unequally distributed resources. Because of this, we suggest that the benefits of hierarchy formation (priority access to resources) outweigh the costs (risk of injury during agonistic encounters) and (i) the dominance hierarchy will form in captive giraffes. Based on the difference in resource holding potential [16], we presume that the rank of an individual will be affected (ii) by age and (iii) by sex. Captive herds of giraffes are often stable, with unrelated individuals joining the herd only due to breeding management. We presumed that (iv) rank would be positively affected by the time spent in a herd, regarding the asymmetry of prior ownership [18,19] and (v) that rank would be stable among adult females in the periods when no adults enter or leave the herd.

Materials and Methods

Ethic Statement

The observations of giraffes in zoos took place in most cases from the visitors' area. To the breeding facilities the observer came only when it was necessary. The observer did not disturb

the animals, did not influence their behaviour or interfere with the daily management in the stables. Behavioural sampling did not affect the animals in any manner. Observations were approved by head zoologists responsible for the animals in each zoo, namely: Jaroslav Šimek, Prague Zoo, Luboš Melichar, Liberec Zoo, and Luděk Čulík, Dvůr Králové Zoo. No other specific permissions were required.

Study Sites and Subjects

Data were collected in captive Rothschild giraffe herds in three zoological gardens in the Czech Republic, namely in Prague Zoo between 2008 and 2011, in Dvůr Králové Zoo in 2010, and in Liberec Zoo in 2010. All observed individuals were born in captivity, as well as their parents. The observations were performed from the visitors' area or from the keepers' area when necessary. The observations did not influence the behaviour of the studied animals and observers did not alter the daily routine procedures of husbandry in any zoo.

The zoo enclosures differed in size (Prague Zoo—400 m² indoor, 2.2 ha outdoor, Liberec Zoo 700 m² indoor, 0.14 ha outdoor, Dvůr Králové Zoo—270 m² indoor, 0.22 ha outdoor), but were similar in structure. Each outside enclosure was formed of a sandy surface with grass and several trees. Inside enclosures were littered with sawdust. All herds were fed by forage *ad libitum*, formed by hay or grass accompanied by branches for browsing. Concentrated feed was provided in the form of grain fodder, fresh fruit and vegetables, which was provided twice-daily and consumed immediately. Access to water was provided *ad libitum*.

We originally monitored four herds of Rothschild giraffes (*Giraffa camelopardalis rothschildii*) in Dvůr Králové Zoo (eight individuals), Liberec Zoo (six individuals), and two herds in Prague Zoo: Prague 1 (eight individuals) and Prague 2 (nine individuals). The Prague 1 and Prague 2 herds were then combined and the resulting fifth herd was observed in three consecutive years (2009, 2010, and 2011) as Joined 1 (14 individuals), Joined 2 (13 individuals) and Joined 3 (14 individuals). Adults, sub adults and juveniles were present in all observed herds (<u>S1–S7</u> Tables). Giraffes have naturally distinctive markings [<u>39</u>] and therefore, all studied animals were identified individually by their coat pattern, body size, shape of the horns, shape of the hooves, and sex.

Data Collection

Data collection occurred during daytime hours. The total time of observation was 240 h in all zoos (<u>Table 1</u>). Agonistic encounters with a clear submissive reaction were recorded into a loss and win table *ad libitum* [52], during feeding. Win and loss table contained information about the identity of each individual, date of the observation, time of the beginning and end of the observation period, who was the winner of the encounter, who was the recipient, what kind of

Locality	Season	Number of individuals	Number of interactions	Observed hours	Landau's index (h)	Corrected index (h')	P value	Hierarchy
Dvůr Králové	2010	8	111	13	0.73	0.74	P < 0.05	Linear
Liberec	2010	6	51	10	0.69	0.73	P > 0.05	Near-linear
Praha 1	2008	8	118	65	0.56	0.64	<i>P</i> = 0.08	Near-linear
Praha 2	2008	9	156	67	0.69	0.73	P < 0.05	Linear
Joined 1	2009	14	339	35	0.52	0.56	P < 0.05	Linear
Joined 2	2010	13	313	33	0.48	0.53	P < 0.05	Linear
Joined 3	2011	14	265	17	0.82	0.84	P < 0.05	Linear

Table 1. Results of linearity in all studied herds.

doi:10.1371/journal.pone.0124570.t001

threat it was. We recorded the most apparent forms of aggression, including necking, strikes with the head also described as bumping [53,54], as well as milder forms of aggression, including threats, pushes and chases. Pushes and chases occurred when the aggressor moved directly towards the loser in a line to intercept it, then either remained in the site formerly occupied by the loser, or continued moving through the point of intersection whilst the loser moved away (a chase). Seeber et al. [53] called chase yield, Bashaw [55] called it avoiding. Threat was described as unspecified aggression, Seeber et al. [53] refers to it as displace and Bashaw [55] summarised it as non-contact aggression. Only agonistic interactions were recorded, in which the loser apparently avoided the winner, adopted a submissive posture and did not return to the conflict, as only these interactions were made until filling the loss and win table.

Data Analyses

To determine whether (i) a hierarchy existed in the captive giraffe herds, we created dominance matrices. These matrices originated from loss and win tables, which were filled in during observations. For each agonistic encounter, the winner and loser were recorded, allowing the calculations of wins and losses for each individual. Loss and win tables were analysed in MatMan software and were compiled by the I&SI method [5]. The aim of the I&SI method is to identify an order that is the most consistent with a linear hierarchy. Firstly, it minimises the number of inconsistencies (dyads for which the actual dominance relationship does not correspond with the relationship in the hierarchy found). Secondly, it minimises the total strength of the inconsistencies *SI*, subject to the condition that *I* is at its minimum [56]. We evaluated the transitivity of dominance relationships among group members, based on submissive behaviours. We used de Vries' improved version of Landau's index of linearity [57], correcting for unknown and tied relationships (h'). The value of h' varies from 0, indicating absence of linearity, to 1, indicating complete linearity [58,59]. A value h' higher than 0.80 was taken to indicate a strongly linear hierarchy [59].

To test whether (ii) older individuals have a higher rank than younger individuals, (iii) males are higher in rank than females and (iv) individuals that spent more time in a herd are on a higher rank, we calculated Clutton-Brock Index (CBI) [60], as it provides detailed information not only about the order within hierarchy, but also about the relative distances between individuals. The CBI for each member, i, of a group was calculated using the formula described in detail by Gammell et al. [61]: $CBI(i) = (B + \Sigma b + 1) / (L + \Sigma l + 1)$, where *B* represents the number of individuals that *i* defeated in one or more interactions, Σb represents the total number of individuals (excluding *i*) that those represented in *B* defeated, *L* represents the number of individuals by which *i* was defeated and Σl represents the total number of individuals (excluding *i*) by which those represented in *L* were defeated [61–63]. An individuals in a group. We also used the CBI rank for comparison of the changes among three consecutive years in the combined herd in Prague.

As the data were not normally distributed, we used logarithmic transformation of CBI values. Transformed CBI values showed normal distribution (Kolmogorov-Smirnov test, d = 0.14, p > 0.2). All analyses were performed in software STATISTICA 2011 version 9.1. For predictions (ii, iii) we analysed the influence of age and sex on the CBI values using General Linear Model (GLM), with "age" (years) as continuous variable and "sex" (male, female) as categorical variable. We also tested the interaction of "age" and "sex" within the model.

As age and time spent in the herd were correlated, for analysis of (iv) time spent in the herd we used linear regression and we also tested the differences between sexes.

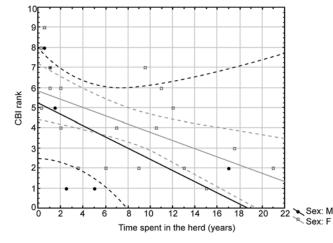


Fig 1. Rank vs. age. The CBI rank was significantly ($F_{(1, 5.168)} = 13.16$, P < 0.001) affected by age. Note that the highest rank level is 1 (the first position in a hierarchy).

doi:10.1371/journal.pone.0124570.g001

Results

In 240 total hours of observation time, 1,353 agonistic interactions were observed between individuals. The dominance matrices of herds in Dvůr Králové and Prague 2 revealed a significant linear hierarchy (i). The dominance matrices of the combined herd Prague revealed a significant linear hierarchy for all three consecutive years. The dominance matrix of the Liberec and Prague 1 herds were near-linear (Table 1).

We confirmed that (ii) CBI values for individual giraffes were significantly (F $_{(1, 5.168)}$ = 13.16, *P* < 0.001) affected by age (Fig 1). (iii) Sex did not affect the CBI of mixed giraffe herds neither separately (F_(1, 0.007) = 0.01, p = 0.89) nor in interaction with age (F_(1, 0.553) = 1.4, p = 0.25). (iv) CBI was positively affected by the time spent in the herd (r² = 0.02, *P* < 0.05) (Fig 2). Further analyse showed that CBI was influenced by time spent in the herd in females only (r² = 0.25, p = 0.017), not in males (r² = 0.35, p = 0.09).

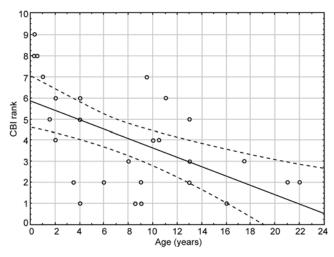
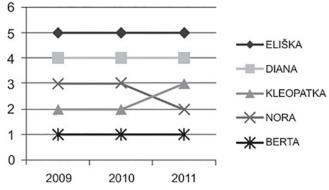
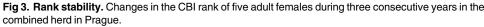


Fig 2. Rank vs. time in a herd. The CBI rank was influenced by time spent in the herd in females only $(r^2 = 0.25, p = 0.017)$, not in males $(r^2 = 0.35, p = 0.09)$. Note that the highest rank level is 1 (the first position in a hierarchy).

doi:10.1371/journal.pone.0124570.g002





doi:10.1371/journal.pone.0124570.g003

(v) Adult females in Prague (herds Joined 1, Joined 2, and Joined 3) maintained their rank during three consecutive years with only one exception of two females that exchanged their positions relative each another (Fig 3).

Discussion

This study represents the first detailed analysis of the dominance hierarchy in the captive giraffe. The dominance hierarchy in wild giraffes has only been reported in bulls, dividing them into three age classes [64]. Nevertheless, studies that focused on the fission—fusion system in giraffes stated that the hierarchy did not exist in giraffes [37] or the studies did not consider the hierarchy or dominance relationships at all [35,36,65]. Neither the studies of social relationships in captive giraffes considered dominance relationship and hierarchy formation [47,49]. However, the dominance hierarchy as a part of social environment may substantially contribute to the formation of social system, together with generally represented ecological factors, and influence the association patterns [66].

Formation of hierarchy in captive Rothschild giraffes corresponds to the presumptions that in the limited space of stables and outdoor enclosures, giraffes establish a mechanism to prevent inter-individual conflicts over limited resources [3,67,68]. Hierarchy formation might help captive giraffes to save energy and prevent the risk of injuries during frequent interactions [3]. The dominant giraffes gained priority access to food, and had the possibility to select preferred food components as shown by Ceacero et al. [69]. Nevertheless, most of the captive ungulates (both wild and domestic) face similar restriction in space and limited access to concentrated food, which is not common in their natural environment. Despite this, not all of them develop dominance hierarchies in captivity, e.g. camels (KB—unpublished data). The formation of hierarchy in the captive giraffe therefore appears to reflect the behavioural flexibility of the species facing unnatural captive conditions.

The hierarchical structures in observed captive giraffe herds were mostly significantly linear or had high values of linearity indices even when not significant. This is not always the case in ungulate societies, where triangular or complex dominance relationships are common [57,70,71]. The linearity of hierarchies was stronger in larger giraffe herds (8–14 individuals) than in smaller ones (6–8 individuals), in contrary to the findings of Favre et al. [15], where linearity decreased with the increasing size of a herd. Linear hierarchies have been often reported in female-bonded ungulate groups [58,72], which are formed by closely tied and related females. The linearity of the dominance hierarchy in the giraffe supports the findings of recent

studies showing that the relationships among female giraffes are stronger than previously thought [47,51].

Similarly to other ungulates, the position in the hierarchy was strongly affected by the age of an individual. In captive Rothschild giraffes, adult individuals dominated subadults and juveniles and the subadults dominated juveniles. Older individuals often occupy the top hierarchical positions in ungulate groups [11,73–75]. Although age is strongly correlated with body mass before individuals reach adulthood, in adult animals, age might have a higher impact than body mass [76]. An age- (and/or body mass) based linear hierarchy was found in other savannah species living in a fission—fusion system, where the resources are abundant, but some scarce patchily distributed resources favoured the establishment of such a hierarchy [58].

We observed no difference between the rank of males and females of the same age class. We observed herds with mixed sexes in all cases, but there was always only one adult male in the herd due to management and safety reasons. It is therefore likely that the lack of effect is a function of the small sample size in case of males. Nonetheless, the rank of the adult male was the highest of all individuals except for one case, even though males were neither the tallest nor the oldest individuals. The mean ranks of juvenile males tended to be higher than that of juvenile females, probably due to the differences in growing patterns and resulting sexual dimorphism [33]. Given the sample size of our studied group, we suggest that sex and/or size might play a role in achievement of the dominance rank, as in Correa et al. [72].

We also suggested that the rank was positively correlated with the time spent in a herd, although there was a confounding effect of age, as the number of individuals joining the herd during adulthood was not sufficient for the detail statistical evaluation. The time spent in a herd was related to the rank of females but not to the rank of males, which further support the existence of stronger bonds among females in the fission fusion system. This finding corresponds with the asymmetries connected with prior ownership [18]. Hierarchies might be based on such asymmetries and respected, even if they do not correspond to the differences in RHP, such as body mass [19]. This might also reflect the fact that older females or females that live for a longer time in an area are better able to maintain their dominance because of experience.

Once established, the hierarchy among adult females appears to be stable, as shown in the combined herd in Prague. All females maintained their ranks during three consecutive years, with one exception: two females with a position in the hierarchy very close to one another exchanged their ranks during the final year of observations. We cannot derive any general conclusion from this case, as this was the only herd that was observed in three consecutive seasons. Nevertheless, this result corresponds very well with a similar situation for other captive ungulates [11,22].

Hierarchy formation in captive giraffes appears to be based on their RHP, although we did not obtain data for body mass or other phenotypic traits that enabled certain individuals to acquire dominance over individuals that are unable to oppose them. However, before adulthood, age in giraffe is strongly correlated with size [77]. After reaching adult size, age becomes independent of physical traits such as body mass or height in giraffes [77]. Age-driven rank position might then lead to hierarchy formation based on mutual benefits from avoiding the conflicts over patchily distributed usurpable resources [58].

The evidence for hierarchy in captive giraffes suggests the existence of behavioural flexibility in an evolutionary old species. Wild giraffes are non-territorial animals [32,78] and rely on abundant, widely distributed resources [79-81], thus, their social relationships might remain unresolved because there is no need to dominate over others in terms of feeding competition [58]. However, although individuals are not constantly together in the fission—fusion system, clear dominance hierarchies among society members might be formed, to dominate over patchily distributed resources [7,58,66]. Given the decrease in suitable habitats for giraffes and the differential nutritional value of plants in the savannah ecosystem [82], the feeding preferences of individual giraffes might lead to the existence of competitive feeding behaviour in the future, leading to hierarchy formation as shown in the example of captive giraffes. The existence of dominance hierarchies might therefore influence the association patterns and social structure of the giraffe herds [66,83,84]. This pilot study of the hierarchy in captive giraffe herds demonstrates a behavioural change as a response to modified living conditions and suggests the direction for studies in broader sociobiological context.

Conclusions

Although the relationships among giraffes are often described as loose and subtle, we demonstrated that a clear linear dominance hierarchy existed in captive giraffe herds. The rank of an individual was affected by its age and the rank of females was stable during subsequent observational seasons. The establishment hierarchy was based on the resource-holding potential over limited resources in captivity. The characteristics of hierarchy reflected those found in other female-bonded ungulates and the formation of a linear hierarchy in captivity reflected the behavioural flexibility of the giraffe in facing different environmental conditions.

Supporting Information

S1 Table. Composition of herd Prague 1. (DOCX)

S2 Table. Composition of herd Prague 2. (DOCX)

S3 Table. Composition of herd Dvůr Králové. (DOCX)

S4 Table. Composition of herd Liberec. (DOCX)

S5 Table. Composition of herd Joined1. (DOCX)

S6 Table. Composition of herd Joined2. (DOCX)

S7 Table. Composition of herd Joined3. (DOCX)

Acknowledgments

This study was supported by IGA FTZ 20145027 and CIGA 20135010. We are grateful to collaborating staff of the zoos, namely, to Jaroslav Šimek, Jan Marek, Barbora Dobiášová, and Kateřina Pechrová from Prague Zoo, Luboš Melichar from Liberec Zoo, and Luděk Čulík from Dvůr Králové Zoo. We thank Eva Baranyiová for her cooperation and comments.

Author Contributions

Conceived and designed the experiments: KB. Performed the experiments: EH. Analyzed the data: KB EH. Contributed reagents/materials/analysis tools: EH KB MG. Wrote the paper: EH KB MG.

References

- 1. Davies NB, Krebs JR, West SA (2012) An Introduction to Behavioural Ecology: Wiley. 506 p.
- 2. Dugatkin LA (1997) Winner and loser effects and the structure of dominance hierarchies. Behavioral Ecology 8: 583–587.
- Kaufmann JH (1983) On the definitions and functions of dominance and territoriality. Biological Reviews 58: 1–20.
- 4. Boyd R, Silk JB (1983) A method for assigning cardinal dominance ranks. Animal Behaviour 31: 45–58.
- De Vries H (1998) Finding a dominance order most consistent with a linear hierarchy: a new procedure and review. Animal Behaviour 55: 827–843. PMID: <u>9632471</u>
- Bang A, Deshpande S, Sumana A, Gadagkar R (2010) Choosing an appropriate index to construct dominance hierarchies in animal societies: a comparison of three indices. Animal Behaviour 79: 631–636.
- Vervaecke H, De Vries H, Van Elsacker L (1999) An experimental evaluation of the consistency of competitive ability and agonistic dominance in different social contexts in captive bonobos. Behaviour 136: 423–442.
- Korona R (1991) On the role of age and body size in risky animal contests. Journal of Theoretical Biology 152: 165–176.
- 9. Boogert NJ, Reader SM, Laland KN (2006) The relation between social rank, neophobia and individual learning in starlings. Animal Behaviour 72: 1229–1239.
- Hemelrijk CK, Wantia J, Gygax L (2005) The construction of dominance order: comparing performance of five methods using an individual-based model. Behaviour 142: 1037–1058.
- Pluháček J, Bartoš L, Čulík L (2006) High-ranking mares of captive plains zebra Equus burchelli have greater reproductive success than low-ranking mares. Applied Animal Behaviour Science 99: 315–329.
- Bonabeau E, Theraulaz G, Deneubourg J-L (1999) Dominance orders in animal societies: The self-organization hypothesis revisited. Bulletin of Mathematical Biology 61: 727–757. PMID: <u>17883222</u>
- Wey T, Blumstein DT, Shen W, Jordán F (2008) Social network analysis of animal behaviour: a promising tool for the study of sociality. Animal Behaviour 75: 333–344.
- Pelletier F, Festa-Bianchet M (2006) Sexual selection and social rank in bighorn rams. Animal Behaviour 71: 649–655.
- 15. Favre M, Martin JGA, Festa-Bianchet M (2008) Determinants and life-history consequences of social dominance in bighorn ewes. Animal Behaviour 76: 1373–1380.
- 16. Taylor PW, Elwood RW (2003) The mismeasure of animal contests. Animal Behaviour 65: 1195–1202.
- Parker GA (1974) Assessment strategy and the evolution of fighting behaviour. Journal of Theoretical Biology 47: 223–243. PMID: <u>4477626</u>
- Hammerstein P, Parker GA (1982) The asymmetric war of attrition. Journal of Theoretical Biology 96: 647–682.
- Kemp DJ, Wiklund C (2004) Residency effects in animal contests. Proceedings of the Royal Society B-Biological Sciences 271: 1707–1711. PMID: <u>15306291</u>
- Cote SD (2000) Dominance hierarchies in female mountain goats: Stability, aggressiveness and determinants of rank. Behaviour 137: 1541–1566.
- 21. Wrangham RW (1980) An Ecological Model of Female-Bonded Primate Groups. Behaviour 75: 262–300.
- Thompson KV (1993) Aggressive-behavior and dominance hierarchies in female sable antelope, Hippotragus niger—implications for captive management. Zoo Biology 12: 189–202.
- Barroso FG, Alados CL, Boza J (2000) Social hierarchy in the domestic goat: effect on food habits and production. Applied Animal Behaviour Science 69: 35–53. PMID: <u>10856783</u>
- Veiberg V, Loe LE, Mysterud A, Langvatn R, Stenseth NC (2004) Social rank, feeding and winter weight loss in red deer: any evidence of interference competition? Oecologia 138: 135–142. PMID: <u>14564502</u>
- Taillon J, Côté SD (2007) Social rank and winter forage quality affect aggressiveness in white-tailed deer fawns. Animal Behaviour 74: 265–275.
- Jørgensen GHM, Andersen IL, Bøe KE (2007) Feed intake and social interactions in dairy goats—The effects of feeding space and type of roughage. Applied Animal Behaviour Science 107: 239–251.
- 27. Brand R (2007) Evolutionary ecology of giraffes (Giraffa camelopardalis) in Etosha National Park, Namibia.
- Dutoit JT (1990) Feeding-height stratification among African browsing ruminants. African Journal of Ecology 28: 55–61.

- Jepsen JU, Topping CJ (2004) Modelling roe deer (Capreolus capreolus) in a gradient of forest fragmentation: behavioural plasticity and choice of cover. Canadian Journal of Zoology-Revue Canadienne De Zoologie 82: 1528–1541.
- Sol D, Timmermans S, Lefebvre L (2002) Behavioural flexibility and invasion success in birds. Animal Behaviour 63: 495–502.
- Boydston EE, Kapheim KM, Watts HE, Szykman M, Holekamp KE (2003) Altered behaviour in spotted hyenas associated with increased human activity. Animal Conservation 6: 207–219.
- **32.** Estes RD (1991) The Behavior Guide to African Mammals: Including Hoofed Mammals, Carnivores, Primates: University of California Press. 611 p.
- 33. Kingdon J (2003) The Kingdon Field Guide to African Mammals: Helm. 476 p.
- 34. Coe MJ (1967) Necking behaviour in giraffe. Journal of Zoology 151: 313-&.
- Bercovitch FB, Berry PSM (2013) Age proximity influences herd composition in wild giraffe. Journal of Zoology 290: 281–286.
- Bercovitch FB, Berry PSM (2013) Herd composition, kinship and fission—fusion social dynamics among wild giraffe. African Journal of Ecology 51: 206–216.
- Carter KD, Brand R, Carter JK, Shorrocks B, Goldizen AW (2013) Social networks, long-term associations and age-related sociability of wild giraffes. Animal Behaviour 86: 901–910.
- Carter KD, Seddon JM, Frere CH, Carter JK, Goldizen AW (2013) Fission-fusion dynamics in wild giraffes may be driven by kinship, spatial overlap and individual social preferences. Animal Behaviour 85: 385–394.
- Dagg AI (1970) Tactile Encounters in a Herd of Captive Giraffes. Journal of Mammalogy 51: 279–287.
- 40. van der Jeugd HP, Prins HHT (2000) Movements and group structure of giraffe (Giraffa camelopardalis) in Lake Manyara National Park, Tanzania. Journal of Zoology 251: 15–21.
- Le Pendu Y, Ciofolo I, Gosser A (2000) The social organization of giraffes in Niger. African Journal of Ecology 38: 78–85.
- Bercovitch FB, Berry PSM (2010) Ecological determinants of herd size in the Thornicroft's giraffe of Zambia. African Journal of Ecology 48: 962–971.
- Simmons RE, Scheepers L (1996) Winning by a neck: Sexual selection in the evolution of giraffe. American Naturalist 148: 771–786.
- Mitchell G, Van Sittert SJ, Skinner JD (2009) Sexual selection is not the origin of long necks in giraffes. Journal of Zoology 278: 281–286.
- Wilkinson DM, Ruxton GD (2012) Understanding selection for long necks in different taxa. Biological Reviews 87: 616–630. doi: <u>10.1111/j.1469-185X.2011.00212.x</u> PMID: <u>22171805</u>
- Fennessy J, Brenneman R (2010) Giraffa camelopardalis ssp. rothschildi. IUCN 2013. IUCN Red List of Threatened Species. Version 2013.1. <u>http://www.iucnredlist.org/details/full/174469/0:</u> IUCN.
- Bashaw MJ, Bloomsmith MA, Maple TL, Bercovitch FB (2007) The structure of social relationships among captive female giraffe (Giraffa camelopardalis). Journal of Comparative Psychology 121: 46–53. PMID: <u>17324074</u>
- Langman VA (1977) Cow-calf Relationships in Giraffe (Giraffa camelopardalis giraffa). Zeitschrift f
 ür Tierpsychologie 43: 264–286. doi: 10.1107/S0108767309007235 PMID: 19349661
- Tarou LR, Bashaw MJ, Maple TL (2000) Social attachment in giraffe: Response to social separation. Zoo Biology 19: 41–51. PMID: <u>11180412</u>
- Bashaw MJ (2011) Consistency of captive giraffe behavior under two different management regimes. Zoo Biology 30: 371–378. doi: <u>10.1002/zoo.20338</u> PMID: <u>20717898</u>
- Malyjurková L, Hejzlarová M, Jůnková Vymyslická P, Brandlová K (2014) Social Preferences of Translocated Giraffes (Giraffa Camelopardalis Giraffa) in Senegal: Evidence for Friendship Among Females? Agricultura Tropica et Subtropica 47: 8.
- Altmann J (1974) Observational study of behavior—sampling methods. Behaviour 49: 227–267. PMID: <u>4597405</u>
- Seeber P, Ciofolo I, Ganswindt A (2012) Behavioural inventory of the giraffe (Giraffa camelopardalis). BMC Research Notes 5: 650. doi: <u>10.1186/1756-0500-5-650</u> PMID: <u>23173954</u>
- Bashaw M, Bloomsmith M, Maple T, Bercovitch F (2007) The structure of social relationships among captive female giraffe (Giraffa camelopardalis). J Comp Psychol 121: 46–53. PMID: <u>17324074</u>
- Bashaw M (2010) Consistency of captive giraffe behavior under two different management regimes. Zoo Biol 29: 1–8. doi: 10.1002/zoo.20239 PMID: 20131357

- De Vries H, Appleby MC (2000) Finding an appropriate order for a hierarchy: a comparison of the I&SI and the BBS methods. Animal Behaviour 59: 239–245. PMID: <u>10640386</u>
- 57. Appleby MC (1983) The probability of linearity in hierarchies. Animal Behaviour 31: 600-608.
- Archie EA, Morrison TA, Foley CAH, Moss CJ, Alberts SC (2006) Dominance rank relationships among wild female African elephants, Loxodonta africana. Animal Behaviour 71: 117–127.
- Cafazzo S, Valsecchi P, Bonanni R, Natoli E (2010) Dominance in relation to age, sex, and competitive contexts in a group of free-ranging domestic dogs. Behavioral Ecology 21: 443–455.
- Clutton-Brock TH, Albon SD, Guinness FE (1984) Maternal dominance, breeding success and birth sex ratios in red deer. Nature 308: 358–360.
- Gammell MP, De Vries H, Jennings DJ, Carlin CM, Hayden TJ (2003) David's score: a more appropriate dominance ranking method than Clutton-Brock et al.'s index. Animal Behaviour 66: 601–605.
- Clutton-Brock TH, Albon SD, Gibson RM, Guinness FE (1979) Logical stag—adaptive aspects of fighting in red deer (Cervus-elaphus L.). Animal Behaviour 27: 211–225.
- Martin P, Bateson P (2007) Measuring Behaviour: An Introductory Guide: Cambridge University Press. 222 p.
- Dagg AI, Foster JB (1976) The giraffe: its biology, behavior, and ecology: Van Nostrand Reinhold Co. doi: <u>10.1016/0376-6357(79)90040-8</u> PMID: <u>24924990</u>
- Shorrocks B, Croft DP (2009) Necks and networks: a preliminary study of population structure in the reticulated giraffe (Giraffa camelopardalis reticulata de Winston). African Journal of Ecology 47: 374–381.
- Smith J, Memenis S, Holekamp K (2007) Rank-related partner choice in the fission—fusion society of the spotted hyena (Crocuta crocuta). Behavioral Ecology and Sociobiology 61: 753–765.
- Dugatkin LA, Druen M (2004) The social implications of winner and loser effects. Proceedings of the Royal Society B-Biological Sciences 271: S488–S489. PMID: <u>15801612</u>
- Wirtu G, Pope CE, Vaccaro J, Sarrat E, Cole A, Godke RA, et al. (2004) Dominance hierarchy in a herd of female eland antelope (Taurotragus oryx) in captivity. Zoo Biology 23: 323–333.
- Ceacero F, García AJ, Landete-Castillejos T, Bartošová J, Bartoš L, Gallego L, et al. (2012) Benefits for Dominant Red Deer Hinds under a Competitive Feeding System: Food Access Behavior, Diet and Nutrient Selection. Plos One 7: e32780. doi: 10.1371/journal.pone.0032780 PMID: 22403707
- Hass CC (1991) Social status in female bighorn sheep (Ovis canadensis): expression, development and reproductive correlates. Journal of Zoology 225: 509–523.
- Alados CL, Escós JM (1992) The determinants of social status and the effect of female rank on reproductive success in Dama and Cuvier's gazelles. Ethology Ecology & Evolution 4: 151–164.
- 72. Correa LA, Zapata B, Samaniego H, Soto-Gamboa M (2013) Social structure in a family group of Guanaco (Lama guanicoe, Ungulate): Is female hierarchy based on 'prior attributes' or 'social dynamics'? Behavioural Processes 98: 92–97. doi: <u>10.1016/j.beproc.2013.05.003</u> PMID: <u>23694742</u>
- Holand O, Gjostein H, Losvar A, Kumpula J, Smith ME, Roed KH, et al. (2004) Social rank in female reindeer (Rangifer tarandus): effects of body mass, antler size and age. Journal of Zoology 263: 365–372.
- Roden C, Vervaecke H, Van Elsacker L (2005) Dominance, age and weight in American bison males (Bison bison) during non-rut in semi-natural conditions. Applied Animal Behaviour Science 92: 169–177.
- Cransac N, Aulagnier S (1996) Factors influencing hierarchy in a captive herd of eland Taurotragus oryx. Aggressive Behavior 22: 209–213.
- 76. Sarova R, Spinka M, Stehulova I, Ceacero F, Simeckova M, Kotrba R, et al. (2013) Pay respect to the elders: age, more than body mass, determines dominance in female beef cattle. Animal Behaviour 86: 1315–1323.
- Kingdon J (1988) East African Mammals: An Atlas of Evolution in Africa, Volume 3, Part B: Large Mammals: University of Chicago Press. 450 p.
- 78. Leuthold BM, Leuthold W (1978) Daytime activity patterns of gerenuk and giraffe in Tsavo National Park, Kenya. East African Wildlife Journal 16: 12.
- 79. Ciofolo I, Le Pendu Y (2002) The feeding behaviour of giraffe in Niger. Mammalia 66: 183–194.
- Coe M (1998) Some aspects of the interaction between mammalian herbivores and Acacia eriobola E. Mey. Transactions of the Royal Society of South Africa 53: 141–147.
- Foster JB (1966) The giraffe of Nairobi national park: home range, sex ratios, the herd, and food. African Journal of Ecology 4: 139–148.
- 82. Hejcmanová P, Homolka M, Antonínová M, Hejcman M, Podhájecká V (2010) Diet composition of western Derby eland (Taurotragus derbianus derbianus) in the dry season in a natural and a managed habitat in Senegal using faecal analyses. South African Journal of Wildlife Research 40: 27–34.

- **83.** Napper CJ, Sharp SP, McGowan A, Simeoni M, Hatchwell BJ (2013) Dominance, not kinship, determines individual position within the communal roosts of a cooperatively breeding bird. Behavioral Ecology and Sociobiology 67: 2029–2039.
- 84. Nepusz T, Vicsek T (2013) Hierarchical Self-Organization of Non-Cooperating Individuals. Plos One 8: e8.1449

Tables from the article

Name	Date of Birth	Age (years)	Sex	Category	Rank according CBI
Kleopatra	13.1.1993	16	F	AD	1
Šimon	21.12.1986	22	М	AD	2
Kasunga	2.7.2000	8	F	AD	3
Hana	16.8.2006	2	F	SUB	4
Luděk	26.8.2007	1.5	Μ	SUB	5
Václav	28.9.2007	1.5	Μ	SUB	5
Bořek	11.7.2008	1	М	JUV	7
Gabriela	3.3.2009	0.25	F	JUV	8

S1 Table: Composition of herd Praha 1.

S2 Table: Composition of herd Praha 2.

Name	Date of Birth	Age (years)	Sex	Category	Rank according CBI
Johan	20.12.1999	9	М	AD	1
Berta	25.3.1988	21	F	AD	2
Eliška	6.10.1995	13	F	AD	2
Nora	27.6.1999	9	F	AD	2
Diana	6.1.2003	6	F	AD	2
Nikola	28.11.1997	11	F	AD	6
Mahulena	17.11.2007	1	F	SUB	7
Slávek	19.1.2009	0.5	М	JUV	8
Bedřiška	1.3.2009	0.25	F	JUV	9

S3 Table: Composition of herd Dvůr Králové.

Name	Date of Birth	Age (years)	Sex	Category	Rank according CBI
Tommy	2.3.2002	8.5	М	AD	1
Jenifer	11.2.2007	3.5	F	AD	2
Nina	12.7.1997	13	F	AD	3
Kenia	2.5.2000	10	F	AD	4
Jaruna	2.7.1997	13	F	AD	5
Johari	5.10.2006	4	F	AD	6
Etola	20.11.2001	9,5	F	AD	7
Ozák	5.1.2010	0.5	М	JUV	8

Name	Date of Birth	Age (years)	Sex	Category	Rank according CBI
Twiga	9.12.2006	3.5	F	AD	1
Miky	24.8.2006	4	Μ	AD	2
Nancy	30.3.1993	17.5	F	AD	3
Sandra	27.1.2000	10.5	F	AD	4
Vanesa	28.7.2006	4	F	AD	5
Nela	21.4.2008	2	F	SUB	6

S4 Table: Composition of herd Liberec.

S5 Table: Composition of herd Joined 1.

Name	Date of Birth	Age (years)	Sex	Category	Rank according CBI
Johan	20.12.1999	10	М	AD	1
Berta	25.3.1988	22	F	AD	2
Kleopatra	13.1.1993	17	F	AD	3
Nora	27.6.1999	10	F	AD	4
Bořek	11.7.2008	2	Μ	SUB	5
Faraa	30.10.2007	2.5	F	SUB	6
Nikola	28.11.1997	12	F	AD	7
Diana	6.1.2003	7	F	AD	8
Eliška	6.10.1995	14	F	AD	9
Jiří	28.4.2009	0.75	Μ	JUV	10
Bedřiška	1.3.2009	0.75	F	JUV	11
Slávek	19.1.2009	1	Μ	JUV	12
Gabriela	8.3.2009	0.75	F	JUV	13
Laura	30.5.2009	0.5	F	JUV	14

Name	Date of Birth	Age (years)	Sex	Category	Rank according CBI
Johan	20.12.1999	10.5	М	AD	1
Berta	25.3.1988	22.5	F	AD	2
Kleopatra	13.1.1993	17.5	F	AD	3
Nora	27.6.1999	11	F	AD	4
Faraa	30.10.2007	3	F	SUB	5
Diana	6.1.2003	7.5	F	AD	6
Eliška	6.10.1995	15	F	AD	7
Jiří	28.4.2009	1.25	Μ	SUB	8
Bedřiška	1.3.2009	1.25	F	SUB	9
Slávek	19.1.2009	1.5	Μ	SUB	10
Gabriela	8.3.2009	1.25	F	SUB	11
Laura	30.5.2009	1	F	JUV	12
Kuba	24.7.2010	0.08	М	JUV	13

S6 Table: Composition of herd Joined 2.

S7 Table: Composition of herd Joined 3.

Name	Date of Birth	Age (years)	Sex	Category	Rank according CBI
Johan	20.12.1999	11	М	AD	1
Berta	25.3.1988	23	F	AD	2
Faraa	30.10.2007	3.5	F	AD	3
Nora	27.6.1999	11.5	F	AD	4
Kleopatra	13.1.1993	18	F	AD	5
Diana	6.1.2003	8	F	AD	6
Eliška	6.10.1995	15.5	F	AD	7
Bedřiška	1.3.2009	2	F	SUB	8
Gabriela	8.3.2009	2	F	SUB	9
Joel	14.10.2010	0.5	Μ	JUV	10
Laura	30.5.2009	2	F	SUB	11
Kuba	24.7.2010	0.5	М	JUV	12
Doubravka	23.1.2011	0.08	F	JUV	13
Sofi	6.1.2011	0.09	F	JUV	14

5.3. The Weight of Rothschild Giraffe—Is It Really Well Known?

Markéta Gloneková, Karolína Brandlová, Magdalena Žáčková,

Barbora Dobiášová, Kateřina Pechrová, & Jaroslav Šimek

Zoo Biology

2016

Citation: Gloneková, M., Brandlová, K., Žáčková, M., Dobiášová, B., Pechrová, K., & Šimek, J. (2016). The weight of Rothschild giraffe—Is it really well known?. Zoo Biology.

RESEARCH ARTICLE

The Weight of Rothschild Giraffe—Is It Really Well Known?

Markéta Gloneková,¹ Karolína Brandlová,¹* Magdalena Žáčková,¹ Barbora Dobiášová,² Kateřina Pechrová,² and Jaroslav Šimek²

¹Faculty of Tropical AgriSciences, Czech University of Life Sciences Prague, Praha Suchdol, Czech Republic
²The Prague Zoological Garden, Prague 7, Czech Republic

Despite being regularly bred in zoos, giraffes remain a challenge, especially in terms of feeding. Assessment of factors influencing growth and weight changes during ontogeny, as well as analysis of weight fluctuations in adult individuals, may become a critical point in captive diet evaluation. Knowledge about weight is a crucial husbandry tool; however, such data are rarely acquired. Using a unique dataset from regularly weighed Rothschild giraffes (*Giraffa camelopardalis rothschildi*) from Prague zoo, we determined the growth functions of male and female giraffes and calculated weight gains during giraffe ontogeny. The mean weights of adult males and females were 1307 ± 52 and 835 ± 45 kg, respectively confirming the large overall dimensions of *G. c. rothschildi* in comparison with other giraffe subspecies. As the giraffe is a polygynous species showing considerable sexual dimorphism, we expected male calves to have larger first weights and faster growth during the most intensive period of maternal care. Growth rates and daily weight gains were higher in males than in females during the whole postnatal period. Males grew faster and longer than females. However, differences in weight between males and females appeared as late as after 1 year of age. The weight of adult males and non-pregnant adult females fluctuated significantly across seasons, being the highest during the autumn and winter months, respectively which may reflect the different effects of sexual activity and feeding ratios in males and females. Zoo Biol. XX:XX–XX, 2016. © 2016 Wiley Periodicals, Inc.

Keywords: growth function; weight gain; ungulate; Giraffa camelopardalis rothschildi; Baringo giraffe

INTRODUCTION

Knowledge of the growth and individual weight fluctuations of endangered species regularly bred in captivity can be a useful tool for both conservation and husbandry purposes. It may allow the assessment of the suitability of a feeding ratio [EEPs, 2006] as well as the social environment in the group [Alados and Escós, 1992]. Information about height and weight at certain ages can also be useful to assess the condition of the animals and detect anomalous growth in newborns, both in captivity and in the wild [Yerga et al., 2014] as well as during hand-rearing [EEPs, 2006], and to estimate weight for immobilization or other medication for animals.

Growth is a physiological process which begins at conception [Robbins and Robbins, 1979] and usually stops at maturity or soon after in most mammals [Kozłowski and Wiegert, 1987]. However, it can continue throughout the whole life [Robbins and Robbins, 1979; Pei, 1996], having important consequences for health, reproduction, and survival [Rodel et al., 2008]. Studies of the size of animals at birth, subsequent postnatal growth, and their characteristics are important for understanding the physiology, behavior, and ecology of animals [Elangovan et al., 2003; Krochmal and Sparks, 2007]. In polygynous species males and females exhibit widely divergent tactics in terms of growth in relation to reproduction, generally leading to marked sexual dimorphism in size [Ralls, 1977; Jarman, 1983]. Sons usually weight more and grow more

Grant sponsor: Czech University of Life Sciences Prague; grant numbers: CIGA 20135010, IGA FTA 20165017.

*Correspondence to: Karolína Brandlová, Faculty of Tropical Agri-Sciences, Czech University of Life Sciences Prague, Kamýcká 129, 165 21 Praha Suchdol, Czech Republic. E-mail: karolina@derbianus.cz

Received 14 February 2016; Revised 08 June 2016; Accepted 13 June 2016

DOI: 10.1002/zoo.21308 Published online XX Month Year in Wiley Online Library (wileyonlinelibrary.com). quickly than daughters due to maternal investment [Hewison and Gaillard, 1999], as maternal care differs between sexes in all species which are sexually dimorphic [Kovacs and Lavigne, 1986]. Males usually continue to grow after female growth has stopped [Georgiadis, 1985].

Data about the height and weight of giraffes are highly variable, females 3.5–4.7 m, 450–1180 kg; males 3.9–6 m, 800–1930 kg [Dorst et al., 1972; Hall-Martin, 1976; Estes, 1991; Kingdon, 2003], despite being based on very limited sources originating both from captivity [EEPs, 2006] and the wild [Wilson, 1969; Hall-Martin, 1976, 1977], with little consideration paid to the subspecies of giraffe. Different giraffe taxonomic units (hereafter named subspecies) have been recognized based on distribution range, coloration, and shape of spots, skull dimensions, and molecular ecology [Brown et al., 2007; Hassanin et al., 2007; Groves and Grubb, 2011]. However, it is not mentioned whether the discrepancy in documented giraffe weights could be attributed to subspecies.

There is a general consensus regarding the sexual dimorphism of giraffes in terms of weight; however, information about differentiation in growth patterns between males and females is missing. Bashaw [2003] specified that 2–3-year-old females are 88% the weight of males of the same age and Dagg and Foster [1976] hinted that size dimorphism begins to develop at about 1–2 years of age. The start of size differentiation between the sexes in dimorphic species may be connected with approaching sexual maturity and development of other features as horn growth, gonads development, coat color, and length changes as recorded in mountain goat [Côté et al., 1998], Bulgarian chamois [Massei et al., 1994], common eland, nyala, nile lechwe [Kingdon et al., 2013].

The weight of newborn giraffes recorded in captivity has been reported as between 55 [Dagg, 2014] and 64 kg [Reason and Laird, 2004]. Data for giraffes in the wild are sparse, with weights of 77 and 101 kg at birth reported [Wilson, 1969; Kingdon et al., 2013] and about 1.8 m high, ranging from 1.3 to 2.1 m [EEPs, 2006; Dagg, 2014]. Calves are reported to grow very rapidly during the first months of life, up to 23 cm in height per week [Dagg and Foster, 1976]; however, the mean increase in height has been documented to be about 15 cm per month during the first 6 months, with high inter-individual variability [Dagg and Foster, 1976] and 10 cm per month in Dvůr Králové during the first year of life [EEPs, 2006]. Much of this growth is in the neck region [Backhaus, 1961], as the rate of growth in the neck is similar in both genders and faster than the increase in body mass [Mitchell et al., 2013]. Growth slows down in the 2nd year of age [Dagg and Foster, 1976]. Males grow more quickly than females, reaching their adult height at 4-5 years [Dagg and Foster, 1976]. Hall-Martin [1977] estimated the weight of a giraffe's head and neck region as 250 kg, suggesting that it is considerably lighter than expected due to the existence of several adaptations.

Growth of ungulates is most intensive in calves and, in addition to sex [Lavigueur and Barrette, 1992], it may be influenced by other factors. Some factors can be connected with maternal characteristics, such as the age of the mother [Wright et al., 1975; Eyduran et al., 2008; Aktas et al., 2014], weight of the mother [Kojola, 1993; Birgersson and Ekvall, 1997], and parity [Côté and Festa-Bianchet, 2001; Mandal et al., 2003; Abegaz et al., 2011; Yiheyis et al., 2012]. The effect of heavy females producing heavy offspring has been documented in reindeer [Rognmo et al., 1983; Skogland, 1984], fallow deer [Birgersson and Ekvall, 1997], sheep [Burfening and Carpio, 1993], and cattle [Ali, 2014]. External factors, such as calving season [Yilmaz et al., 2007; Ismail et al., 2011], year of birth [Shahzad et al., 2010; Yilmaz et al., 2013; Hussain et al., 2014], quality of food [Yerga et al., 2014], time spent feeding [Lavigueur and Barrette, 1992], and habitat [Leberg et al., 1992] have also been shown to influence the weight and growth of animals.

The body mass growth pattern in mammals follows a non-linear sigmoidal curve [Zullinger et al., 1984], with a point of inflection at about one-third of the final weight [von Bertalanffy, 1957]. The inflection point of growth, marking its slow-down [Walford, 1946], usually occurs when the young/juveniles start to feed by themselves [Portier et al., 2000; Yerga et al., 2014].

The weight of an individual can also vary in adulthood. In females, the biggest weight gains, as well as the biggest weight losses, are usually connected with pregnancy and parturition [Russel et al., 1968; Thorne et al., 1976] but can also be caused by hormonal changes during estrus [Holand et al., 2005]. Adult males can lose weight during the breeding season [Yoccoz et al., 2002; Mysterud et al., 2003, 2005]. The weight of both males and females can differ according to season and weather, as well as different qualities of feeding ratios [DelGiudice et al., 1992; Festa-Bianchet et al., 1996; Langvatn et al., 1996; Weladji et al., 2002].

The aim of our study was to determine the growth curve of the endangered Rothschild giraffe, a subspecies most frequently bred in European zoos. Regarding the described sexual dimorphism in the giraffe, we aimed to analyze differences in first recorded weight, growth rate and the length of the growth period between males and females. We also analyzed factors connected with weight fluctuations in adult giraffes and assessed the influence of feeding ratios.

MATERIALS AND METHODS

Ethical Note

The weighing of giraffes was carried out regularly during their normal routine by an experienced keepers (including KP) responsible for the animals under the supervision of the head curators (JŠ, BD). The giraffes entered the weighing platform in the corridor while moving into the indoor stables. No specific permissions were required.

Studied Animals

Prague Zoo has a long tradition of Rothschild giraffe breeding and has invested in high quality stables, enclosures,

and equipment during the last decades. That is why a unique weighing system TONAVA VT6220 TM3000 (min. 20 kg, max. 3,000 kg, dc. 1 kg) has been installed in the giraffe corridor, enabling regular data collection. The giraffes were trained to walk through the corridor with the weighing platform when returning to the stable from the outdoor exhibit (summer) or from separation boxes (winter) and each individually adapted according to the needs of a specific giraffe.

The animals were kept in a temperate stable during winter months, while they spent most of the days in the outdoor enclosure during the warmer part of the year. They were fed ad libitum with hay and branches, with limited supplements of granulated food, fruit, and vegetables. Females at advanced stages of pregnancy and after parturition were separated and fed milk supplements. During the favorable season (April– October) fresh branches were provided and pasture allowed, and green alfalfa was fed. The green alfalfa was replaced mainly by alfalfa hay during the rest of the year.

For the purposes of this study, we considered a juvenile as a dependent calf under the age of 12 months, a sub adult as between the ages of 1 and 3 years and an adult 4 years or older [EEPs, 2006].

Data Collection

We collected weight data from 43 giraffes from September 2009 until December 2013. For each weight record we noted the date of birth of the animal, its age in months, its sex, its age category (juvenile, sub adult, adult), the weight of the mother, the age of the mother at the date of weighing, the identity of the mother (Kleopatra, Nora, Faraa, Diana, Eliška), the season of birth (spring, summer, autumn, winter), and the season of weighing (spring, summer, autumn, winter). Consequently, we evaluated what we call here the "first weight" of the calf. As the calves could not be weighed on the day of birth, we used the values at the earliest age the calf was weighed. The mean age of calves born during the study period (n = 12) at first weighing was 14 days (range 1–25); age did not differ among males and females (t = -0.05, df = 10, P > 0.05).

Growth Functions

We first used the whole dataset to create the growth curves for giraffes. During the period of data collection, we

did not obtain any complete true growth lines (data from an animal from birth to adulthood) as the weighing was performed during a limited time period (4 years). Therefore, we used the mean weights of different individuals at specific ages (0-240 months). We used the CADEMO software to calculate the parameters of the growth functions separately for males and females and to visualize the growth curves. As CADEMO requires no more than 100 points (weights at the specified age) to define the growth function, we used mean weights of females at 0-74 months (0-6 years) at intervals of one month, with a gap between 58 and 65 as data for these ages were missing, and 96-228 months (7-19 years) at intervals of 1 year (77 points in total). For males we used the mean weight every month up to the age of 170 months, with a gap between 29 and 121 months as data for these ages were missing (80 points in total).

CADEMO estimated parameters A, B, and C of the Bertalanffy growth function for males and females separately using the least square method. In addition, the program calculated confidence limits for the parameters, an estimation of the residual variance for a given sample size, within the confidence interval 0.05 (Table 1), and visualized the growth curves (Fig. 1).

$$y = \left(A + Be^{Cx}\right)^3$$

We than transformed the Bertalanffy growth function to obtain the asymptotic weight (W_{∞}) , the Bertalanffy weight gain constant (*K*) and the age at the inflection point (*X*₀).

$$W(\mathbf{x}) = W_{\infty} \left(1 - \mathrm{e}^{-K(\mathbf{X} - \mathbf{X}0)} \right)^3$$

Data Evaluation

The data were analyzed in Statistica StatSoft. For the first weight of the calves, as for the growth of calves up to 12 months of age, we used a GLM (General Linear Model) with the "identity of the mother" as a random factor. The final model for the first weight of the calf contained identity of the mother (random factor), sex, season of birth, age of mother, and weight of mother.

We calculated values for daily weight gains during the first 12 months, the most intensive growth period, during which the growth pattern was considered linear. We compared the growth ratio, weights, and daily weight gains

TABLE 1. Bertalanffy growth function parameters estimation (P < 0.05)

		Male $(s^2 = 1411.5860)$))		Female $(s^2 = 918.0580)$))
	Estimate	Minimum	Maximum	Estimate	Minimum	Maximum
A B C	11.0050 -5.7270 -0.0319	$10.9653 \\ -5.9894 \\ -0.0350$	$11.0448 \\ -5.4646 \\ -0.0289$	9.4916 -4.2806 -0.0338	$9.4170 \\ -4.4723 \\ -0.0364$	$9.5663 \\ -4.0890 \\ -0.0313$

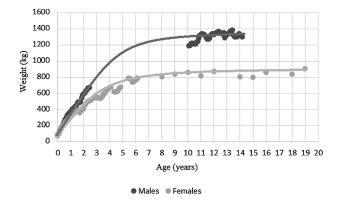


Fig. 1. Bertalanffy growth curves of male and female giraffe.

within the first 12 months between males and females and compared the mean weights of males and females at 0, 3, 6, 9, 12, 15, and 18 months of age using a *t*-test.

We used the known data for parturitions and considering pregnancy to be 460 days [EEPs, 2006], we gave all adult females during specific weighing occasions a value for "month of pregnancy." Data from the nine complete pregnancies which started and finished during the study period were used to create the pregnancy gain chart. We then used those data for further evaluations of pregnancies. The first recorded value in the "month of pregnancy = 1" was used to calculate the mean weight of non-pregnant females. We calculated the mean weight of those females before parturition, using the last weight recorded for a female before her calf was born. From those values we calculated the mean weight gain during pregnancy and the mean daily weight gain during pregnancy. Finally, we compared the difference between mean daily weight gain during the first and second half of pregnancy.

We also used a GLM to assess the influence of age and season on the weight of fully grown non-pregnant females (aged over 96 months). We excluded the oldest female (Berta) from this dataset as she was significantly older and lighter than other females and would violate the weight to age relationship.

We calculated the mean weight of the adult male and analyzed the factors influencing weight changes. We used a GLM to test the influence of age and season on the weight of the adult male.

RESULTS

In total we evaluated 2,184 records of weight from 9 adult giraffes (1 male and 8 females), 15 sub adult giraffes (6 males and 9 females), and 17 calves (6 males and 11 females).

Growth Functions

Parameters A, B, and C of the Bertalanffy growth function were calculated within a confidence interval of 0.05 (Table 1) and the growth curves were visualized for males

and females separately (Fig. 1). The asymptotic weight was 1332.82 kg for males and 855.10 kg for females, the Bertalanffy constant was 0.0269 kg/day for males and 0.0208 kg/day for females, and the age at the inflection point was 13.96 months for males and 8.94 months for females.

The First Recorded Weight

Twelve calves were born during the study period, the mean first recorded weight of the calves was 82.33 ± 7.17 kg (n = 12, range 71–93 kg). None of the tested factors influenced first weight (age of mother: F = 0.09, P = 0.812, weight of mother: F = 14.63, P = 0.163, sex: F = 9.79, P = 0.197, mother: F = 6.29, P = 0.289, season of birth: F = 1.48, P = 0.529).

Growth of Calves

None of the abovementioned factors influenced the weight of the calves at the age of 1 year. However, the growth patterns of males and females during the first year significantly differed (F = 103.37, P < 0.001), with males increasing in weight more rapidly than females (Fig. 2). The daily weight gain during the first year was significantly higher in males (0.87 ± 0.48 kg, n = 172) than in females (0.72 ± 0.43 kg, n = 307) (F = 12.28, P < 0.001), significantly decreasing in females and stable in males (Fig. 3). A significant difference in the mean weight between males and females was recorded in sub adult individuals at the age of 18 months (Table 2).

Adult Females

The mean weight of a female at conception was $808.67 \pm 53.91 \text{ kg}$ (range 718-903 kg), while the mean weight of a female before parturition was $972.22 \pm 40.10 \text{ kg}$

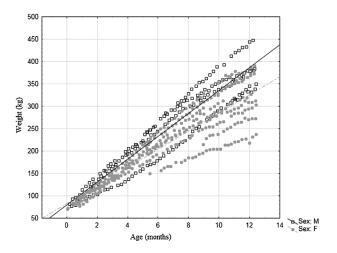


Fig. 2. Detailed visualization of increase in the mean weight of male (y = 79.9494 + 25.5083x, r = 0.9430, P < 0.001) and female (y = 83.2303 + 20.1725x, r = 0.9078, P < 0.001) giraffe calves up to the age of 1 year.

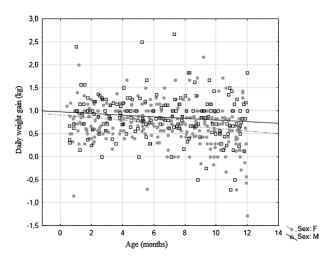


Fig. 3. Daily weigh gain decrease in male (y = 0.9804-0.0177x, r = -0.1245, P > 0.05) and female (y = 0.9087-0.0294x, r = -0.2314, P < 0.001) giraffe calves up to the age of 1 year.

(range 885–1026 kg) (Fig. 4). The mean weight gain during pregnancy was 163.56 ± 31.25 kg (range 114-222 kg), representing 14–30% of the females' weight at conception. The relative weight-gain during pregnancy significantly decreased in heavier females (r = -0.78, P < 0.05). The mean daily weight gain during pregnancy was 0.36 ± 0.08 kg and significantly differed in the first half of pregnancy (1st–7th month, 0.148 ± 0.237 kg) and the second half of pregnancy (8th–15th month, 0.548 ± 0.290 kg, t = -3.02, df = 14, P < 0.01). The mean weight loss after parturition was 111.89 ± 19.95 kg (range 82–150 kg). Neither pregnancy weight gain (r = -0.18, P > 0.05) nor post-partum weight loss (r = 0.15, P > 0.05) was related to the first weight of the calf.

The mean weight of a fully grown non-pregnant female was $835.15 \pm 45.82 \text{ kg}$ (range 740–922 kg). Despite weight fluctuations, the mean weight of females continually increased (F = 27.44, P < 0.01), and older females were, therefore, heavier. The weight of nonpregnant females was influenced by season (F = 17.322, P < 0.01), they were heavier during winter ($859.92 \pm 43.13 \text{ kg}$) and significantly lighter during autumn ($807.76 \pm 38.73 \text{ kg}$).

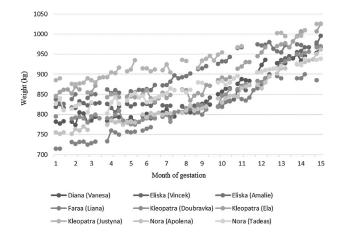


Fig. 4. Weight changes in the five adult females during nine pregnancies. Name of the mother is followed by name of the calf in parentheses.

Adult Male

The mean weight of the only adult male in the studied herd was 1307.77 ± 52.51 kg (range 1182-1391 kg) and was significantly influenced by season (F = 4.2, P < 0.01), with the highest mean weight recorded in autumn (1327.55 kg) and lowest in summer and spring (1294.37 and 1295.83 kg, respectively). Despite the large fluctuations (Fig. 5), the mean weight of the male continually increased (F = 149.7, P = < 0.001) up until the age of 170 months (the end of the study).

DISCUSSION

Subspecies, Captivity, or Technology?

Our study provides the first detailed and reliable information about the weight of the endangered Rothschild giraffe. The mean weights of our animals were generally 3–8% higher than those reported in other studies [EEPs, 2006; Dagg, 2014]. There are three possible explanations for this discrepancy, none of them mutually exclusive. First, Rothschild giraffes, as a distinct subspecies, may be heavier than other giraffe subspecies. This is supported by the fact that all published weights originate from other subspecies and we, therefore, do not have any comparative data for the

TABLE 2. Differences between mean weights of male and female giraffes, total n = 18 (seven males, nine females)

Males					Females			
Age (months)	n	Mean weight \pm SD (kg)	Range (min-max)	n	Mean weight \pm SD (kg)	Range (min-max)	t-test (df)	Р
0	4	86.25 ± 8.06	77–93	8	80.38 ± 6.32	71–90	1.39 (10)	0.194
3	4	147.00 ± 22.46	115-167	7	137.14 ± 8.67	127-153	1.064 (9)	0.315
6	4	238.00 ± 41.09	179-273	8	207.00 ± 25.66	158-242	-1.62(10)	0.134
9	4	320.75 ± 31.94	270-356	9	267.78 ± 40.73	195-328	-2.12(11)	0.057
12	5	376.80 ± 43.59	332-444	8	316.75 ± 55.80	218-375	2.037 (11)	0.066
15	5	416.80 ± 50.99	357-496	8	360.88 ± 54.77	268-422	1.836 (11)	0.093
18	6	478.00 ± 43.90	405-542	7	385.86 ± 59.56	299-473	2.785 (11)	0.018

6 Gloneková et al.

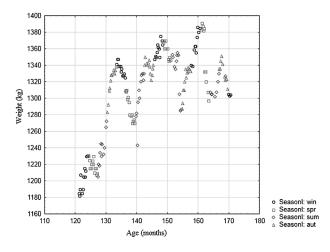


Fig. 5. Weight changes in the adult male Johan during different seasons of the year.

Rothschild giraffe, either from the wild or in captivity. Moreover, while assessing giraffe morphology, Groves and Grubb [2011] reported a remarkable morphocline extending from the smaller Southern giraffe taxa to the larger Northern ones. In their study, the camelopardalis taxonomic unit falling in the northern taxa includes the rothschildi specimens and shows considerably larger skull dimensions than other giraffe taxa, suggesting that the Rothschild giraffe belongs to the largest and, therefore, heaviest giraffe subspecies [Groves and Grubb, 2011]. Secondly, the larger body mass of our giraffes may be an artefact of captivity, for example, high quality nutrition [Kimura and Hamada, 1996; Crossley and del Mar Miguélez, 2001; O'Regan and Kitchener, 2005], in combination with a limited physical activity, especially during winter when access to the outdoor enclosure is restricted. This explanation is supported by the fact that the adult non-pregnant females in our study were significantly heavier during winter. However, the weights of captive giraffes from other subspecies are lower than those obtained in our study, which favors the previous explanation. The third explanation is connected to the origins of other published references on giraffe weight. We cannot exclude the possibility that the higher weights in our sample may have been obtained just due to better technology and a more controlled approach to weighing.

Giraffe Growth—the Weight and Height Relationship in the Context of Sexual Dimorphism

The mean first weight (during the first 2 weeks of life) of the calves in our study was slightly higher than weights of newborn giraffes from other studies in captivity, which ranged from 51 to 81 kg. This fits with the overall higher weights reported in our study. We did not find a significant difference between the first weights of males and females; however, males tended to be heavier.

Our results confirmed the observations of Dagg and Foster [1976], who stated, based on height measurements,

Zoo Biology

that males grow faster and that size dimorphism in giraffes begins to develop at about 1-2 years of age. In our study, males grew faster and a significant difference between males and females in terms of weight appeared between 15 and 18 months of age. The weight difference appears in the period when males enter puberty and the period of sexual maturity starts [Festa-Bianchet et al., 1996], which corresponds with the development of secondary sexual dimorphism in other ungulate species [Massei et al., 1994; Côté et al., 1998; Kingdon et al., 2013]. The age at the point of inflection was considerably higher in males than in females, showing longer and more intensive growth in males in the postnatal period. Our findings correspond with the described neck mass growth, which is reported to increase with age in both sexes. Female neck growth of wild giraffes stops at about 10 years of age, while males continue to allocate linearly in larger necks as they age [Simmons and Scheepers, 1996]. Despite the specific proportions of giraffes, the weight of the giraffe's long neck and its head is surprisingly low, and the rate of increase in neck length is similar until puberty in both genders [Mitchell et al., 2013], with growth in height corresponding with increasing body mass. Both sexes increased their weight also in adulthood.

Generally in dimorphic polygynous species, sexual dimorphism is characterized by higher weight and postnatal growth rate in males compared to females [Lee and Moss, 1986]. In many species, body size can strongly influence the reproductive success and survival of a male [McElligott et al., 2001; Preston et al., 2003]. In giraffes, larger males exhibit proportionately larger necks and heads, which are used both in intrasexual aggression and for gaining access to estrous females [Simmons and Scheepers, 1996]. In addition, bigger and especially taller males are more successful in feeding competition, being able to browse at the upper level of the canopy [Ginnett and Demment, 1999]. This positive correlation between body size and reproductive success in males may have led to differential maternal investment in offspring [Trivers and Willard, 1973].

The growth pattern which we reported highlights the importance of the nursing period for the pronounced growth of male offspring. Several studies have suggested that mothers invest more in male offspring through higher birth mass, provisions of more milk or later weaning, which leads to faster growth [Lee and Moss, 1986; Wolff, 1988; Birgersson and Ekvall, 1997; Landete-Castillejos et al., 2004]. Differences in the condition of young at the end of the period of maternal investment may endure into adulthood [Trivers and Willard, 1973]. Growth rates could be positively correlated with suckling rate in calves [Lavigueur and Barrette, 1992]; however, differences in maternal investment in males and females in the form of nursing were not found in giraffe [Gloneková et al., 2016]. Our findings therefore suggest that as the significant difference between the male and female weights appears at the time of weaning (15-18 months), the intake of solid food may play more important role for the growth rates.

Feeding or Sex? The Influence of Season on Giraffe Weight

Of all the external factors tested only season influenced the weight of adult animals, but not the weight of calves. Moreover, the results differed for the breeding male, which was significantly heavier during the autumn and summer months, and for non-pregnant adult females, which were heavier during the winter. The feeding ratio and husbandry system in our study differed between summer and winter. The winter feeding ratio contained alfalfa hay, which is rich in nutrients, and access to the outdoor enclosure was restricted, suggesting that the giraffes moved less than during the summer months. This may be reflected in the weight increase in females during the winter months. Wild giraffes lose condition as the quality of their diet declines during the dry season [Hall-Martin, 1976]. As predicted [Russel et al., 1968; Thorne et al., 1976; Hewison and Gaillard, 1999], the weight of adult females was mostly affected by pregnancy. The first weight of a calf made up in average 54% of the weight gain during pregnancy and was highly variable (37-81%). While older females tended to be heavier, they apparently gained proportionally less weight during pregnancy than the younger females. However, our sample is rather small to make any general conclusions.

The weight changes in the only adult male should be interpreted with caution, as they may reflect specific features of an individual rather than a general situation. However, we can discuss why the weight changes in the male did not reflect the changes in the feeding ratio and husbandry in the same way as they did in females. Given that eight out of the 12 births of calves that occurred during our study occurred between January and June, and that giraffe females come into estrus usually 2 months after parturition, the weight changes in the male may reflect its interest in females in estrus, which occurs mainly during the spring and summer months. A similar pattern of seasonal weight loss was reported in moose [Franzmann et al., 1978] and in other ungulates [Mitchell et al., 1976; Deutsch et al., 1990; Yoccoz et al., 2002; Mysterud et al., 2003; Mysterud et al., 2005]. Estrus may also influence the weight of females, as reported in reindeer where females lose body mass [Holand et al., 2005]; however, we did not have detailed information about estrus in specific females to assess these changes.

In contrast with adults, season did not affect the first weight of calves. We expected that the weight of calves would reflect either the season [Yilmaz et al., 2007; Ismail et al., 2011] or the weight of the mother, due to the accessibility of resources both for the calf and for the female. Giraffe breeding is not driven by seasonality in most localities, but we might expect that in areas with strong differences between dry and rainy seasons an influence would appear. Although in some ungulates, older mothers produce heavier offspring than younger females [Wright et al., 1975; Wilson, 1987; Duguma et al., 2002; Matika et al., 2003] we did not find any effect of maternal age on the body mass of calves. Similar results were reported in mountain goats [Côté and Festa-Bianchet, 2001]. It is also possible that a more important factor than age is the parity of the mother. We could not evaluate the influence of parity in our study as only one primiparous female was included. The absence of an influence of internal factors on calf first weight, weight of the mother, and age of the mother, may be explained by our low sample size and the generally stable conditions in captivity, where energy intake does not represent the limiting factor. The kinds of trade-offs that are made with respect to parental investment (e.g., males vs. females) may therefore not be relevant.

CONCLUSIONS

The Rothschild giraffe may belong to the heaviest giraffe subspecies in accordance with its larger skull dimensions. Sexual dimorphism with respect to giraffe weight develops gradually through the postnatal period, showing higher postnatal weight gains in male compared to female calves. The significant difference between the weight of males and females appears at 18 months of age. In addition to this, males continue to increase their weight longer than females. Season influences the weight of adult giraffes, most likely reflecting the husbandry system and feeding in females and sexual activity in males.

ACKNOWLEDGMENTS

We would like to acknowledge Prague zoo management for their support of the study. We are also grateful to Jindra Kotrbáčková, Radim Kotrba, Marek Pavlíček, Marie Pavlíčková, and Anna Fořtová.

REFERENCES

- Abegaz S, Hegde B, Taye M. 2011. Growth and physical body characteristics of Gumuz sheep under traditional management systems in Amhara Regional State, Ethiopia. Livestock Res Rural Dev 23.
- Aktas AH, Ankarali B, Halici I, et al. 2014. Growth traits and survival rates of Akkaraman lambs in breeder flocks in Konya Province. Turk J Vet Anim Sci 38:40–45.
- Alados CL, Escós JM. 1992. The determinants of social status and the effect of female rank on reproductive success in Dama and Cuvier's gazelles. Ethol Ecol Evol 4:151–164.
- Ali I. 2014. Impact of genetic and non-genetic factors on birth weight of crossbred red angus and simmental with local cattle in Sudan. The 5th annual conference—Agricultural and veterinary research—February 2014.
- Backhaus D. 1961. Beobachtungen an Giraffen in zoologischen Gaerten und freier Wildbahn. Bruxelles: Institut des Parcs Nationaux du Congo et du Ruanda-Urundi. p 202.
- Bashaw MJ. 2003. Social behavior and communication in a herd of captive giraffe. [dissertation]. Georgia Institute of Technology.
- Birgersson B, Ekvall K. 1997. Early growth in male and female fallow deer fawns. Behav Ecol 8:493–499.
- Brown D, Brenneman R, Koepfli K-P, et al. 2007. Extensive population genetic structure in the giraffe. BMC Biol 5:57.
- Burfening PJ, Carpio MP. 1993. Genetic and environmental factors affecting growth rate and survival of Junin sheep in the central highlands of Peru. Small Ruminant Res 11:275–287.
- Côté DS, Festa-Bianchet M. 2001. Birthdate, mass and survival in mountain goat kids: effects of maternal characteristics and forage quality. Oecologia 127:230–238.

8 Gloneková et al.

Côté DS, Festa-Bianchet M, Smith KG. 1998. Horn growth in mountain goats (*Oreamnos americanus*). J Mammal 79:406–414.

Crossley DA, del Mar Miguélez M. 2001. Skull size and cheek-tooth length

- in wild-caught and captive-bred chinchillas. Arch Oral Biol 46:919–928. Dagg AI. 2014. Giraffe: Biology, behaviour and conservation. Cambridge:
- Cambridge University Press. p 247. Dagg AI, Foster JB. 1976. The giraffe: its biology, behavior, and ecology. New York: Van Nostrand Reinhold Co. p 210.
- DelGiudice GD, Mech LD, Kunkel KE, Gese EM, Seal US. 1992. Seasonal patterns of weight, hematology, and serum characteristics of free-ranging female white-tailed deer in Minnesota. Can J Zool 70: 974–983.
- Deutsch CJ, Haley MP, Le Boeuf BJ. 1990. Reproductive effort of male northern elephant seals: estimates from mass loss. Can J Zool 68: 2580–2593.
- Dorst J, Dandelot P, Favarger S. 1972. Guide des grands mammifères d'Afrique. Neuchâtel, Paris: Delachaux & Niestlé. p 286.
- Duguma G, Schoeman S, Cloete S, Jordan G. 2002. The influence of nongenetic factors on early growth traits in the Tygerhoek Merino lambs. Ethiop J Anim Prod 2:127–141.
- EEPs EG. 2006. EAZA Husbandry and Management Guidelines for *Giraffa* camelopardalis. Arnhem: Burgers' Zoo.
- Elangovan V, Priya EYS, Raghuram H, Marimuthu G. 2003. Postnatal development in the Indian short-nosed fruit bat *Cynopterus sphinx*: growth rate and age estimation. Acta Chiropt 5:107–116.
- Estes RD. 1991. The behavior guide to african mammals: including hoofed mammals, carnivores, primates. Los Angeles: University of California Press.
- Eyduran E, Karakus K, Keskin S, Cengiz F. 2008. Determination of factors influencing birth weight using regression tree (RT) method. J Appl Anim Res 34:109–112.
- Festa-Bianchet M, King WJ, Jorgenson JT, Smith KG, Wishart WD. 1996. The development of sexual dimorphism: seasonal and lifetime mass changes in bighorn sheep. Can J Zool 74:330–342.
- Franzmann AW, LeResche RE, Rausch RA, Oldemeyer JL. 1978. Alaskan moose measurements and weights and measurement-weight relationships. Can J Zool 56:298–306.
- Georgiadis N. 1985. Growth patterns, sexual dimorphism and reproduction in African ruminants. Afr J Ecol 23:75–87.
- Ginnett TF, Demment MW. 1999. Sexual segregation by Masai giraffes at two spatial scales. Afr J Ecol 37:93–106.
- Gloneková M, Brandlová K, Pluháček J. 2016. Stealing milk by young and reciprocal mothers: high incidence of allonursing in giraffes, *Giraffa camelopardalis*. Anim Behav 113:113–123.
- Groves C, Grubb P. 2011. Ungulate Taxonomy. Baltimore: Johns Hopkins University Press.
- Hall-Martin AJ. 1976. Dentition and age determination of the giraffe *Giraffa* camelopardalis. J Zool 180:263–289.
- Hall-Martin AJ. 1977. Giraffe weight estimation using dissected leg weight and body measurements. J Wildl Manag 41:740–745.
- Hassanin A, Ropiquet A, Gourmand A-L, Chardonnet B, Rigoulet J. 2007. Mitochondrial DNA variability in *Giraffa camelopardalis*: consequences for taxonomy, phylogeography and conservation of giraffes in West and central Africa. C R Biol 330:265–274.
- Hewison AJM, Gaillard J-M. 1999. Successful sons or advantaged daughters? The Trivers-Willard model and sex-biased maternal investment in ungulates. Trends Ecol Evol 14:229–234.
- Holand Ø, Weladji RB, Røed KH, et al. 2005. Male age structure influences females' mass change during rut in a polygynous ungulate: the reindeer (*Rangifer tarandus*). Behav Ecol Sociobiol 59:682–688.
- Hussain A, Akhtar P, Ali S, et al. 2014. Genetic analysis of post-weaning growth traits of Thalli sheep under tropical conditions. Trop Anim Health Pro 46:1527–1531.
- Ismail A, Yousif I, Fadlelmoula A. 2011. Phenotypic variations in birth and body weights of the sudanese desert goats. Livest Res Rural Dev 23:1.
- Jarman P. 1983. Mating system and sexual dimorphism in large terrestrial, mammalian herbivores. Biol Rev 58:485–520.
- Kimura T, Hamada Y. 1996. Growth of wild and laboratory born chimpanzees. Primates 37:237–251.
- Kingdon J. 2003. The kingdon field guide to African mammals. London: Helm.
- Kingdon J, Happold D, Butynski T, et al. 2013. Mammals of Africa. London: Bloomsbury Publishing.

- Kojola I. 1993. Early maternal investment and growth in reindeer. Can J Zool 71:753–758.
- Kovacs KM, Lavigne DM. 1986. Maternal investment and neonatal growth in phocid seals. J Anim Ecol 55:1035–1051.
- Kozłowski J, Wiegert RG. 1987. Optimal age and size at maturity in annuals and perennials with determinate growth. Evol Ecol 1:231–244.
- Krochmal AR, Sparks DW. 2007. Timing of birth and estimation of age of juvenile myotis septentrionalis and myotis lucifugus in West-Central indiana. J Mammal 88:649–656.
- Landete-Castillejos T, García A, López-Serrano FR, Gallego L. 2004. Maternal quality and differences in milk production and composition for male and female Iberian red deer calves (*Cervus elaphus hispanicus*). Behav Ecol Sociobiol 57:267–274.
- Langvatn R, Albon SD, Burkey T, Clutton-Brock TH. 1996. Climate, plant phenology and variation in age of first reproduction in a temperate herbivore. J Anim Ecol 65:653–670.
- Lavigueur L, Barrette C. 1992. Suckling, weaning, and growth in captive woodland caribou. Can J Zool 70:1753–1766.
- Leberg P, Smith MH, Brisbin IL. 1992. Influence of sex, habitat, and genotype on the growth patterns of white-tailed deer. In: Brown RD, editor. The biology of deer. New York, NY: Springer New York. p 343–350.
- Lee PC, Moss CJ. 1986. Early maternal investment in male and female African elephant calves. Behav Ecol Sociobiol 18:353–361.
- Mandal A, Pant KP, Nandy DK, Rout PK, Roy R. 2003. Genetic analysis of growth traits in muzaffarnagari sheep. Trop Anim Health Pro 35:271–284.
- Massei G, Randi E, Genov P. 1994. The dynamics of the horn growth in Bulgarian chamois *Rupicapra rupicapra balcanica*. Acta Theriol 39:195–199.
- Matika O, van Wyk JB, Erasmus GJ, Baker RL. 2003. A description of growth, carcass and reproductive traits of Sabi sheep in Zimbabwe. Small Ruminant Res 48:119–126.
- McElligott GA, Gammell PM, Harty CH, et al. 2001. Sexual size dimorphism in fallow deer (*Dama dama*): do larger, heavier males gain greater mating success? Behav Ecol Sociobiol 49:266–272.
- Mitchell B, McCowan D, Nicholson I. 1976. Annual cycles of body weight and condition in Scottish red deer, *Cervus elaphus*. J Zool 180:107–127.
- Mitchell G, Roberts D, van Sittert S, Skinner JD. 2013. Growth patterns and masses of the heads and necks of male and female giraffes. J Zool 290:49–57.
- Mysterud A, Holand, Oslash, et al. 2003. Effects of age, density and sex ratio on reproductive effort in male reindeer (*Rangifer tarandus*). J Zool 261:341–344.
- Mysterud A, Solberg EJ, Yoccoz NG. 2005. Ageing and reproductive effort in male moose under variable levels of intrasexual competition. J Anim Ecol 74:742–754.
- O'Regan HJ, Kitchener AC. 2005. The effects of captivity on the morphology of captive, domesticated and feral mammals. Mammal Rev 35:215–230.
- Pei K. 1996. Post-natal growth of the formosan reeves' muntjac *Muntiacus* reevesi micrurus. Zool Stud 35:111–117.
- Portier C, Duncan P, Gaillard J-M, Guillon N, Sempéré AJ. 2000. Growth of European roe deer: patterns and rates. Acta Theriol 45:87–94.
- Preston B, Stevenson I, Pemberton J, Coltman D, Wilson K. 2003. Overt and covert competition in a promiscuous mammal: the importance of weaponry and testes size to male reproductive success. Proc R Soc Lond B Biol Sci 270:633–640.
- Ralls K. 1977. Sexual dimorphism in mammals: avian models and unanswered questions. Am Nat 111:917–938.
- Reason R, Laird E. 2004. Weight gain and growth in captive juvenile giraffes. Animal Keepers Forum 31:106–109 in EEPs EG. 2006. EAZA Husbandry and Management Guidelines for Giraffa camelopardalis. Arnhem: Burgers' Zoo.
- Robbins CT, Robbins BL. 1979. Fetal and neonatal growth patterns and maternal reproductive effort in ungulates and subungulates. Am Nat 114:101–116.
- Rodel HG, Prager G, Stefanski V, von Holst D, Hudson R. 2008. Separating maternal and litter-size effects on early postnatal growth in two species of altricial small mammals. Physiol Behav 93:826–834.
- Rognmo A, Markussen KA, Jacobsen E, Grav HJ, Blix AS. 1983. Effects of improved nutrition in pregnant reindeer on milk quality, calf birth weight, growth, and mortality. Rangifer 3:10–18.
- Russel AJF, Gunn RG, Doney JM. 1968. Components of weight loss in pregnant hill ewes during winter. Anim Sci 10:43–51.
- Shahzad F, Yaqoob M, Younas M, et al. 2010. Factors affecting the birth weight of Cholistani cattle calves. Pak Vet J 30:247–248.

The Weight of Rothschild Giraffe 9

- Simmons RE, Scheepers L. 1996. Winning by a neck: sexual selection in the evolution of giraffe. Am Nat 148:771–786.
- Skogland T. 1984. The effects of food and maternal conditions in fetal growth and size in wild reindeer. Rangifer 4:39–46.
- Thorne ET, Dean RE, Hepworth WG. 1976. Nutrition during gestation in relation to successful reproduction in elk. J Wildlife Manage 40: 330–335.
- Trivers RL, Willard DE. 1973. Natural selection of parental ability to vary sex ratio of offspring. Science 179:90–92.
- von Bertalanffy L. 1957. Quantitative laws in metabolism and growth. Q Rev Biol 32:217–231.
- Walford LA. 1946. A new graphic method of describing the growth of animals. Biol Bullet 90:141–147.
- Weladji RB, Klein DR, Holand Ø, Mysterud A. 2002. Comparative response of Rangifer tarandus and other northern ungulates to climatic variability. Rangifer 22:33–50.
- Wilson RT. 1987. Livestock production in central Mali: environmental factors affecting weight in traditionally managed goats and sheep. Anim Sci 45:223–232.
- Wilson VJ. 1969. The large mammals of the matopos national park. national museums of southern rhodesia. Arnoldia 4:1–32.

- Wolff JO. 1988. Maternal investment and sex ratio adjustment in American bison calves. Behav Ecol Sociobiol 23:127–133.
- Wright LA, Thrift F, Dutt R. 1975. Influence of ewe age on productive characters of Southdown sheep. J Anim Sci 41:517–521.
- Yerga J, Calzada J, Manteca X, Vargas A, Rivas A. 2014. Early development and growth in captive-born Iberian lynx (*Lynx pardinus*). Zoo Biol 33:381–387.
- Yiheyis A, Tegegn F, Melekot M, Taye M. 2012. Pre-weaning growth performance of Sekota sheep breed in Waghimra zone, Ethiopia. Online J Anim Feed Res 2:340–343.
- Yilmaz I, Eyduran E, Kaygisiz A. 2013. Determination of non-genetic factors influencing birth weight using regression tree method in brownswiss cattle. Can J App Sci 1:382–387.
- Yilmaz O, Denk H, Bayram D. 2007. Effects of lambing season, sex and birth type on growth performance in Norduz lambs. Small Ruminant Res 68:336–339.
- Yoccoz NG, Mysterud A, Langvatn R, Stenseth NC. 2002. Age- and density-dependent reproductive effort in male red deer. Proc Biol Sci 269:1523–1528.
- Zullinger EM, Ricklefs RE, Redford KH, Mace GM. 1984. Fitting sigmoidal equations to mammalian growth curves. J Mammal 65:607–636.

5.4. Giraffe nursing behaviour reflects environmental conditions

Markéta Gloneková, Pavla Jůnková Vymyslická, Magdalena Žáčková, & Karolína Brandlová

Submitted to Behaviour after Major Revision

- 1 Giraffe nursing behaviour reflects environmental conditions
- 2 Short title: Influence of environment on giraffe nursing
- 3
- 4 Markéta Gloneková^a, Pavla Jůnková Vymyslická^a, Magdalena
- 5 Žáčková^a & Karolína Brandlová^{a*}

- 7 ^a Faculty of Tropical AgriSciences, Czech University of Life
- 8 Sciences Prague, Kamýcká 129, 165 21 Prague 6 Suchdol, Czech
- 9 Republic
- 10
- 11 *Corresponding author's e-mail address: karolina@derbianus.cz

12 ABSTRACT

13	Nursing behaviour is one component of a mammalian life history
14	strategy that demonstrates context-dependent flexibility within
15	species. Wild giraffes live in groups where individuals are often far
16	apart, and their calves are mostly considered "hiders". In the zoo,
17	giraffes are kept in enclosures with limited space, abundant food
18	resources and without predators. Allonursing was reported mostly
19	from captivity and explained by milk-theft and reciprocity in giraffes.
20	We aimed to analyse which factor (food intake, presence of
21	predators, population density) can explain the difference in nursing
22	behaviour of giraffes between the two environments. We observed
23	seven and four female-calf pairs in a fenced Bandia reserve, Senegal,
24	and in the Prague zoo, Czech Republic, respectively. Nursing bouts,
25	which were less frequent and longer in the reserve, were likely to
26	reflect anti-predator behaviour and the distribution of food resources.
27	Calves in the zoo were more successful in nursing solicitations, as
28	females in the reserve were more selective for nursing times and
29	locations, either due to food intake or presence of predators.
30	Allonursing occurred more frequently in the zoo which can be
31	attributed by higher population density and unlimited food intake
32	there.
33	
34	Key words: Giraffa camelopardalis, nursing, suckling, allonursing,

35 milk-theft, hider

1. Introduction

37	Wild and captive behavioural comparisons provide opportunities to
38	assess the influence of proximate factors, helping to understand the
39	behavioural plasticity of species (Komers, 1997). This is especially
40	interesting in the case of nursing behaviour belonging among the
41	most energetically costly parts of parental investment (Clutton-
42	Brock, 1991), and requiring well-balanced trade-offs in terms of
43	resource partitioning. From an evolutionary point of view, a species'
44	life history and specific adaptations influence the suckling behaviour
45	(Ralls et al., 1987). These ultimate factors, in response to the
46	availability of resources and presence of predators, formed the
47	"hiding" or "following" rearing strategies, which influence nursing
48	frequency and duration (Lent, 1974). "Hiding" calves are only nursed
49	a few times a day with longer suckling bouts, as in roe deer,
50	Capreolus capreolus, nursing for 20 – 40 min (Rosenblatt et al.,
51	1985), while "following" calves may suckle more often with shorter
52	bouts, as in caribou, Rangifer tarandus, nursing 50 s only, 30 times
53	per day (Parker et al., 1990).
54	The general nursing pattern is influenced by proximate
55	factors, which comprise current social and environmental conditions.
56	These conditions differ considerably between wild and captive
57	populations, and include food intake, presence of predators and
58	actual population density (Therrien et al., 2008).
59	Animals face decisions on how to allocate all activities to
60	ensure their survival and fitness (Illius et al., 2002). Optimal time
61	allocation for foraging behaviour may be constrained by many
62	factors, forcing animals to adopt compromises to meet their daily
63	energetic needs (Hamel & Côté, 2008). Wild ungulates, including

64 giraffes, spend quite a large part of the day feeding themselves

65 (Pellew, 1984a, 1984b). Adult giraffes spend approximately half of

66 the 24-hour-day feeding (Pellew, 1984a).

To compensate for high energy expenditures, lactating 67 68 females are expected to modify their foraging behaviour to increase 69 nutrient intake (Hanwell & Peaker, 1977; Bunnell & Gillingham, 70 1985; Ruckstuhl & Festa-Bianchet, 1998), which can be achieved by 71 foraging even longer (Shipley et al., 1994). However, lactating 72 females face a fundamental trade-off between foraging, vigilance 73 (Illius & Fitzgibbon, 1994; Cowlishaw et al., 2004) and nursing 74 (Rachlow & Bowyer, 1998; Toïgo, 1999; Hamel & Côté, 2008; 75 Pluháček et al., 2010). High population density may help individuals 76 to decrease time spent on vigilance, however it also belong to one of 77 the factors explaining existence of allonursing, nursing of non-filial 78 offspring (Packer et al., 1992). Under high population densities, so 79 called "milk-theft" belongs among the most represented hypotheses 80 explaining allonursing, usually connected with suckling in parallel 81 position which prevent calf's identification by the nursing female 82 (Brandlová et al. 2013; Gloneková et al., 2016). 83 Giraffe calves have been described both as "followers" 84 (Kitchen, 1977; Horwich et al., 1983) and "hiders" (Langman, 1977). Ralls et al. (1986) ranked the giraffe in an "intermediate" cluster, 85 suggesting their ability to react to changing environmental 86 conditions. The nursing duration in giraffes is highly variable (4 s to 87 88 360 s; Langman, 1977; Pratt and Anderson, 1979; Nakamichi et al., 89 2015) and the reason for this is unknown. Giraffe calves are born 90 year round (Bercovitch & Berry, 2010). Females typically give birth 91 to one calf and rarely have twins (Foster & Dagg, 1972). Wild

92	females leave the herd before parturition and usually give birth alone
93	(Estes, 1991). A week or two after parturition, the calf mostly hides
94	and the mother feeds apart, with nursing occurring several times a
95	day (Langman, 1977). Later the mother and calf join other females
96	with offspring (Pratt & Anderson, 1979). Calves of similar age form
97	nurseries, guarded by one female, while the other mothers are feeding
98	(Pratt & Anderson, 1979). Giraffe mothers in Bandia reserve spent
99	more than 60% of time accompanied by the filial calf (Malyjurková
100	et al., 2014).
101	Captive giraffes are also typically separated before
102	parturition and give birth alone (EAZA Giraffe EEPs, 2006). The
103	time when they return to the herd depends on husbandry management
104	decisions. Nurseries are less obvious as the space is limited, food
105	provided, and females are constantly associated with the calf (Greene
106	et al., 2006). In captivity, the time spent feeding is shorter (Veasey et
107	al., 1996), and the feeding pattern is markedly changed (Baxter &
108	Plowman, 2001). Allonursing was recorded in giraffes more
109	frequently in captivity (Gloneková et al., 2016) than in the wild (Pratt
110	& Anderson, 1979). This pattern of allonursing occurrence
111	corresponds with other "hiders", such as the common eland
112	Taurotragus oryx (Hejcmanová et al., 2011) and species with an
113	"intermediate" strategy such as the camel Camelus bactrianus
114	(Brandlová et al., 2013). Explanations for allonursing in giraffes are
115	variable, oscillating between reciprocal help among females sharing
116	nursing duties in nurseries and the milk-theft theory (Gloneková et
117	al., 2016).
118	We aimed to examine the differences in nursing behaviour of

119 giraffes in the reserve and in the zoo in an attempt to assess the

120	plasticity of giraffe nursing behaviour with specific regard to food
121	intake, presence of predators and population density. We assumed
122	that if food intake is the factor influencing nursing behaviour than the
123	rejection of nursing will be more frequent in the reserve than in
124	captivity, as captive giraffes have ad libitum food intake. We further
125	assumed that the difference in nursing behaviour is caused by the
126	presence of predators. In this case giraffes in the reserve nurse less
127	frequent and longer than the giraffes in the zoo, and females in the
128	reserve are more vigilant, meaning that they observe their
129	surroundings while nursing and are selective for nursing times and
130	locations. The last we suppose the influence of current population
131	density will lead to lower vigilance in the zoo than in the reserve but
132	will be connected with more opportunities for allonursing.
133	
134	2. Materials and methods
134 135	2. Materials and methods2.1. Study area
135	2.1. Study area
135 136	2.1. Study area In Senegal, introduced Cape giraffes (Giraffa camelopardalis
135 136 137	2.1. Study areaIn Senegal, introduced Cape giraffes (<i>Giraffa camelopardalis giraffa</i>) were observed in the Bandia reserve, a fenced area run for
135 136 137 138	2.1. Study areaIn Senegal, introduced Cape giraffes (<i>Giraffa camelopardalis</i> giraffa) were observed in the Bandia reserve, a fenced area run for the purpose of safari-tourism which contributes to the protection of
135 136 137 138 139	2.1. Study areaIn Senegal, introduced Cape giraffes (<i>Giraffa camelopardalis giraffa</i>) were observed in the Bandia reserve, a fenced area run for the purpose of safari-tourism which contributes to the protection of the environment and wildlife conservation at the same time.
135 136 137 138 139 140	 2.1. Study area In Senegal, introduced Cape giraffes (<i>Giraffa camelopardalis giraffa</i>) were observed in the Bandia reserve, a fenced area run for the purpose of safari-tourism which contributes to the protection of the environment and wildlife conservation at the same time. Encompassing an area of approximately 3500 ha, the reserve was
135 136 137 138 139 140 141	 2.1. Study area In Senegal, introduced Cape giraffes (<i>Giraffa camelopardalis</i> giraffa) were observed in the Bandia reserve, a fenced area run for the purpose of safari-tourism which contributes to the protection of the environment and wildlife conservation at the same time. Encompassing an area of approximately 3500 ha, the reserve was created on the southwest boundary of the 'Classified Forest Bandia'
135 136 137 138 139 140 141 142	 2.1. Study area In Senegal, introduced Cape giraffes (<i>Giraffa camelopardalis</i> giraffa) were observed in the Bandia reserve, a fenced area run for the purpose of safari-tourism which contributes to the protection of the environment and wildlife conservation at the same time. Encompassing an area of approximately 3500 ha, the reserve was created on the southwest boundary of the 'Classified Forest Bandia' by the Society for Protection of Environment and Fauna in Senegal
135 136 137 138 139 140 141 142 143	 2.1. Study area In Senegal, introduced Cape giraffes (<i>Giraffa camelopardalis giraffa</i>) were observed in the Bandia reserve, a fenced area run for the purpose of safari-tourism which contributes to the protection of the environment and wildlife conservation at the same time. Encompassing an area of approximately 3500 ha, the reserve was created on the southwest boundary of the 'Classified Forest Bandia' by the Society for Protection of Environment and Fauna in Senegal (SPEFS) in 1990 (Nežerková et al., 2004). Based on phytogeography,
135 136 137 138 139 140 141 142 143 144	 2.1. Study area In Senegal, introduced Cape giraffes (<i>Giraffa camelopardalis giraffa</i>) were observed in the Bandia reserve, a fenced area run for the purpose of safari-tourism which contributes to the protection of the environment and wildlife conservation at the same time. Encompassing an area of approximately 3500 ha, the reserve was created on the southwest boundary of the 'Classified Forest Bandia' by the Society for Protection of Environment and Fauna in Senegal (SPEFS) in 1990 (Nežerková et al., 2004). Based on phytogeography, the reserve belongs to the Sudan-Sahelian area (Antonínová et al.,

148	al., 2010), primarily Acacia seyal (Antonínová et al., 2004), which
149	are the main nutrition source for giraffes. Two distinguished seasons
150	characterise the climate: the dry season (from November to June) and
151	the rainy season (from July to October) (White, 1983; Lawesson,
152	1995). Fauna in the Bandia reserve encompasses originally
153	Senegalese species, such as African buffalo (Syncerus caffer
154	brachyceros), roan antelope (Hippotragus equinus koba) and
155	Western Derby eland (Taurotragus derbianus derbianus), as well as
156	animals introduced from South Africa, as common eland
157	(Taurotragus oryx oryx), impala (Aepyceros melampus), greater kudu
158	(Tragelaphus strepsiceros), and giraffes (Giraffa camelopardalis
159	giraffe) (Al-Ogoumrabe, 2002). Predators are represented by golden
160	jackal (Canis aureus), and spotted hyenas (Crocuta crocuta) which
161	may incidentally enter the reserve.
162	A captive herd of Rothschild's giraffes (Giraffa
163	camelopardalis rothschildi) was observed in the Prague Zoo, where
164	all giraffes were kept in a temperate stable during most of the winter
165	months. The giraffes spent most warm days in outdoor enclosure (2
166	ha), sharing the space with other species including common eland
167	(Taurotragus oryx spp.), addax (Adax nasomaculatus), beisa oryx
168	(Oryx beisa), red lechwe (Kobus leche cafuensis) and Grevy's zebra
169	(Equus grevyi). Giraffes were fed ad libitum with alfalfa hay and
170	with limited amounts of branches and supplements of granulated
171	food, fruit, and vegetables.
172	
173	2.2. Studied animals
174	In the Bandia reserve, seven females with one calf each from a total

175 of 28 giraffes present in the reserve, whose ancestors were introduced

176 from South Africa in 1997, were observed during the dry season. The 177 spacious area of the reserve enables giraffes to behave naturally, thus 178 breeding occurs non-seasonally, females leave the herd for 179 parturition and births occur without human intervention. Following 180 the reserve's requirements, all observations were conducted from a vehicle. During the first week of observations, each individual was 181 182 identified according to the unique skin pattern, body size, shape of 183 the horns, shape of the hooves, and sex (Estes, 1991). Photographs 184 of each giraffe were taken from both sides, and ID cards were created 185 to facilitate the identification. Mother-calf dyads were identified by 186 maternal behaviour, particularly nursing. 187 In Prague zoo, we observed four females with one calf each 188 (from a total of 13 giraffes present in the enclosure). Females at 189 advanced stages of pregnancy, during parturition and shortly after 190 parturition were separated and fed with milk supplements. All calves 191 in the herd were sired by the same bull, making them half-siblings to 192 one another. Giraffes were identified individually as above. 193 For our study, giraffes were considered calves up to the age 194 of about 18 months, when they generally stop suckling and leave 195 their mother (Pellew, 1984a). Calves of various ages were present in 196 both types of environments. While in the zoo exact data of calf ages 197 were known, in the reserve we were unable to determine that, we only divided them into smaller ones and bigger ones for better 198 199 orientation (Table 1). 200 201 202

204 **Table 1.**

Name	Environment	Sex	Age (months)	Age category
Doubravka	Zoo	F	1-9	
Frantisek	Zoo	Μ	3 - 12	
Kuba	Zoo	Μ	5 - 12	
Vilma	Zoo	F	0-9	
Bertik	Nature reserve	Μ		Smaller
Dusan	Nature reserve	Μ		Bigger
Lenka	Nature reserve	F		Smaller
Majda	Nature reserve	F		Smaller
Marketa	Nature reserve	F		Bigger
Ruzenka	Nature reserve	F		Smaller
Vilem	Nature reserve	Μ		Bigger

205 The overview of observed calves in the two environments.

206

207

220

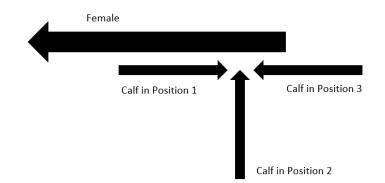
208 *2.3. Data collection*

209 In Senegal, the data were recorded between 10th January and 13th 210 March 2013. Due to climatic conditions, data collection was 211 generally conducted during two sampling periods each day. The 212 morning period started at 08:00 h, with a break at noon starting at 213 12:00 h corresponding to the temperature peak, and the afternoon 214 sampling period started at 15:00 h and continued until dusk. In the 215 zoo, the observations were conducted every 14 days between January 216 and October 2011. Each sampling period lasted for 6 h. During the 217 sampling period, all visible suckling solicitations were recorded ad 218 libitum. 219 A suckling solicitation included either suckling attempt or

when the calf took the teat into the mouth for less than 5 s (Drábkováet al., 2008), or when the calf just approached the udder of the female

successful nursing bout. A suckling attempt was defined as the act

closer than the length of the head of the calf (Špinka & Illmann, 223 224 1992). For the definition of nursing bout, we followed Drábková et 225 al. (2008), who described it as each situation when the calf held the 226 teat in the mouth for 5 s or longer, irrespective of the number of 227 calves simultaneously participating in one nursing. The nursing bout 228 was considered finished when the calf stopped suckling for more 229 than 10 s (Drábková et al., 2008). 230 For each solicitation, we recorded identity of the nursing 231 female, identity of the suckling calf, position (antiparallel, parallel, 232 perpendicular (Bartoš et al., 2001; Zapata et al., 2009; Fig. 1), 233 initiation (female/calf), relationship between the suckling calf and 234 nursing female (filial/non-filial), identification of the calf by female 235 using sniffing, licking or nosing (yes/no), nursing duration (in 236 seconds), activity of female (feeding/watching surroundings), and 237 environment (zoo/reserve). It should be noted that the antiparallel and 238 perpendicular positions are thought to enable the lactating female to 239 identify the calf (Packer et al., 1992; Bartoš et al., 2001; Brandlová et 240 al., 2013), while the parallel position does not allow the female to 241 recognise the calf (Bartoš et al., 2001; Brandlová et al., 2013; Zapata 242 et al., 2009). 243

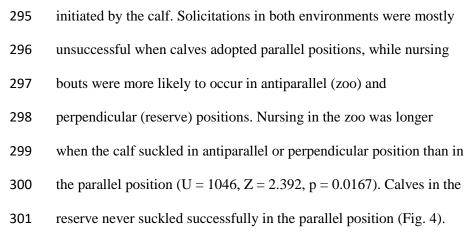


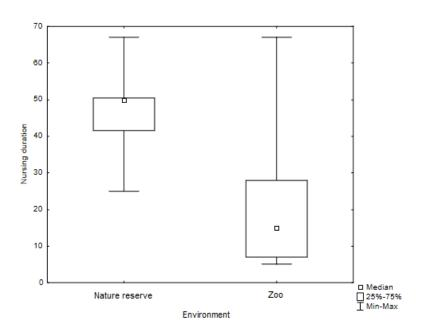
245

Fig. 1: The schema of nursing positions (1 = antiparallel position; 2 =246 247 perpendicular position; 3 = parallel position). Direction of the arrow 248 indicate the head of animal. 249 250 251 2.4. Data analyses 252 The data were analysed with the STATISTICA 12 software package 253 (StatSoft Inc., Tulsa, OK, USA, 2013). As the data were not normally 254 distributed, we used non-parametric tests. First we calculated the 255 suckling success for each female-calf pair (number of nursing 256 bouts/total number of solicitations) to assess the rejection rates of 257 nursing. We used the Mann-Whitney U test to compare two groups 258 of variables, specifically nursing duration and suckling success 259 according to activity of the female, relationship, sex, initiation and 260 identification. We analysed those values for both environments 261 separately and then we focused on the difference between the two 262 environments (reserve, zoo). We used contingency tables to assess 263 the relationship between categorical variables 264 (position/environment). 265 266

3. Results

268	In the nature reserve, we recorded in total 141 solicitations during 22
269	days, and 10 of the solicitations included a non-filial calf (7.1%).
270	Solicitations resulted in 13 nursing bouts (9.2%), and none of the
271	nursing bouts were non-filial. The mean nursing bout duration was
272	47.3 ± 12.6 s (range 25-67 s).
273	In the zoo, we recorded 574 solicitations during 22 days, and
274	118 of the solicitations included a non-filial calf (20.6%).
275	Solicitations resulted in 120 nursing bouts (20.9%), of which 28
276	included non-filial calf (23.7% of all nursing bouts). The mean
277	nursing bout duration was 20.25 ± 17 s (range 5-67 s).
278	The nursing bout duration did not differ according to the sex
279	of the calf (U = 1750.00, Z = 1.12, p = 0.24) nor according to the age
280	of the calf in the zoo (Spearman $r = -0.094$, $p > 0.05$). The mean
281	nursing duration was significantly longer in the reserve (U = 209, Z =
282	4.65, $p < 0.001$; Fig. 2). Regarding the number of suckling
283	solicitations needed for a nursing bout, the calves were more
284	successful in the zoo than in the reserve (U = 154.5, Z = -2.11, p = -2.11 , p =
285	0.021, Fig. 3), resulting in a lower suckling success in the reserve.
286	Calves in both environments were more successful when females
287	were observing their surroundings and therefore not feeding
288	themselves (U = 28, Z = 2.1, p = 0.036). The nursing bout was also
289	longer in both environments when females were not feeding
290	themselves (U = 1251, Z = -6.41, $p < 0.001$), however there was only
291	one episode in the reserve where the female was feeding herself
292	while nursing. The nursing bout was also longer when initiated by
293	the female in both environments (U = 999.5, Z = -2.478, $p < 0.05$),
294	but a female initiated nursing only once in the reserve with the rest

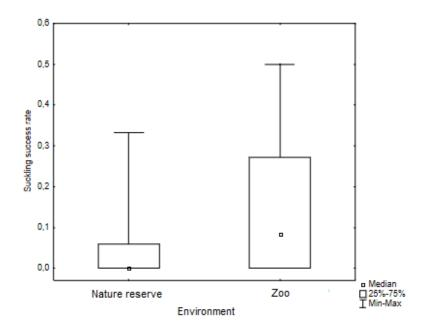


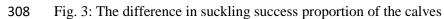




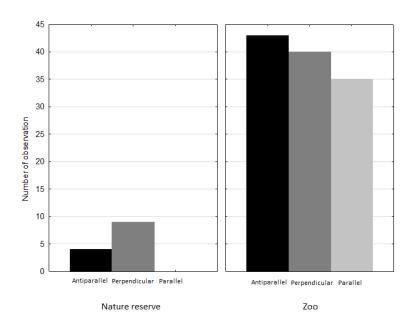
304 Fig. 2: The difference in nursing duration between two different

- 305 environments.
- 306





309 between two different environments.





313 Fig. 4: The difference in suckling position of the calf between the

- two environments.

4. Discussion

318	This study compared the nursing behaviour of giraffes in two				
319	different environments, a zoological garden and a fenced reserve.				
320	The data for this study were collected by the same observer using the				
321	same methodology in both environments what makes the study				
322	unique. We recorded significantly fewer suckling bouts in the reserve				
323	than in the zoo during the same amount of time, as giraffes in the				
324	reserve are not forced to stay within view of the observer and				
325	recording is limited by dense vegetation where even the tall giraffe				
326	may easily remain undetected. Despite this, we revealed significant				
327	differences between general nursing patterns in the reserve and in the				
328	zoo. Our results suggest that the nursing behaviour reflected				
329	differences in the food intake, presence of predators (reflected by				
330	vigilance) and population density in respective environments and				
331	confirmed a high behavioural plasticity of giraffes (Komers, 1997;				
332	Horová et al., 2015).				
333	In the reserve, nursing bouts were more often initiated by				
334	calves, and a female initiated nursing in only one case. In the zoo,				
335	females initiated 23.7% of nursing bouts. Nursing bouts initiated by				
336	females were longer than those initiated by calves. However, the				
337	nursing initiation looked different in the reserve compared to the zoo.				
338	Calves in the zoo successfully initiated suckling regardless of the				
339	activity of the mother and with little impact of the position they				
340	adopted. However, in the reserve, calves approached mothers and				
341	successfully initiated suckling only when the mother stood still and				
342	observed surroundings, appearing as though she was waiting for the				
343	calf and not devoted to any other activity. The initiation in the				
344	reserve was typical for "hiding" calves and could therefore be				

understood as mutual, similar to that described by Pratt & Anderson(1979).

347	Calves in the reserve needed more solicitations for one			
348	nursing bout than calves in the zoo. The lower suckling success rate			
349	in the reserve was likely connected with a higher need for the			
350	mother's vigilance in natural conditions, as the mother's vigilance			
351	may directly contribute to offspring survival (Lima & Dill, 1990;			
352	Hunter & Skinner, 1998). Females in the reserve seemed to reject the			
353	suckling solicitations of calves until they felt safe, observed their			
354	surroundings and use the window of opportunity with no predators or			
355	other disturbing factors. This may include also the presence of the			
356	observer, despite the fact that the giraffes in the reserve are			
357	habituated to the presence of cars.			
358	The difference in nursing duration was striking, as nursing			
359	duration in the reserve was almost twice as long as in the zoo. Longer			
360	nursing in the reserve may be connected with lower nursing			
361	frequency and explained both by differences in food intake or by			
362	vigilant behaviour. Mean mother-calf distance in the reserve is larger			
363	than in the zoo, as in the reserve the female searched for food and			
364	often left the calf alone (Malyjurkova et al., 2014), suggesting that			
365	calves in the reserve have fewer opportunities for nursing			
366	solicitations than calves in the zoo, which may result in an overall			
367	lower nursing frequency. Due to longer intervals between nursing			
368	bouts, more milk may be accumulated in the giraffe udder in the			
369	reserve and the calf may take longer to empty it. Moreover, we can			
370	expect that females in the reserve choose the right time and location			
371	to nurse their calves to minimise the risk of predation. Consequently,			
372	when they find a proper/secure time and place they may try to take			

373 advantage of it which results in longer nursing durations. Our 374 finding corresponds with other studies describing longer nursing 375 durations in the wild. Langman (1977) measured the nursing duration 376 of giraffes to be 45-360 s, and Pratt and Anderson (1979) measured 377 the mean nursing duration as 66 s, with 57 out of 415 nursing bouts taking more than 120 s. Nakamichi et al., 2015 observed 378 379 approximately 60 s long nursing duration or less in captive giraffes 380 when the young became one month old. Significantly longer nursing 381 bouts in the wild compared to captivity were also reported in other 382 ungulates such as camels (Brandlová et al., 2013) and goats (Bungo 383 et al., 1998). 384 In the reserve, the trade-offs between food intake and 385 vigilance apparently resulted in different nursing patterns than in the 386 zoo. Despite a longer time spent feeding in the reserve, the giraffes 387 almost never fed themselves during nursing, while feeding during 388 nursing was relatively common in the zoo. This was likely due to 389 higher vigilance in the reserve where the giraffes always carefully 390 watched their surrounding during nursing to search for predators.

391 Calves were more successful (their solicitations were less likely to be

rejected) when females observed their surroundings instead of

feeding themselves both in the reserve and in the zoo, and such

nursing bouts were also longer. We recorded only one case when a

395 calf succeeded in suckling solicitation while the female was feeding

herself in the reserve, while in the zoo the calves often initiated

397 nursing bouts even if the females were feeding themselves.

We also recorded differences in the suckling position of the
calf. While calves were mostly unsuccessful in suckling solicitations
when standing in the parallel position in both environments, as in

401	Brandlová et al. (2013), the position of calves during nursing bouts
402	differed. Calves in the reserve suckled mostly in the perpendicular
403	position and less suckling occurred in the antiparallel position, while
404	the parallel position was never used for suckling. Calves in the zoo
405	suckled most often in the antiparallel position, but often also in the
406	perpendicular and parallel positions. The parallel position makes the
407	identification of the calf for the female harder (Packer et al., 1992).
408	Nursing in the parallel position was also shorter. These results
409	suggest that females in the reserve were more focused on
410	identification of calves during nursing which may prevent non-filial
411	calves from allonursing if explained by milk-theft (Gloneková et al.,
412	2016). We explain those differences by different population densities
413	in respective environments. Higher population density in the zoo can
414	probably explain also the fact that in this study, 23.7% of nursing in
415	the zoo was allonursing, while in the reserve we only found
416	allonursing attempts. Allonursing in wild giraffes has been
416 417	allonursing attempts. Allonursing in wild giraffes has been incidentally documented (Dagg, 1971; Pratt and Anderson, 1979),
417	incidentally documented (Dagg, 1971; Pratt and Anderson, 1979),
417 418	incidentally documented (Dagg, 1971; Pratt and Anderson, 1979), while Gloneková et al. (2016) recorded the highest allonursing rate
417 418 419	incidentally documented (Dagg, 1971; Pratt and Anderson, 1979), while Gloneková et al. (2016) recorded the highest allonursing rate among non-domesticated mammals in captive giraffes with more
417 418 419 420	incidentally documented (Dagg, 1971; Pratt and Anderson, 1979), while Gloneková et al. (2016) recorded the highest allonursing rate among non-domesticated mammals in captive giraffes with more than 80% of females allonursing. Several hypotheses explaining
417 418 419 420 421	incidentally documented (Dagg, 1971; Pratt and Anderson, 1979), while Gloneková et al. (2016) recorded the highest allonursing rate among non-domesticated mammals in captive giraffes with more than 80% of females allonursing. Several hypotheses explaining allonursing in captive giraffes were described in detail by Gloneková
417 418 419 420 421 422	incidentally documented (Dagg, 1971; Pratt and Anderson, 1979), while Gloneková et al. (2016) recorded the highest allonursing rate among non-domesticated mammals in captive giraffes with more than 80% of females allonursing. Several hypotheses explaining allonursing in captive giraffes were described in detail by Gloneková et al. (2016). The results from that study favoured the milk theft
417 418 419 420 421 422 423	incidentally documented (Dagg, 1971; Pratt and Anderson, 1979), while Gloneková et al. (2016) recorded the highest allonursing rate among non-domesticated mammals in captive giraffes with more than 80% of females allonursing. Several hypotheses explaining allonursing in captive giraffes were described in detail by Gloneková et al. (2016). The results from that study favoured the milk theft hypothesis, when the offspring allosuckle from a nonmaternal female
417 418 419 420 421 422 423 424	incidentally documented (Dagg, 1971; Pratt and Anderson, 1979), while Gloneková et al. (2016) recorded the highest allonursing rate among non-domesticated mammals in captive giraffes with more than 80% of females allonursing. Several hypotheses explaining allonursing in captive giraffes were described in detail by Gloneková et al. (2016). The results from that study favoured the milk theft hypothesis, when the offspring allosuckle from a nonmaternal female in a position where it is hard for the female to identify or even refuse
 417 418 419 420 421 422 423 424 425 	incidentally documented (Dagg, 1971; Pratt and Anderson, 1979), while Gloneková et al. (2016) recorded the highest allonursing rate among non-domesticated mammals in captive giraffes with more than 80% of females allonursing. Several hypotheses explaining allonursing in captive giraffes were described in detail by Gloneková et al. (2016). The results from that study favoured the milk theft hypothesis, when the offspring allosuckle from a nonmaternal female in a position where it is hard for the female to identify or even refuse the calf, i.e. from the parallel position (Packer et al., 1992). In our

429 by lower vigilance of zoo females, which were less concentrated on 430 identification of suckling calves. Long inter-individual distances and 431 unlimited space enable lactating females to select a remote place for 432 nursing, which in combination with careful identification of the 433 suckling calf decreases opportunities for milk-theft. Allonursing in wild giraffes (as documented by Pratt and Anderson (1979) and 434 435 others) could therefore be explained by an adaptive hypothesis. 436 437 4.1. Conclusions 438 Nursing bouts were less frequent in the reserve than in the zoo, but 439 with longer duration, which reflects anti-predator behaviour and 440 distribution of food resources connected with the hiding strategy. 441 Females in the reserve observed their surroundings while nursing 442 their calves, and while the zoo giraffes often fed themselves during 443 nursing those nursing bouts were more frequent and shorter. 444 Calves in the zoo were more successful in nursing solicitations than 445 calves in the reserve, as females in the reserve needed to be vigilant 446 and selective for nursing times and locations. 447 Females in the reserve always nursed in the positions which 448 allowed identification of calves, while this was not the case in the 449 zoo where calves sometimes suckled in the parallel position which 450 prevented their recognition. Finally, allonursing (nursing of non-filial 451 calves) occurred more frequently in the zoo than in the reserve. 452 Nursing behaviour of giraffes in the reserve was more conscious and provided fewer opportunities for milk-theft. 453 454

455 Acknowledgements

- 456 We sincerely thank the Society for the Protection of the Environment
- 457 and Fauna in Senegal (SPEFS), Directorate of National Parks of
- 458 Senegal (DPN) and the management of the Prague Zoo for their
- 459 support of the study. We would also like to thank the NGO
- 460 Derbianus Conservation, which provided technical and logistical
- 461 support during the research. We are also grateful to Eva Baranyiová
- and Jan Pluháček. The study was supported by grants from the Czech
- 463 University of Life Sciences Prague, CIGA 20135010, and CIGA
- 464 20134217 and IGA 20165017.

465 **References**

- 466 Al-Ogoumrabe, N. (2002). Les aires protégées au Sénégal: étude du
- 467 cas de la Réserve de faune de Bandia: adaptation des
- 468 animaux sauvages introduits et aspect socio-économique. -
- 469 These UCAD EISMV Dakar. 7: 193.
- 470 Antonínová, M., Nežerková, P., Vincke, X. & Al-Ogoumrabe, N.
- 471 (2004). Herd structure of the giant eland (*Taurotragus*
- 472 *derbianus derbianus)* in the Bandia Reserve, Senegal. Agric.
- 473 Trop. Subtrop. 37(1): 1–5.
- 474 Bartoš, L., Šiler, J. & Illmann, G. (2001). Adoption, allonursing and
 475 allosucking in farmed red deer (*Cervus elaphus*). Anim. Sci.
 476 72(3): 483–492.
- 477 Baxter, E. & Plowman, A. (2001). The effect of increasing dietary
- 478 fibre on feeding, rumination and oral stereotypies in captive
- 479 giraffes (*Giraffa camelopardalis*). Anim. Welf. 10(3): 281–
- **480** 290.
- 481 Bercovitch, F. B. & Berry, P. S. M. (2010). Reproductive life history
 482 of Thornicroft's giraffe in Zambia. Afr. J. Ecol. 48(2): 535–
- **483** 538.
- 484 Brandlová, K., Bartoš, L. & Haberová, T. (2013). Camel calves as
- 485 opportunistic milk thefts? The first description of allosuckling
- 486in domestic bactrian camel (Camelus bactrianus). PLoS One
- 487 8(1): e53052.
- 488 Bungo, T., Shimojo, M., Nakano, Y., Okano, K., Masuda, Y. &
- 489 Goto, I. (1998). Relationship between nursing and suckling
- 490 behaviour in Tokara native goats. Appl. Anim. Behav. Sci.
- **491 59(4)**: **357–362**.
- 492 Bunnell, F. & Gillingham, M. (1985). Foraging behavior: dynamics

- 493 of dining out. Bioenerg. Wild Herbiv. CRC Press. Boca Rat.
- **494** 53: 75.
- 495 Clutton-Brock, T. H. (1991). The Evolution of Parental Care. -
- 496 Princeton University Press, Princeton, New Jersey, USA.
- 497 Cowlishaw, G., Lawes, M. J., Lightbody, M., Martin, A., Pettifor, R.
- 498 & Rowcliffe, J. M. (2004). A simple rule for the costs of
- 499 vigilance: empirical evidence from a social forager. Proc. R.
- 500 Soc. London B Biol. Sci. 271(1534): 27–33.
- 501 Dagg, A. (1971). *Giraffa camelopardalis*. Mamm. Species. 5: 1–8.
- 502 Drábková, J., Bartošová, J., Bartoš, L., Kotrba, R., Pluháček, J.,
- 503 Švecová, L., Dušek, A. & Kott, T. (2008). Sucking and
- allosucking duration in farmed red deer (Cervus elaphus). -
- 505 Appl. Anim. Behav. Sci. 113(1): 215–223.
- 506 EAZA Giraffe EEPs. (2006). EAZA Husbandry and Management
- 507 Guidelines for *Giraffa camelopardalis*. Burger's Zoo,
- 508 Arnhem.
- 509 Estes, R. (1991). The behavior guide to African mammals : including

510 hoofed mammals, carnivores, primates. - A Wake Forest511 studium book.

- 512 Foster, J. & Dagg, A. (1972). Notes on the biology of the giraffe. -
- 513 Afr. J. Ecol. 10(1): 1–16.

514 Gloneková, M., Brandlová, K. & Pluháček, J. (2016). Stealing milk

- 515 by young and reciprocal mothers: high incidence of allonursing
- 516 in giraffes, *Giraffa camelopardalis*. Anim. Behav. 113: 113–
- 517 123.
- 518 Greene, T. V, Manne, S. P. & Reiter, L. M. (2006). Developing
- 519 models for mother–infant behaviour in black rhinoceros and
- 520 reticulated giraffe *Diceros bicornis michaeli* and *Giraffa*

- 521 *camelopardalis reticulata* at Brookfield Zoo, Illinois. Int. Zoo
- 522 Yearb. 40(1): 372–378.
- 523 Hamel, S. & Côté, S. D. (2008). Trade-offs in activity budget in an
- alpine ungulate: contrasting lactating and nonlactating females.
- **525** Anim. Behav. 75(1): 217–227.
- 526 Hanwell, A. & Peaker, M. (1977). Physiological effects of lactation
- 527 on the mother. Symp. Zool. Soc. London. 41: 297–312.
- 528 Hejcmanová, P., Hejcman, M., Camara, A. A. & Antonínová, M.
- 529 (2010). Exclusion of livestock grazing and wood collection in
- 530 dryland savannah: An effect on long-term vegetation
- 531 succession. Afr. J. Ecol. 48(2): 408–417.
- 532 Hejcmanová, P., Vymyslická, P., Koláčková, K., Antonínová, M.,
- 533 Havlíková, B., Stejskalová, M., Policht, R. & Hejcman, M.
- 534 (2011). Suckling behavior of eland antelopes (*Taurotragus*
- *spp.*) under semi-captive and farm conditions. J. Ethol. 29(1):
- **536** 161–168.
- 537 Horová, E., Brandlová, K. & Gloneková, M. (2015). The first
- 538 description of dominance hierarchy in captive giraffe: not loose
- and egalitarian, but clear and linear. PLoS One, 10(5).
- 540 Horwich, R. H., Kitchen, C., Wangel, M. & Ruthe, R. (1983).

541 Behavioral development in okapis and giraffes. - Zoo Biol.

- **542** 2(2): 105–125.
- 543 Hunter, L. T. B. & Skinner, J. D. (1998). Vigilance behaviour in
- 544 African ungulates: the role of predation pressure. Behaviour
- 545 135(2): 195–211.
- 546 Illius, A. & Fitzgibbon, C. (1994). Costs of vigilance in foraging
- 547 ungulates. Anim. Behav. 47(2): 481–484.
- 548 Illius, A. W., Tolkamp, B. J. & Yearsley, J. (2002). The evolution of

- the control of food intake. Proc. Nutr. Soc. 61(4): 465–472.
- 550 Komers, P. E. (1997). Behavioural plasticity in variable
- 551 environments. Can. J. Zool. 75(2): 161–169.
- Langman, V. A. (1977). Cow-calf relationships in giraffe (*Giraffa camelopardalis giraffa*). Z. Tierpsychol. 43(3): 264–286.
- Lawesson, J. (1995). Studies of woody flora and vegetation inSenegal. Op. Bot. 125.
- Lent, P. C. (1974). Mother-infant relationships in ungulates. 1. In:
- 557 Geist V, Walther F. The behaviour of ungu.
- 558 Lima, S. L. & Dill, L. M. (1990). Behavioral decisions made under
- the risk of predation: a review and prospectus. Can. J. Zool.68(4): 619–640.
- 561 Malyjurkova, L., Hejzlarova, M., Vymyslicka, P. J. & Brandlova, K.
- 562 (2014). Social preferences of translocated giraffes (*Giraffa*
- 563 *camelopardalis giraffa)* in Senegal: evidence for friendship
- among females? Agric. Trop. Subtrop. 47(1): 5–13.
- 565 Nakamichi, M., Murata, C., Eto, R., Takagi, N. & Yamada, K.
- 566 (2015). Daytime mother-calf relationships in reticulated giraffes
- 567 (*Giraffa cameloparadalis reticulate*) at the Kyoto City Zoo. -
- 568 Zoo Biol. 34(2): 110–117.
- 569 Nežerková, P., Verner, P. H. & Antonínová, M. (2004). The
- 570 conservation programme of the western giant eland
- 571 (Taurotragus derbianus derbianus) in Senegal–Czech Aid
- 572 Development Project. Gazella 31, 87–182.
- 573 Packer, C., Lewis, S. & Pusey, A. (1992). A comparative analysis of
- 574 non-offspring nursing. Anim. Behav. 43(2): 265–281.
- 575 Parker, K. L., White, R. G., Gillingham, M. P. & Holleman, D. F.
- 576 (1990). Comparison of energy metabolism in relation to daily

- 577 activity and milk consumption by caribou and muskox
- 578 neonates. Can. J. Zool. 68(1): 106–114.
- 579 Pellew, R. A. (1984a). Food consumption and energy budgets of
 580 giraffe. J. Appl. Ecol. 21: 141–159.
- 581 Pellew, R. A. (1984b). The feeding ecology of a selective browser,
- the giraffe (*Giraffa camelopardalis tippelskirchi*). J. Zool.
 202(1): 57–81.
- 584 Pluháček, J., Bartoš, L., Bartošová, J. & Kotrba, R. (2010). Feeding
- 585 behaviour affects nursing behaviour in captive plains zebra
- 586 (Equus burchellii). Appl Anim Behav Sci. 128(1): 97-102.
- 587 Pratt, D. M. & Anderson, V. H. (1979). Giraffe cow-calf
- relationships and social development of the calf in the
- 589 Serengeti. Z. Tierpsychol. 51: 233–251.
- 590 Rachlow, J. & Bowyer, R. (1998). Habitat selection by Dall's sheep
- 591 (*Ovis dalli*): maternal trade-offs. J. Zool. 245(4): 457–465.
- 592 Ralls, K., Kranz, K. & Lundrigan, B. (1986). Mother-young
- 593 relationships in captive ungulates: variability and clustering. -
- 594 Anim. Behav. 34: 134–145.
- 595 Ralls, K., Lundrigan, B. & Kranz, K. (1987). Mother-young
- relationships in captive ungulates: behavioral changes over
- time. Ethology 75(1): 1–14.
- 598 Rosenblatt, J., Mayer, A. & Siegel, H. (1985). Maternal behavior
- among nonprimate mammals. In: Adler N, Pfaff D, Goy RW.
- 600 Handbook of Behavioral Neurobiology. Vol. 7. New York:
- 601 Plenum Press; 1985. pp. 229–298.
- 602 Ruckstuhl, K. & Festa-Bianchet, M. (1998). Do reproductive status
- and lamb gender affect the foraging behavior of bighorn ewes?
- Ethology 104(11): 941–954.

- 605 Shipley, L., Gross, J. & Spalinger, D. (1994). The scaling of intake
- rate in mammalian herbivores. Am. Nat. 1055–1082.
- 607 Špinka, M. & Illmann, G. (1992). Suckling behaviour of young dairy
- 608 calves with their own and alien mothers. Appl. Anim. Behav.
- 609 Sci. 33(2): 165–173.
- 610 Therrien, J. F., Côté, S. D., Festa-Bianchet, M. & Ouellet, J. P.
- 611 (2008). Maternal care in white-tailed deer: trade-off between
- 612 maintenance and reproduction under food restriction. Anim.
- 613 Behav. 75(1): 235–243.
- Toïgo, C. (1999). Vigilance behavior in lactating female Alpine ibex.
- 615 Can. J. Zool. 77(7): 1060–1063.
- 616 Veasey, J. S., Waran, N. K. & Young, R. J. (1996). On comparing
- 617 the behaviour of zoo housed animals with wild conspecifics as a618 welfare indicator. Anim. Welf. 5: 13–24.
- 619 White, F. (1983). The vegetation of Africa, a descriptive memoir to
- 620 accompany the UNESCO/AETFAT/UNSO vegetation map of
- 621 Africa (3 Plates, Northwestern Africa, Northeastern Africa, and
- 622 Southern Africa, 1: 5,000,000). Unesco, Paris.
- 623 Zapata, B., Gaete, G. & Correa, L. (2009). A case of allosuckling in
- 624 wild guanacos (*Lama guanicoe*). J. Ethol. 27(2): 295–297.
- 625
- 626
- 627
- 628
- 629
- 630
- 631

5.5. Social Preferences of Translocated Giraffes (*Giraffa* camelopardalis giraffa) in Senegal: Evidence for Friendship among Females?

Lenka Malyjurková, Markéta Hejzlarová, Pavla Junková Vymyslická, & Karolína Brandlová

> Agricultura Tropica et Subtropica 2014

Citation: Malyjurková L., Hejzlarová M., Junková Vymyslická P., & Brandlová K. (2014). Social preferences of translocated giraffes (*Giraffa camelopardalis giraffa*) in Senegal: evidence for friendship among females?. Agricultura Tropica et Subtropica, 47(1), 8.

Original Research Articles

Social Preferences of Translocated Giraffes (*Giraffa camelopardalis giraffa*) in Senegal: Evidence for Friendship among Females?

Lenka Malyjurkova¹, Marketa Hejzlarova¹, Pavla Junkova Vymyslicka², Karolina Brandlova¹

¹Department of Animal Sciences and Food Processing, Faculty of Tropical AgriSciences, Czech University of Life Sciences Prague ²Department of Ecology, Faculty of Environmental Sciences, Czech University of Life Sciences Prague

Abstract

<u>Giraffe social behaviour</u> and relationships are currently in the period of scientific renaissance, changing the former ideas of nonexisting social bonds into understanding of complex social structures of giraffe herds. Different giraffe subspecies have been studied in the wild and only one was subject of detailed study in captivity. Our study focused on the neglected Cape giraffe (*Giraffa camelopardalis giraffa*). We investigated the social preferences of 28 introduced giraffes in semi-captivity in Bandia reserve, Senegal. Our aim was to assess the group size of Cape giraffes outside their native range and describe their social relationships. Mean group size in Bandia was 7.22 ± 4.06 (range 2-17). The dyads were classified according to strength of relationship (weak, medium, strong) using the association index. We reported weak and medium relationships in all types of dyads except female-juvenile. The strongest bond was found in mother-calf dyads. Three of 21 possible female dyads also demonstrated strong relationships. Those three dyads included six of seven adult females, which we labelled as friends. Females associated more frequently with calves of their friends then with calves of non-friend females. The strength of the relationship between calves depended on the strength of relationship between their mothers. We concluded that Cape giraffes in new environment have shown similar group size and nonrandom preference for conspecifics as shown in wild and captive studies. The research was supported by CIGA 20135010, CIGA 2134217, IGA FTZ 20135123, ESF/MŠMT CZ.1.07/2.3.00/30.0040.

Keywords: *Giraffa camelopardalis*; translocation; female; calf; social bond; fission-fusion system; relationship; friendship; association index.

INTRODUCTION

A giraffe herd is described as individuals that are generally engaged in the same activity such as foraging, drinking, resting, and moving in a coordinated manner in the same direction (Bercovitch and Berry, 2010; Le Pendu et al., 2000; Shorrocks and Croft, 2009). Interindividual distances are often long and giraffes in such a herd may be 1 km apart (Estes, 1991). We use the term "group" for all giraffes within the sight of an observer.

Previous studies concluded that giraffes were associated randomly. They were described as forming only loose, unstable and frequently changing ties to their conspecifics (Estes, 1991; Le Pendu et al., 2000). The only strong bond among giraffes was described between a mother and her dependent calf (Langman, 1977) and between young giraffes (Le Pendu et al., 2000). In small herds strong associations developed among adult females (Fennessy, 2009). Recent studies reported that female giraffes showed significant preference for, or avoidance of, other giraffes (Bercovitch and Berry, 2012). In the wild, female giraffes form a stable population of individuals that is divided into geographically distinct subgroups, despite the absence of physical barriers (Carter et al., 2013b; van der Jeugd and Prins, 2000). Giraffe males are aggregated to bachelor groups or remain solitary. In both cases they often merge with female herds (Estes, 1991).

According to recent studies the giraffe herds represent a fission-fusion social system that is embedded in a larger community with changing size and composition of herds (Bercovitch et al., 2006; Bercovitch and Berry, 2010; Carter et al., 2013b). This system evolved in response to the exploitation of food availability that animals can most effectively use by broadcasting long-distance information to their kin. This is combined with short-distance bonding mechanisms (Bercovitch and Berry, 2012). Social ties in giraffe society could be influenced by kinship and social attraction or may only associate because they have similar habitat preferences (Carter et al., 2013a; Carter et al., 2013b).

Giraffes are known to use a *crèche* or nursery group care system in the wild (Langman, 1977; Leuthold, 1979; Pratt and Anderson, 1985). In captivity the social organization of herds also allows mothers to leave calves in the safe environment of a *crèche* group. They are tended by other giraffes, while they search for food (Greene et al., 2006). It is possible that these *crèche* groups may consist of related juveniles. Those bonds among juveniles and older females may persist through time (Bashaw et al., 2007).

Recent publication of Bashaw et al. (2007) demonstrated that captive giraffe females formed complex social structure with strong relationships. Further, experimental social separation of captive giraffes proved an importance of social relationships to a specific individual (Tarou et al., 2000). Other findings of Bashaw (2011) supported the fact that captive giraffe maintain strong relationships and suggested that studies of giraffe relationships were applicable across a range of captive conditions.

Giraffes have been widely distributed across African continent, forming a number of geographically distinctive forms classified at subspecies or species level (Groves and Grubb, 2011; Hassanin et al., 2007). Up to nine giraffe taxa have been recognized, differing in colour pattern and having probably strong environmental and behavioural mechanisms supporting their genetic segregation (Brown et al., 2007). Fission-fusion or similar association patterns have been described in Thornicroft's giraffe (G. c. thornicrofti) in Zambia (Bercovitch and Berry, 2010, 2012, 2013), West African giraffe (G.c. peralta) from Niger (Ciofolo et al., 2000; Le Pendu and Ciofolo, 1999; Le Pendu et al., 2000), Angolan giraffe (G. c. angolensis) in Namibia (Carter et al., 2013b; Fennessy, 2009), Reticulated giraffe (G. c. reticulata) in Kenya (Shorrocks and Croft, 2009; VanderWaal et al., 2014). Mother-calf relationships were studied in wild Cape giraffe (G. c. giraffa) in South Africa (Langman, 1977).

Contrastingly, studies of giraffe relationships in captivity focused on Rothschild giraffe (*G. c. rothschildi*) (Bashaw, 2011; Bashaw et al., 2007; Bercovitch et al., 2006), two focused on Reticulated giraffe (Greene et al., 2006; Perry, 2011), one focused on Massai giraffe (*G. c. tippelskirchi*) (Tarou et al., 2000).

Regarding giraffe taxa studied in the wild and in captivity, it is obvious that the comparison on the subspecies level can hardly be performed. However, very little is known about importance of social bonds when socially living animals face new environments (Fischer and Lindenmayer, 2000), either being transported to captive or to semi-captive conditions of fenced reserves. Recent efforts to enhance the effectiveness of translocation have focused on questions regarding the composition of founding populations, including social structure of translocated herds (Pérez et al., 2012). Moreover, study of social structure of giraffe in a new environment may help understanding of formation of social structure in giraffe and assess the possibilities of evolution of communal maternal care and formation of *crèche* groups in semi-captivity.

Aims and Hypotheses

Our aim was to assess the herd size and composition of Cape giraffes outside of their native range. (i) We predicted

that giraffes were adapted to new environment and that group size and composition would be similar as in wild populations of other subspecies. We classify the dyads of giraffes according to strength of relationship (weak, medium and strong). (ii) We predicted that all dyads of female and filial juvenile would have strong relationships. (iii) Further, there would be some female dyads with strong relationship. We would then label those familiar females as "friends". (iv) From the findings connected with non-maternal care in giraffes we predicted that a female would develop a strong relationship with a calf of familiar female and that (v) the strength of the relationship between calves would depend on the strength of relationship between their mothers.

MATERIALS AND METHODS

Study area and destination

The social preferences of giraffes were observed in the Bandia reserve, Senegal, $15^{\circ} 27' 0"$ North, $15^{\circ} 24' 0"$ West (see Figure 1). The Bandia reserve is a fenced area (3 500 ha) created for safari-tourism and for the protection of the environment and wildlife. The Reserve is situated on the south-western border of the 'Classified Forest Bandia'. It is managed in public-private partnership since 1990 (Nežerková et al., 2004). The reserve belongs to the Sudan-Sahelian area (Antonínová et al., 2004). The original vegetation is composed by the variation of acacia species (Hejcmanová et al., 2010), with dominant *Acacia seyal* (Antonínová et al., 2004). This was the main nutrition source for giraffes in the

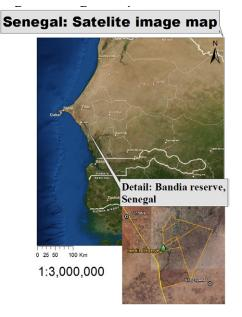


Figure 1. Senegal map with Bandia reserve location created in Gis10.2.

reserve. Two distinguished seasons characterize the climate: dry season (from November to June), and rainy season (from July to October) (White, 1983).

The representatives of native fauna in Bandia reserve include African warthogs (*Phacochoerus africanus*), patas monkeys (*Erythrocebus patas*) and green monkeys (*Chlorocebus sabaeus*). There are no native large predators in Bandia reserve, the largest carnivore is Golden jackal (*Canis aureus*).

Several mammalian species were imported into Bandia from Niokolo Koba National Park, e.g. African buffalo (*Syncerus caffer brachyceros*), Buffon's Kob (*Kobus kob*), West African roan (*Hippotragus equinus koba*). In 2000, a group of Western Derby elands (*Taurotragus derbianus*) derbianus) were introduced to the reserve and their conservation programme was started (Nežerková et al., 2004).

Further mammals were imported to Bandia reserve from South Africa to increase its attractiveness for tourism, e.g. Cape eland (*Taurotragus oryx oryx*), Great kudu (*Tragelaphus strepsiceros*), Impala (*Aepyceros melampus*), Gemsbok (*Oryx gazella gazella*), White rhino (*Ceratotherium simum simum*) and Cape giraffe.

The native giraffe subspecies in Senegal was West African giraffe, now surviving only in Niger (Brown et al., 2007; Ciofolo et al., 2009). This subspecies became extinct in Bandia before the announcement of the 'Classified Forest' in 1933 (Al Ogoumbrabe, 2002) and in 1954 disappeared form Niokolo Koba National Park (NKNP) and from the whole Senegal. In 1971 seven Kordofan giraffes (*G. c. antiqorum*) were translocated to NKNP in Senegal as they were assumed to be native subspecies (*G. c. peralta*). Recent research has proved this to be incorrect, because this subspecies was



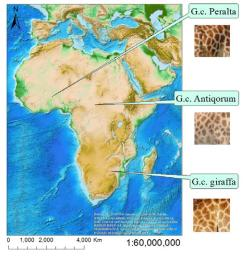


Figure 2. Native range and differences among giraffe subspecies historically found in Senegal.

introduced into Niokolo Koba National Park from Cameroon (Al Ogoumbrabe, 2002) (see Figure 2). The translocation was unsuccessful, Kordofan giraffe did not adapt to new environment and all the giraffes died (Dupuy, 1972).

In January 1997, four Cape giraffes were translocated from South Africa to the Bandia reserve (reserve managers, pers. comm). Giraffes adapted to new environment, reproduction started soon and there were already 10 individuals in Bandia in 2002 (Vincke et al., 2005). Two giraffes (sub-adult male and female) were relocated to Fathala reserve in Senegal in 2003 (Nezerkova-Hejcmanova et al., 2005) and further transfers were realized in 2006, 2008, and 2012 (reserve managers, pers. comm.). Except for the last years when our study has been performed, the relationships among individual giraffes remained unresolved.

Data collection

In total 28 giraffes (13 males, 15 females, see Table 1) were observed for 34 days in the dry season. Owing to Bandia reserve's requirements, all observations were recorded from a vehicle. Data was collected from the 27th January to the 9th March 2013. The identification of each

Table 1. List of observed giraffes in Bandia reserve, Senegal

Name	Number of observations	Sex	Age Category	Mother
Baobába	27	F	Adult	
Běla Uršula	34	F	Adult	
Bláža	28	F	Adult	
Dáša	29	F	Adult	
Hanča	30	F	Adult	
Liduška Beau Co	u 28	F	Adult	
Terka	29	F	Adult	
Bětka	32	F	Subadult	
Dorotka	30	F	Subadult	
Maruška	30	F	Subadult	
Pavla	32	F	Subadult	
Lenka	30	F	Juvenile	Baobába
Majda	30	F	Juvenile	Běla Uršula
Markéta	29	F	Juvenile	Bláža
Růženka	30	F	Juvenile	Dáša
Lenin	26	М	Subadult	
Míša	27	М	Subadult	
Dušan	25	М	Juvenile	Liduška Beau Cou
Vilém	31	М	Juvenile	Terka
Bertík	31	М	Juvenile	Hanča
Unknown	12	М	Adult	
Jóžin	1	М	Adult	
Fall	9	М	Adult	
Bertrand	26	М	Adult	
Souhel	11	М	Adult	
Dan Jan	15	М	Adult	
Martin Absces	30	М	Adult	
Tom Michal	21	М	Adult	

individual was done in the first week. This was according to the unique coat drawing and significant signs which remain constant throughout life. Photographs of all giraffes within the study area were taken from both sides. Age classes were categorized as juvenile-male, juvenile-female, subadult male, sub-adult female, adult-male and adult-female. This was based on their size criteria and approximate age (Cameron and Dutoit, 2005). The genetic data were absent. We distinguished all mother-calf dyads according to the maternal behaviour, particularly suckling.

Data collection occurred generally during two sampling periods each day (8 to 11 am and 3 to 6 pm). The activity of the animals was the highest at this time. We were recording the group composition while driving on transects through the study area. At each sighting of a giraffe group, information was recorded about herd size, GPS position and identity of all individuals.

Association index (AI)

Many options have been proposed for calculating associations in animal societies (Cairns and Schwager, 1987; Ginsberg and Young, 1992; Wey et al., 2008; White and Smith, 2007; Whitehead et al., 2005). The most standard association indexes are affected by sample size. This is so that the dyad of individuals seen often will have a higher association index than those seen rarely (Whitehead, 2009; Whitehead et al., 2005). To describe giraffe social structure, we examined the dyadic associations between identified individuals. We refer to this measure as the 'Association index' (AI) where A and B refer to the identified individual. Based on Bercovitch and Berry (2012) we calculated the association index using following formula:

(A + B TOGETHER)/ [(A WITHOUT B) + (B WITHOUT A) + (A + B TOGETHER)] (Cairns and Schwager, 1987)

In the formula, (A + B TOGETHER) is the number of occasions A and B are seen together; (A WITHOUT B) is the number of occasions where A is seen without B. (B WITHOUT A) is the number of occasions B is seen without A. This index has the merit that all scores fall between 0, which means no association, and 1, which means complete association. Association, therefore, refers to the frequency when a dyad of individuals was observed in the same herd. Dyads consisted of any two individuals from the same group. If social preferences are consistently maintained over time, then they are considered relationships (Whitehead et al., 2005). We compared the levels of associations between giraffes in the Bandia reserve, with those reported for captive and wild giraffes residing in fission-fusion social systems (Bercovitch and Berry, 2012). According to the recorded AIs, we classified dyads into three categories: weak relationship (AI range 0 - 0.2), medium relationship (AI range 0.2 - 0.4), and strong relationship (AI range 0.4 - 1).

We further classified dyads into five types: male-male (includes any combination of AD, SUB, and JUV males except dyads of JUV males only), male-female (includes AD, SUB, and JUV males and females, except dyads of two JUV animals regardless the sex), female-female (includes any combination of AD, SUB, and JUV males except dyads of JUV females only and dyads of AD and filial JUV females), female-juvenile (includes AD female and a her filial JUV), juvenile-juvenile (includes any dyad of JUV).

We labelled as "friends" the female-female dyads with strong relationships.

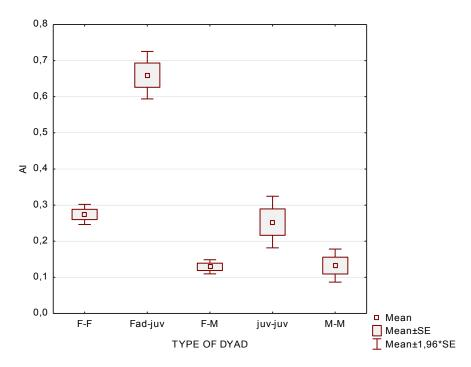
We recorded (i) size and composition of all sighted groups and we recorded all individuals, too. We classified the dyads of giraffes according to strength of relationship (weak, medium and strong) and we compared the mean AIs for all types of dyads using Kruskal-Wallis test (the data distribution was not normal). (ii) We assessed the AIs of all dyads of females and their filial juveniles. (iii) We further assessed the AIs of female-female dyads to find out whether strong relationships would occur in some of them. We would then label those familiar females as "friends". (iv) We compared the AIs among females and juveniles (filial calf, calf of a friend, calf of non-friend) using Kruskal-Wallis test. Last, using Spearman correlation, we tested (v) the relation of strength of the relationship between calves and the strength of relationship between their mothers.

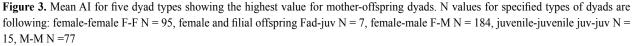
RESULTS

In total, 144 giraffe contacts (88 groups of two or more individuals and 56 individual sightings) were recorded in 34 days. (i) The average number of individuals in the group was 7.22 ± 4.06 (range 2-17).

Any two animals were seen together 7 ± 0.35 times (range 0-26). We reported weak relationships (AI < 0.2, n = 251) and medium relationships (0.2 < AI < 0.4, n = 91) in all types of dyads except female-juvenile. We reported strong relationships (AI > 0.4, n = 32) in two types of dyads (female-female and female-juvenile). From 378 possible dyads giraffes were observed in 313 dyads. The hypothetic dyads, which were never observed, always included an adult male either with another male or female. From 56 encounters with solitary individuals there was only one female.

Observed dyads (excluding dyads never observed together) revealed mean AI of 0.19 ± 0.16 (range 0.02 - 0.76, n = 313). We reported weak relationships (n = 251) and medium relationships (n = 91) in all types of dyads except female-juvenile. We reported strong relationships (n = 32) in two types of dyads (female-female and female-juvenile). The AIs significantly differed among types of dyads ($H_{(4, n=313)} = 86.012$, p < 0.0001, Figure 3).





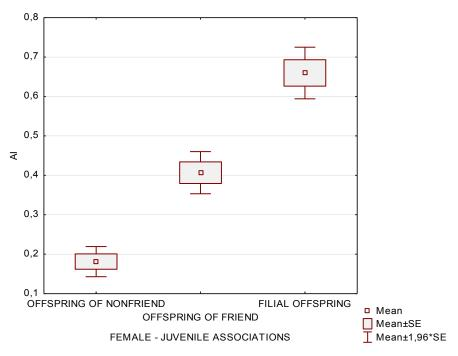


Figure 4. Differences in AI in female-juvenile associations showing the difference between AI with filial calf, calf of a friend and calf of a non-friend. N values for specific association types are: offspring of non-friend N = 36, offspring of friend N = 6, filial offspring N = 7

Mean AI (ii) between females and their filial calves was 0.66 ± 0.09 (range 0.50 - 0.76, n = 7), the highest of all dyad types. All female-juvenile pairs demonstrated strong relationship.

The mean AI among adult females was 0.22 ± 0.15 (range 0.03 - 0.54, n = 21). We found strong relationship (iii) in three dyads of female giraffes (Baobába – Hanča AI = 0.46, Běla Uršula – Dáša AI = 0.54, Liduška Beau Cou – Terka

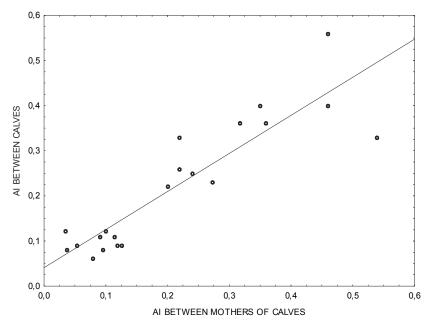


Figure 5. The higher the AI between mothers, the higher the AI between their calves.

AI = 0.46). We labelled those female dyads as "friends". Each of adult females had just one friend, only female Bláža remained strongly associated only to her filial calf.

(iv) Adult female giraffes were associated more often with the calves of familiar females than with the calves of other adult females (H $_{(2, n=49)} = 26.25$, p < 0.001; Figure 4). Relationships between females and calves of their friends were medium to strong (mean AI = 0.41 ± 0.07, range 0.31 – 0.46, n = 6). Relationships between females and calves of non-friends were weak to medium (mean AI = 0.18 ± 0.12, range 0.05 – 0.38, n = 36).

(v) The higher was the AI between females, the higher was the AI of their calves (Spearman coef. = 0.86, p < 0.001; Figure 5).

DISCUSSION

During our study we recorded 88 groups of two or more individually recognised giraffes. (i) The average number of individuals in a group was more than seven. This was slightly higher than in most of the studies from the wild, where usually five to six giraffes formed a group (Le Pendu et al., 2000; Leuthold and Leuthold, 1978; Shorrocks and Croft, 2009; van der Jeugd and Prins, 2000; VanderWaal et al., 2014). The number of individuals seen together in a group varied from two to 17. Group size in Bandia reserve could have been affected by limited space in fenced area, resulting in slightly larger group size. Nevertheless, giraffe density, home-range size, and group stability was found to differ across different habitats (van der Jeugd and Prins, 2000). The group size of observed giraffes in the Bandia reserve was comparable to those in the native range of other subspecies.

All but one sightings of solitary individuals were males. This corresponds to general grouping patterns of giraffes in other studies. Males may be found in groups or solitary, but females are mainly aggregated, even in a different habitat (Bercovitch and Berry, 2012, 2013; Carter et al., 2013a; Le Pendu et al., 2000). Sexual segregation of males is not connected only with sociality but may be connected with food selectivity (Estes, 1991). Younger males actively prefer to associate with animals of similar age, whereas older males, which tend to dominate mating opportunities, avoid associating with rivals (Pratt and Anderson, 1982).

The average AI in our study (excluding dyads which were never observed together) was 0.19 (range 0.02-0.76). This value is slightly higher than 0.12 as published by Bercovitch and Berry (2012) for wild giraffes. The higher AI corresponds to with greater group size reported in fenced Bandia reserve. Most of the dyads (male-male, male-female and part of the female-female dyads) did not regularly associate together, as reported by other studies (Bercovitch and Berry, 2013; Carter et al., 2013a).

(ii) The highest values of AI in mother-calf dyads corresponds to with findings from both captive and wild populations (Bashaw et al., 2007; Bercovitch and Berry, 2012). Giraffe cow reactions to their dead calves provide evidence that a mother-calf bond develops from birth (Bercovitch and Berry, 2012; Strauss and Muller, 2013) and may persist for years (Carter et al., 2013b). Such a long-term relationship would have an important influence on further association patterns of adult giraffes, resulting in formation of female-bonded kin groups.

We reported the mean AI among adult females as $0.22 \pm$ 0.15, similar to other studies using the same AI formulae (Bercovitch and Berry, 2012; Perry, 2011). Cape giraffes in Bandia showed higher associations among females than wild Thornicroft's giraffe in Luangwa, Zambia, $0.17 \pm$ 0.15 (White and Smith, 2007; Bercovitch and Berry, 2013). Moreover, we found strong relationship (AI > 0.4) in three of 21 possible giraffe female dyads, corresponding to results of Bashaw et al. (2007). Surprisingly, each of the females had just one preferred "friend", resulting in formation of three dyads of "friends" and one remaining female with strong relationship to her filial calf only. The familiar females made only dyads; no trio with strong relationship was reported. Nevertheless, the number of females in our study was very low and the level of "strong relationship" was set up arbitrary. The formation of relationships among adult female giraffe should be further tested.

Regardless the limits of the method used for associations measures, the female dyads shown non-random preference to spend time with specific individual in the same group. Patterns of giraffes associations are variable. It is possible that long-lived females experience social preferences and avoidances based on previous experiences over many years with known conspecifics (Carter et al., 2013b). It is also possible that mother-daughter or sister relationships could persist through the time (Bashaw et al., 2007). Potential advantages gained by females from associating strongly with a particular female include increased reproductive output, increased survival and psychological wellbeing (Leuthold, 1979). Stronger bonds among females may have adaptive function due to reciprocity and allomaternal care. As we do not know genetic relationships among adult and subadult individuals, we cannot assess whether the strong association persists there for years as in wild populations.

(iv) In our study adult female associated more often with a calf of familiar female (friend) than with a calf of other females. Relationships between females and calves of their friends were medium to strong and relationships between females and calves of non-friends were weak to medium. Calves of these familiar females associated together and formed a *crèche* more often than the calves of non-familiar females. This corresponds with result of Pratt and Anderson (1985) on wild giraffes. The *crèche* cohesion seems to be tighter when strong social bonds exist among mothers and giraffe's calves reared in a *crèche* have a higher probability of survival than those reared alone (Bercovitch and Berry, 2012). It is possible that personal preferences for particular conspecifics are formed in giraffe *crèche* groups (Leuthold, 1979).

Female giraffe social structure in captivity appears to reflect a continuation of mother-calf attachment (Bejder and Fletcher, 1998) and promoted allomaternal care, including allonursing. Calves' preferences for females could emerge from allomothering activities according to Perry (2011). In the wild allomothering was reported rarely, but at least one successful allonursing event was documented (Pratt and Anderson, 1985). Nevertheless, relatedness and stable composition of the herd in captivity could increase these allomothering activities.

(v) The strength of the relationship between calves depended on the strength of relationship between their mothers. This corresponds with results of Bercovitch and Berry (2013) that giraffe calves born into the same cohort have stronger social associations than calves born into different age cohorts. Association patterns of females may influence further associations in their calves, as the relationships among cohort members may persist for a long time.

CONCLUSIONS

Our research has shown that even with a small number of founders the translocation of Cape giraffes to new environment was successful. Females showed normal reproducing pattern and their social system was similar to native range and as in other giraffe subspecies across different environment. We confirmed that giraffes show non-random social preferences and that the relationships among females influence the relationships among their calves.

ACKNOWLEDGEMENTS

We are grateful to the Society for the Protection of Environment and Fauna of Senegal (SPEFS) and Bandia reserve managers, especially Georges Rezk, Christian Dering, and Souhel Fourzoli. Long term cooperation and research possibilities are supported by the Directorate of National Parks of Senegal (DPN), led by Souleye Ndiaye. Research activities were supported by CIGA 20135010, CIGA 20134217, IGA FTZ 20135123 and Postdok ČZU (ESF/MŠMT CZ.1.07/2.3.00/30.0040). We thank three anonymous referees for the improvement of the manuscript.

REFERENCES

- Al Ogoumbrabe N. (2002): Les aires protégées au Sénégal: étude du cas de la Réserve de faune de Bandia: adaptation des animaux sauvages introduits et aspect socioéconomique, UCAD Dakar.
- Antonínová M., Nežerková P., Vincke X., Al-Ogoumrabe N. (2004): Herd structure of the giant eland (Taurotragus derbianus derbianus) in the Bandia Reserve, Senegal. Agricultura Tropica et Subtropica 37: 1-5.

- Bashaw M. J. (2011): Consistency of captive giraffe behavior under two different management regimes. Zoo Biology 30: 371-378.
- Bashaw, M. J., Bloomsmith, M. A., Maple, T. L., and Bercovitch, F. B. (2007): The structure of social relationships among captive female giraffe (Giraffa camelopardalis). Journal of Comparative Psychology 121(1):46-53.
- Bejder L., Fletcher D. (1998): A method for testing association patterns of social animals. Animal Behaviour 56: 719-725.
- Bercovitch F. B., Bashaw M. J., del Castillo S. M. (2006): Sociosexual behavior, male mating tactics, and the reproductive cycle of giraffe Giraffa camelopardalis. Hormones and Behavior 50: 314-321.
- Bercovitch F. B., Berry P. S. M. (2010): Ecological determinants of herd size in the Thornicroft's giraffe of Zambia. African Journal of Ecology 48: 962-971.
- Bercovitch F. B., Berry P. S. M. (2012): Herd composition, kinship and fission–fusion social dynamics among wild giraffe. African Journal of Ecology 51: 206-216.
- Bercovitch F. B., Berry P. S. M. (2013): Age proximity influences herd composition in wild giraffe. Journal of Zoology 290: 281-286.
- Brown D.M., Brenneman R.A., Koepfli K.-P., Pollinger J.P., Mila B., Georgiadis N.J., Louis E.E., Grether G.F., Jacobs D.K., Wayne R.K. (2007): Extensive population genetic structure in the giraffe. BMC Biology 5: 57. doi:10.1186/1741-7007-5-57
- Cairns S. J., Schwager S. J. (1987): A comparison of association indices. Animal Behaviour 35: 1454-1469.
- Cameron E., Dutoit, J. (2005): Social influences on vigilance behaviour in giraffes. Animal Behaviour 69: 1337-1344.
- Carter K. D., Brand R., Carter J. K., Shorrocks B., Goldizen A. W. (2013a): Social networks, long-term associations and age-related sociability of wild giraffes. Animal Behaviour 86: 901-910.
- Carter K. D., Seddon J. M., Frere C. H., Carter J. K., Goldizen A. W. (2013b): Fission-fusion dynamics in wild giraffes may be driven by kinship, spatial overlap and individual social preferences. Animal Behaviour 85: 385-394.
- Ciofolo I., Ambouta K., Le Pendu Y. (2009): The last West African giraffes: insured survival or threatened future ? Revue D Ecologie-La Terre Et La Vie 64: 351-358.
- Ciofolo I., Le Pendu Y., Gosser A. (2000): The giraffes of Niger, the last West African giraffes. Revue D Ecologie-La Terre Et La Vie 55: 117-128.
- Dupuy A. R. (1972): Essai de réintroduction de Girafes au Parc national du Niokolo Koba (Sénégal) Dakar. Notes Africaines, IFAN Dakar No 133: 21-26.
- Estes R. D. (1991): The Behavior Guide to African Mammals. Including Hoofed Mammals, Carnivores, Primates. University of California Press, 640 p.

- Fennessy J. (2009): <u>Home range and seasonal movements of</u> <u>Giraffa camelopardalis angolensis in the northern Namib</u> Desert. African Journal of Ecology 47: 318-327.
- Fischer J., Lindenmayer D. B. (2000): An assessment of the published results of animal relocations. Biological Conservation 96: 1-11.
- Ginsberg J. R., Young T. P. (1992): Measuring association between individuals or groups in behavioural studies. Animal Behaviour 44: 377-379.
- GreeneT. V., Manne S. P., Reiter L. M. (2006): Developing models for mother–infant behaviour in Black rhinoceros and Reticulated giraffe Diceros bicornis michaeli and Giraffa camelopardalis reticulata at Brookfield Zoo, Illinois. International Zoo Yearbook 40: 372-378.
- Groves C., Grubb P. (2011): Ungulate Taxonomy. Johns Hopkins University Press.
- Hassanin A., Ropiquet A., Gourmand A. L., Chardonnet B., Rigoulet J. (2007): Mitochondrial DNA variability in Giraffa camelopardalis: consequences for taxonomy, phylogeography and conservation of giraffes in West and central Africa. Comptes Rendus Biologies 330: 265-274.
- Hejcmanová P., Hejcman M., Camara A. A., Antonínová M. (2010): Exclusion of livestock grazing and wood collection in dryland savannah: an effect on long-term vegetation succession. African Journal of Ecology 48: 408-417.
- Langman V. A. (1977): Cow-calf Relationships in Giraffe (Giraffa camelopardalis giraffa). Zeitschrift für Tierpsychologie 43: 264-286.
- Le Pendu Y., Ciofolo I. (1999): Seasonal movements of giraffes in Niger. Journal of Tropical Ecology 15: 341-353.
- Le Pendu Y., Ciofolo I., Gosser A. (2000): The social organization of giraffes in Niger. African Journal of Ecology 38: 78-85.
- Leuthold B. M. (1979): Social organization and behaviour of giraffe in Tsavo East National Park. African Journal of Ecology 17: 19-34.
- Leuthold B. M., Leuthold W. (1978): Ecology of the giraffe in Tsavo East National Park, Kenya. African Journal of Ecology 16: 1-20.
- Nezerkova-Hejcmanova P., Hejcman M., Camara A. A., Antoninova M., Pavlu V., Cerny T., Ba A. T. (2005): Analysis of the herbaceous undergrowth of the woody savanna in the Fathala Reserve, Delta du Saloum National Park (Senegal). Belgian Journal of Botany 138: 119-128.
- Nežerková P., Verner P. H., Antonínová M. (2004): The conservation programme of the Western giant eland (Taurotragus derbianus derbianus Gray 1847) in Senegal Czech Aid Development Project. Gazella 31: 87-182.
- Pérez I., Anadón J. D., Díaz M., Nicola G. G., Tella J. L., Giménez A. (2012): What is wrong with current

translocations? A review and a decision-making proposal. Frontiers in Ecology and the Environment 10: 494-501.

- Perry S. (2011): Social behaviour in captive reticulated giraffes (Giraffa camelopardalis reticulata): Analysis of enclosure use and social interactions between giraffes housed at Whipsnade Zoo. The Plymouth Student Scientist, 4: 50-65.
- Pratt D. M., Anderson V. H. (1982): Population, distribution, and behaviour of giraffe in the Arusha National Park, Tanzania. Journal of Natural History 16: 481-489.
- Pratt D. M., Anderson V. H. (1985): Giraffe social behaviour. Journal of Natural History 19: 771-781.
- Shorrocks B., Croft D. P. (2009): Necks and networks: a preliminary study of population structure in the reticulated giraffe (Giraffa camelopardalis reticulata de Winston). African Journal of Ecology 47: 374-381.
- Strauss M. K. L., Muller Z. (2013): Giraffe mothers in East Africa linger for days near the remains of their dead calves. African Journal of Ecology 51: 506-509.
- Tarou L. R., Bashaw M. J., Maple T. L. (2000): Social attachment in giraffe: Response to social separation. Zoo Biology 19: 41-51.
- van der Jeugd H. P., Prins H. H. T. (2000): Movements and group structure of giraffe (Giraffa camelopardalis) in Lake Manyara National Park, Tanzania. Journal of Zoology 251: 15-21.
- VanderWaal K. L., Wang H., McCowan B., Fushing H., Isbell L. <u>A. (2014): Multilevel social organization</u> and

<u>space use in reticulated giraffe (Giraffa camelopardalis)</u>. Behavioral Ecology 25: 17-26.

- Vincke X., Hornick J. L., Njikam N. I., Leroy P. (2005): Wildlife management in Senegal: Comparison between the Niokolo Koba National Park and the private Reserve of Bandia. Gestion de la faune sauvage au Sénégal: Comparaison du Parc national du Niokolo Koba et de la Réserve privée de Bandia 149: 232-237.
- Wey T., Blumstein D. T., Shen W., Jordán F. (2008): <u>Social</u> <u>network analysis of animal behaviour</u>: <u>a promising tool</u> for the study of sociality. Animal Behaviour 75: 333-344.
- White D. J., Smith V. A. (2007): <u>Testing measures of animal</u> <u>social association</u> <u>by computer simulation</u>. Behaviour 144: 1447-1468.
- White F. (1983): Vegetation of Africa: a descriptive memoir to accompany the UNESCO/AETFAT/UNSO vegetation map of Africa. UNESCO, Paris, 356 p.
- Whitehead H. (2009): SOCPROG programs: analysing animal social structures. Behavioral Ecology and Sociobiology 63: 765-778.
- Whitehead H., Bejder L., Andrea Ottensmeyer C. (2005): Testing association patterns: issues arising and extensions. Animal Behaviour 69: e1-e6.

Received: December 17, 2013 Accepted after revisions: March 31, 2014

Corresponding author:

Karolína Brandlová Department of Animal Sciences and Food Processing Faculty of Tropical AgriSciences Kamýcká 129 165 21 Praha Suchdol Czech Republic Phone: +420 724 048 285 E-mail: brandlova@ftz.czu.cz

6. DISCUSSION AND CONCLUSION

All the articles included in this thesis are new results from the social life of giraffes. Based on my results, it is clear that giraffes, formerly considered to be animals with weak social bonds (Estes 1991), might form a hierarchy (at least in the zoo environment), make friends (both in captivity as well as in the wild) and very frequently allonurse young who were probably the calves of females to which they have a closer social bond.

I have tested seven hypotheses explaining allonursing based on the rejection rate. These results provide evidence for reciprocal help as a potential explanation of giraffe females allonursing. Further, I would like to also analyse the frequency and duration of allonursing. Although many studies have concluded that the correlation between the frequency and duration of suckling and total milk transfer was very weak or non-existent (Mendl & Paul 1989; Birgersson & Ekvall 1994; Cameron 1999b), these parameters represent a good indicator of parent-offspring conflict (Mendl & Paul 1989; Therrien et al. 2007). Therefore, it would be interesting if the analyses of allonursing bout duration and frequency would support the same hypotheses as the rejection rate.

The allosuckling behaviour of calves was in line with the hypothesis of milk theft. They exploit the opportunity of filial nursing and join in mostly from behind. In these positions it is difficult for the female to identify the calves. Two additional hypotheses might explain why the calves need to steal the milk – the compensation hypothesis and improved nutrition hypothesis. Both of them are connected with the growth and weight of animals. However, very few previous studies focused on the basic information about giraffe weight and growth. These studies are old, and do not indicate the sample size or the subspecies of giraffe (Dorst et al. 1972; Wilson 1969; Hall-Martin 1976; Hall-Martin 1977). Therefore, I started by determining the growth functions of male and female giraffes and calculated the weight gains during giraffe ontogeny, which resulted in the article entitled "The Weight of Rothschild Giraffe—Is It Really Well Known?" as the Prague Zoo used to weigh giraffes regularly and I obtained this unique data set to analyse. Thus, in the future I would like to combine this data with allosuckling data to verify the above hypotheses.

To test the hypothesis of social benefits, which assumes that females preferentially allonurse the offspring of dominant females (Baldovino & Di Bitetti; 2008; Roulin 2002), the hierarchy had to be tested, which can be found in the article "The First Description of Dominance Hierarchy in Captive Giraffe: Not loose and Egalitarian, but Clear and Linear". The article is the first study to describe the hierarchy in captive giraffes. In general, the hierarchy could not be determined only on the basis of agonistic interaction, but on avoidance (Elliot 2006). In our study, we included avoidance as well as other agonistic interactions. In some mammals like equids, studies have shown that the measuring of avoidance and of aggressive interactions resulted in the same hierarchy (Pluháček et al. 2006; Côté 2000). In our study almost the half of all the observed interactions could be assigned to avoidance, as giraffes are primarily not aggressive (Le Pendu 2000). The second most numerous interaction was pushing. Necking was recorded mostly in males, which corresponds with the results from the wild (Coe 1967; Simmons & Scheepers 1996). In the wild, no hierarchy among giraffe females has been recorded. Nevertheless, in the Bandia reserve in Senegal I observed several cases of avoidance among adult giraffe females (unpublished data). This could indicate a clear preadaptation for hierarchy formation. Thus, it should be further worth investigating if any degree of hierarchy also exists in giraffes in the wild.

The manuscript "Giraffe nursing behaviour reflects environmental conditions" is one of the few studies which deals with the proximate factors of nursing (Jensen 1988; Hejcmanová et al. 2011). Furthermore, the research was done by the same observer using the same method in both environments, which is really a unique situation. Although more data would be better, this study provides unique results, as only a few other studies focused on the social behaviour of ungulates compares the two environments (Hejcmanová et al. 2011). This manuscript found a higher occurrence of allonursing in the zoo than in the reserve, which corresponds with the previous assumption (Packer 1992). In giraffes, only one case of allonursing in the wild has been published to date. However, many researchers confirmed that they have seen adult giraffes nursing more than one calf, taking into account that only one was filial and thus the other had to be nonfilial. On the other hand, in the Bandia reserve in Senegal I observed no successful allonursing, although several attempts of calves to suckle from a non-maternal female were noticed. I would like to stress that these calves preferred to attempt to suckle from the females which were friends of their mother (unpublished results). This could result from the fact that females associated more frequently with the calves of their friends than with the calves of non-friend females. Nevertheless, these results show that allonursing could occur in any environment. The higher incidence of allonursing in captivity could be associated with the higher population density. Thus, for giraffes, the captive conditions might amplify the strong pre-adaptation to allonurse to an extent which is one of the highest among mammals.

This thesis compiles new results from various aspects of social behaviour which were found due to the study of communal parental care, allonursing. I think that these results are not only important for our knowledge of giraffes, but I believe that they could be useful for studying mammalian behaviour in general. In addition, these results came from a "well known animal" species which has not been explored as much as it deserves. Currently, the reproduction of giraffes in European zoos is limited due to management purposes and due to psychological reasons within the European human population. Therefore, in these days such a data set cannot be collected as easily as it was in the past, which I think makes my results even more important. Last but not least, the conclusions from both environments have an applicable use for the keepers and managers of the reserve and zoos, especially in connection with the weight and health condition of the animals in the zoo and to clarify the number of animals and their habitat preferences in the nature reserve.

7. **REFERENCES**

- Alexander, G. (1988). What makes a good mother?: Components and comparative aspects of maternal behaviour in ungulates. In Proceedings of the Australian Society of Animal Production, 17, 25–41.
- Baldovino, M. C., & Di Bitetti, M. S. (2008). Allonursing in tufted capuchin monkeys (*Cebus nigritus*): milk or pacifier? Folia Primatologica, 79(2), 79-92.
- Bartoš, L., Vaňková, D., Hyánek, J., & Šiler, J. (2001a). Impact of allosucking on growth of farmed red deer calves (*Cervus elaphus*). Animal Science, 72, 493-500.
- Bartoš, L., Vaňková, D., Šiler, J., & Illmann, G. (2001b). Adoption, allonursing and allosucking in farmed red deer (*Cervus elaphus*). Animal Science, 72, 483-492.
- Bashaw, M. J., Bloomsmith, M. A., Maple, T. L., & Bercovitch, F. B. (2007). The structure of social relationships among captive female giraffe (*Giraffa camelopardalis*). Journal of Comparative Psychology, 121(1), 46-53.
- Bercovitch, F. B., & Berry, P. S. M. (2010). Ecological determinants of herd size in the Thornicroft's giraffe of Zambia. African Journal of Ecology, 48, 962-971.
- Bercovitch, F. B., & Berry, P. S. M. (2013). Age proximity influences herd composition in wild giraffe. Journal of Zoology, 290, 281-286.
- Bercovitch, F. B., & Berry, P. S. M. (2013). Herd composition, kinship and fission-fusion social dynamics among wild giraffe. African Journal of Ecology, 51(2), 206-216.
- Bercovitch, F. B., Bashaw, M. J., & del Castillo, S. M. (2006). Sociosexual behavior, male mating tactics, and the reproductive cycle of giraffe *Giraffa camelopardalis*. Hormones and Behavior, 50(2), 314-321.
- Berman, C. M. (1982). The social development of an orphaned rhesus infant on Cayo Santiago: Male care, foster mother-orphan interaction and peer interaction. American journal of Primatology, 3(1-4), 131-141.
- Birgersson, B., & Ekvall, K. (1994). Suckling time and fawn growth in fallow deer (*Dama dama*). Journal of Zoology, 232, 641–650.
- Bon, R., & Campan, R. (1996). Unexplained sexual segregation in polygamous ungulates: a defense of an ontogenetic approach. Behavioural Processes, 38(2), 131-154.
- Boness, D. J. (1990). Fostering behavior in Hawaiian monk seals: is there a reproductive cost? Behavioral Ecology and Sociobiology, 27(2), 113-122.

- Bradley, R. M. (1968). Some aspects of the ecology of the warthog (Phacochoerus aethiopicus Pallas) in Nairobi National Park (Doctoral dissertation, University of East Africa).
- Brandlová, K., Bartoš, L., & Haberová, T. (2013). Camel calves as opportunistic milk thefts? The first description of allosuckling in domestic bactrian camel (*Camelus bactrianus*). PLoS One, 8(1), e53052. <u>http://dx.doi.org/10.1371/journal.pone.0053052</u>.
- Brenneman, R. A., Louis Jr, E. E., & Fennessy, J. (2009). Genetic structure of two populations of the Namibian giraffe, *Giraffa camelopardalis angolensis*. African Journal of Ecology, 47(4), 720-728.
- Brown, D. M., Brenneman, R. A., Georgiadis, N. J., Koepfli, K-P., Pollinger, J. P., Mila,B., Louis Jr., E., Grether, G. F., Jakobs, D. K., & Wayne, R. K. (2007). ExtensivePopulation Genetic Structure in the Giraffe. BMC Biology, 5, 57.
- Bshary, R., & Oliveira, R. F. (2015). Cooperation in animals: toward a game theory within the framework of social competence. Current Opinion in Behavioral Sciences, 3, 31-37.
- Byers, J. A., & Bekoff, M. (1981). Social, spacing, and cooperative behavior of the collared peccary, *Tayassu tajacu*. Journal of Mammalogy, 62(4), 767-785.
- Camenzind, F. J. (1978). Behavioral ecology of coyotes on the national elk refuge, Jackson, Wyoming. Coyotes: biology, behavior, and management. Academic press, New York, 267-294. In Packer et al. 1992. A comparative analysis of nonoffspring nursing. Animal Behaviour, 43(2), 265-281.
- Cameron, E. Z., Linklater, W. L., Stafford, K. J., & Minot, E. O. (1999a). A case of cooperative nursing and offspring care by mother and daughter feral horses. Journal of Zoology, 249, 469-493.
- Cameron, E. Z., Stafford, K. J., Linklater, W. L., & Veltman, C. J. (1999b). Suckling behaviour does not measure milk intake in horses, *Equus caballus*. Animal behaviour, 57(3), 673-678.
- Carl, G. R., & Robbins, C. T. (1988). The energetic cost of predator avoidance in neonatal ungulates: hiding versus following. Canadian Journal of Zoology, 66(1), 239-246.
- Carter K. D., Brand R., Carter J. K., Shorrocks B., & Goldizen A. W. (2013a). Social networks, long-term associations and age-related sociability of wild giraffes. Animal Behaviour, 86, 901-910.

- Carter, K. D., Seddon, J. M., Frere, C. H., Carter, J. K., & Goldizen, A. W. (2013b). Fission- fusion dynamics in wild giraffes may be driven by kinship, spatial overlap and individual social preferences. Animal Behaviour, 85(2), 385-394.
- Cassinello, J. (1999). Allosuckling behaviour in *Ammotragus*. Zeitschrift für Saugetierkunde, 64(6), 363-370.
- Chism, J. B. (1980). A comparison of development and mother-infant relations in patas and talapoin monkeys. University of California, Berkeley. In Packer et al. 1992. A comparative analysis of nonoffspring nursing. Animal Behaviour, 43(2), 265-281.
- Ciszek, D. (2000). New colony formation in the "highly inbred" eusocial naked mole-rat: outbreeding is preferred. Behavioral Ecology, 11(1), 1-6.
- Clarke, M. R., & Glander, K. E. (1981). Adoption of infant howling monkeys (*Alouatta palliata*). American Journal of Primatology, 1(4), 469-472.
- Clutton-Brock, T. (2002). Breeding together: kin selection and mutualism in cooperative vertebrates. Science, 296(5565), 69-72.
- Clutton-Brock, T. H. (2009). Cooperation between non-kin in animal societies. Nature, 462(7269), 51-57.
- Clutton-Brock, T. H. (1991). *The evolution of parental care*. Princeton University Press. Princeton, New Jersey, USA: 352 pp.
- Clutton-Brock, T. H., & Harvey, P. H. (1979). Comparison and Adaptation. Proceedings of the Royal Society of London. Series B. Biological Sciences, 205, 547-565.
- Coe, M. J. (1967). Necking behaviour in giraffe. Journal of Zoology, 151, 313.
- Côté, S. D. (2000). Dominance hierarchies in female mountain goats: stability, aggressiveness and determinants of rank. Behaviour, 137(11), 1541-1566.
- Dagg, A. I. (1970). Tactile encounters in a herd of captive giraffes. Journal of Mammalogy, 51(2), 279-287.
- Dagg, A. I., & Foster, J. B. (1976). *The giraffe: its biology, behaviour, and ecology*. Van Nostrand Reinhold. New York, USA: 210 pp.
- Darwin, C. (1871). The descent ofman. The Great Books of the Western World, 49, 320.
- Digby, L.J. (1995). Infant care, infanticide, and female reproductive strategies in polygynous groups of common marmosets (*Callithrix jacchus*). Behavioural Ecology and Sociobiology, 37, 51-61.
- Doolan, S. P., & Macdonald, D. W. (1999). Co-operative rearing by slender-tailed meerkats (*Suricata suricatta*) in the Southern Kalahari. Ethology, 105(10), 851-866.

- Dorst, J., & Dandelot, P., Favarger S. (1972). *Guide des grands mammifères d'Afrique: Neuch^atel.* Delachaux & Niestlé. Paris, France: 286 pp.
- Dowell, S. (2005). *Mother-Pup recognition behaviour, pup vocal signatures and allosuckling in the New Zealand fur seal, Arctocephalus forsteri.* (Doctoral dissertation, University of Canterbury).
- Drábková, J., Bartošová, J., Bartoš, L., Kotrba, R., Pluháček, J., Švecová, L., Dušek, A., & Kott, T. (2008). Sucking and allosucking duration in farmed red deer (*Cervus elaphus*). Applied Animal Behaviour Science, 113, 215-223.
- Dugdale, H. L., Ellwood, S. A., & Macdonald, D. W. (2010). Alloparental behaviour and long-term costs of mothers tolerating other members of the group in a plurally breeding mammal. Animal Behaviour, 80(4), 721-735.
- East, R. (Compiler). (1999). *African Antelope Database 1998*. IUCN, Gland. Switzerland and Cambridge, UK: 434 pp.
- Ebensperger, L. A., Veloso, C., & Wallem, P. K. (2002). Do female degus communally nest and nurse their pups? Journal of Ethology, 20(2), 143-146.
- Eberle, M., & Kappeler, P. M. (2006). Family insurance: kin selection and cooperative breeding in a solitary primate (*Microcebus murinus*). Behavioral Ecology and Sociobiology, 60, 582-588.
- Ekvall, K. (1998). Effects of social organization, age and aggressive behaviour on allosuckling in wild fallow deer. Animal Behaviour, 56, 695–703.
- Elliot, A. J. (2006). The hierarchical model of approach-avoidance motivation. Motivation and emotion, 30(2), 111-116.
- Engelhardt, S. C. (2016). *Cooperative breeding in reindeer (Rangifer tarandus): testing the hypothesized causes of allosuckling and allonursing* (Doctoral dissertation, Concordia University).
- Engelhardt, S. C., Weladji, R. B., Holand, Ø., & Nieminen, M. (2016a). Allosuckling in reindeer (*Rangifer tarandus*): a test of the improved nutrition and compensation hypotheses. Mammalian Biology-Zeitschrift für Säugetierkunde, 81(2), 146-152.
- Engelhardt, S. C., Weladji, R. B., Holand, Ø., de Rioja, C. M., Ehmann, R. K., & Nieminen, M. (2014). Allosuckling in reindeer (*Rangifer tarandus*): milk-theft, mismothering or kin selection? Behavioural Processes, 107, 133-141.

- Engelhardt, S. C., Weladji, R. B., Holand, Ø., Røed, K. H., & Nieminen, M. (2015). Evidence of reciprocal allonursing in reindeer, *Rangifer tarandus*. Ethology, 121(3), 245-259.
- Engelhardt, S. C., Weladji, R. B., Holand, Ø., Røed, K. H., & Nieminen, M. (2016b). Allonursing in reindeer, *Rangifer tarandus*: a test of the kin-selection hypothesis. Journal of Mammalogy, 81, 146 – 152.
- Espmark, Y. (1971). Individual recognition by voice in reindeer mother-young relationship. Field observations and playback experiments. Behaviour, 295-301.
- Estes, R. (1991). *The behavior guide to African mammals*. University of California Press. Berkeley and Los Angeles, California, USA: 611 pp.
- Estes, R. D., & Estes, R. K. (1979). The birth and survival of wildebeest calves. Zeitschrift für Tierpsychologie, 50(1), 45-95.
- Fanis, E. D., & Jones, G. (1996). Allomaternal care and recognition between mothers and young in pipistrelle bats (*Pipistrellus pipistrellus*). Journal of Zoology, 240(4), 781-787.
- Fennessy, J. (2008). An overview of giraffe giraffa camelopardalis taxonomy, distribution and conservation status, with a Namibian comparative and focus on the Kunene Region. Journal-Namibia Scientific Society, 56, 65-81.
- Fennessy, J., & Brown, D. (2010). *Giraffa camelopardalis*. The IUCN Red List of Threatened Species 2010:

e.T9194A12968471. http://dx.doi.org/10.2305/IUCN.UK.2010-

2.RLTS.T9194A12968471.en. Downloaded on 27 July 2016

- Fennessy, J., Bock, F., Tutchings, A., Brenneman, R., & Janke, A. (2013). Mitochondrial DNA analyses show that Zambia's South Luangwa Valley giraffe (*Giraffa camelopardalis thornicrofti*) are genetically isolated. African Journal of Ecology, 51(4), 635-640.
- Fisher, D. O., Blomberg, S. P., & Owens, I. P. F. (2002). Convergent maternal care strategies in ungulates and macropods. Evolution, 56(1), 167-176.
- Fullerton, C., Berryman, J. C., & Porter, R. H. (1974). On the nature of mother-infant interactions in the guinea-pig (*Cavia porcellus*). Behaviour, 48(1), 145-156.
- Gerlach, G., & Bartmann, S. (2002). Reproductive skew, costs, and benefits of cooperative breeding in female wood mice (*Apodemus sylvaticus*). Behavioral Ecology, 13, 408–418.

- Gero, S., Engelhaupt, D., Rendell, L., & Whitehead, H. (2009). Who cares? Betweengroup variation in alloparental caregiving in sperm whales. Behavioral Ecology, 20(4), 838-843.
- Gittleman, J. L., & Thompson, S. D. (1988). Energy allocation in mammalian reproduction. American Zoologist, 28, 863-875.
- Gould, L. (1992). Alloparental care in free-ranging Lemur catta at Berenty Reserve, Madagascar. Folia Primatologica, 58(2), 72-83.
- Greene, T. V., Manne, S. P., & Reiter, L. M. (2006). Developing models for motherinfant behaviour in Black rhinoceros and Reticulated giraffe *Diceros bicornis michaeli* and *Giraffa camelopardalis reticulata* at Brookfield Zoo, Illinois. International Zoo Yearbook, 40, 372-378.
- Groves, C., & Grubb, P. (2011). *Ungulate taxonomy*. Johns Hopkins University Press. Baltimore, USA: 317 pp.
- Grubb, P. (2005). Artiodactyla. In: D.E. Wilson and D.M. Reeder (eds), Mammal Species of the World. A Taxonomic and Geographic Reference (3rd ed), pp. 637-722. Johns Hopkins University Press. Baltimore, USA: 2000 pp.
- Gubernick, D. J. (1981). Parental care in mammals. Springer Science & Business Media. Plenum press. New York, USA: 460 pp.
- Guimaraes, A. (1998). Ecology and social behavior of buffy-headed marmosets, *Callithrix flaviceps*. Neotropical Primates, 6(2), 51 52.
- Hall-Martin, A. J. (1976). Dentition and age determination of the giraffe *Giraffa* camelopardalis. Journal of Zoology, 180, 263–289.
- Hall-Martin, A. J. (1977). Giraffe weight estimation using dissected leg weight and body measurements. Journal of Wildlife Management, 41, 740–745.
- Hassanin, A., Ropiquet, A., Gourmand, A. L., Chardonnet, B., & Rigoulet, J. (2007). Mitochondrial DNA variability in *Giraffa camelopardalis*: consequences for taxonomy, phylogeography and conservation of giraffes in West and central Africa. Comptes Rendus Biologies, 330, 265-274.
- Hayes, L. D. (2000). To nest communally or not to nest communally: a review of rodent communal nesting and nursing. Animal Behaviour, 59, 677–688.
- Hayes, L. D., & Solomon, N. G. (2004). Costs and benefits of communal rearing to female prairie voles (*Microtus ochrogaster*). Behavioral Ecology and Sociobiology, 56, 585–593.

- Hejcmanová, P., Vymyslická, P., Koláčková, K., Antonínová, M., Havlíková, B, Stejskalová,
 - M., Policht, R., &Hejcman, M. (2011). Suckling behaviour of eland antelopes (*Taurotragus spp.*) under semi-captive and farm conditions. Journal of Ethology, 29, 161-168.
- Hoeck, H. N., Klein, H., & Hoeck, P. (1982). Flexible Social Organization in Hyrax. Zeitschrift für Tierpsychologie, 59(4), 265-298.
- Hoogland, J. L., Tamarin, R. H., & Levy, C. K. (1989). Communal nursing in prairie dogs. Behavioral Ecology and Sociobiology, 24(2), 91-95.
- Hoogland, J. L. (2009). Nursing of own and foster offspring by Utah prairie dogs (*Cynomys parvidens*). Behavioral ecology and sociobiology, 63(11), 1621-1634.
- Horwich, R. H., Kitchen, C., Wangel, M., & Ruthe R. (1983). Behavioral development in okapis and giraffes. Zoo Biology, 2, 105-125.
- Jensen, P. (1988). Maternal behaviour and mother—young interactions during lactation in free-ranging domestic pigs. Applied animal behaviour science, 20(3), 297-308.
- Jones, J. D., & Treanor, J. J. (2008). Allonursing and cooperative birthing behavior in Yellowstone bison, *Bison bison*. Canadian Field-Naturalist, 122(2), 171-172.
- Kaleta, T., & Marczewska. S. (2007). The observations concerning reproduction and young development in captive giraffe (*Giraffa camelopardalis*) at Warsaw ZOO. Annals of Warsaw University of Life Sciences-SGGW. Animal Science, 44.
- Kaufman, G. W., Siniff, D. B., & Reichle, R. (1975). Colony behavior of weddell seals, *Leptonychotes weddelli*, at Hutton Cliffs, Antarctica. Rapports et Proces-Verbaux des Reunions (Denmark).
- Kessler, S. E., & Nash, L. T. (2010). Grandmothering in Galago senegalensis braccatus (*Senegal galago*). African Primates, 7(4).
- King, W. J., Forsyth, D. M., Coulson, G., & Festa-Bianchet, M. (2015). Adoption in eastern grey kangaroos: a consequence of misdirected care? PloS one,10(5), 0125182.
- Kingdon, J. (2015). *The Kingdon Field Guide to African Mammals*. Bloomsbury Publishing. London, UK: 640 pp.
- Kingdon, J. (1997). The Kingdon Field Guide to African Mammals. Academic Press. London, UK: 464 pp.

- Kleiman, D. G. (1969). Maternal care, growth rate, and development in the noctule (*Nyctalus noctula*), pipistrelle (*Pipistrellus pipistrellus*), and serotine (*Eptesicus serotinus*) bats. Journal of Zoology, 157(2), 187-211.
- Klopfer, P. H., & Hailman, J. P. (1967). An Introduction to Animal Behaviour, Ethology's First Century. Prentice-Hall. Oxford, UK: 297 pp.
- Knight, M. H., Jaarsveld, A. S., & Mills, M. G. L. (1992). Allo-suckling in spotted hyaenas (*Crocuta crocuta*): an example of behavioural flexibility in carnivores. African Journal of Ecology, 30(3), 245-251.
- Komdeur, J. (1994). The effect of kinship on helping in the cooperative breeding Seychelles warbler (*Acrocephalus sechellensis*). Proceedings of the Royal Society of London B: Biological Sciences, 256(1345), 47-52.
- Kovacs, K. M. (1987). Maternal behaviour and early behavioural ontogeny of grey seals (*Halichoerus grypus*) on the Isle of May, UK. Journal of Zoology, 213(4), 697-715.
- König, B. (2006). Non-offspring nursing in mammals: general implications from a case study on house mice. In *Cooperation in primates and humans* (pp. 191-205). Springer Berlin Heidelberg.
- Krebs, J.R.; Davies, N.B. 1981. An introduction to behavioural ecology. Blackwell scientific publications. Oxford, UK: 520 pp.
- Landete-Castillejos, T., Garcia, A., Garde, J., & Gallego, L. (2000). Milk intake and production curves and allosuckling in captive Iberian red deer, Cervus elaphus hispanicus. Animal Behaviour, 60(5), 679-687.
- Landete-Castillejos, T., García, A., Gomez, J. A., Berruga, M. I., & Gallego, L. (2005). Effects of birth date and order in lactation performance of Iberian red deer (*Cervus elaphus hispanicus*). Journal of Dairy Science, 88, 154–158.
- Langman, V. A. (1977). Cow-calf Relationships in Giraffe (*Giraffa camelopardalis giraffa*). Zeitschrift für Tierpsychologie, 43, 264-286.
- Le Pendu, Y., Ciofolo, I., & Gosser, A. (2000). The social organization of giraffes in Niger. African Journal of Ecology, 38, 78-85.
- Leung, E. S., Vergara, V., & Barrett-Lennard, L. G. (2010). Allonursing in captive belugas (*Delphinapterus leucas*). Zoo biology, 29(5), 633-637.
- Leuthold, B. M., & Leuthold, W. (1978). Daytime activity patterns of gerenuk and giraffe in Tsavo National Park, Kenya. African Journal of Ecology, 16(4), 231-243.

- Lidfors, L., & Jensen, P. (1988). Behaviour of free-ranging beef cows and calves. Applied Animal Behaviour Science, 20(3), 237-247.
- Lukas, D., & Clutton-Brock, T. H. (2012). Cooperative breeding and monogamy in mammalian societies. Proceedings of the Royal Society of London B: Biological Sciences, 279, 2151–2156.
- Lunn, N. J., Paetkau, D., Calvert, W., Atkinson, S., Taylor, M. & Strobeck, C. (2000). Cub adoption by polar bears (*Ursus maritimus*): determining relatedness with microsatellite markers. Journal of Zoology, 251, 23–30.
- Macdonald, D. W. (1979). 'Helpers' in fox society. Nature, 282, 69-71.
- Macdonald, D. W. (1981). Dwindling resources and the social behaviour of capybaras, (*Hydrochoerus hydrochaeris*; Mammalia). Journal of Zoology, 194(3), 371-391.
- Macdonald, D. W., Apps, P. J., Carr, G. M., & Kerby, G. (1987). Social dynamics, nursing coalitions and infanticide among farm cats, *Felis catus*. Ethology, 28, 66.
- MacLeod, K. J., Nielsen, J. F., & Clutton-Brock, T. H. (2013). Factors predicting the frequency, likelihood and duration of allonursing in the cooperatively breeding meerkat. Animal Behaviour, 86, 1059–1067.
- McKay, G. M. (1973). Behavior and ecology of the Asiatic elephant in southeastern Ceylon (No. 125). Washington, DC: Smithsonian Institution Press.
- Maniscalco, J. M., Harris, K. R., Atkinson, S., & Parker, P. (2007). Alloparenting in Steller sea lions (*Eumetopias jubatus*): correlations with misdirected care and other observations. Journal of Ethology, 25(2), 125-131.
- Manson, J.H. (1999). Infant handling in wild *Cebus capucinus*: testing bonds between females? Animal Behaviour, 57, 911 921.
- Mendl, M., & Paul, E.S. (1989). Observations of nursing and suckling behaviour as an indicator of milk transfer and parental investment. Animal Behaviour. 37, 513–514.
- Mennella, J. A., Blumberg, M. S., McClintock, M. K., & Moltz, H. (1990). Inter-litter competition and communal nursing among Norway rats: advantages of birth synchrony. Behavioral Ecology and Sociobiology, 27, 183–190.
- Merchant, J. C. (1976). Breeding biology of the agile wallaby, *Macropus agilis* (Gould)(Marsupialia: Macropodidae), in captivity. Wildlife Research, 3(2), 93-103.
- Milligan, L. A., Gibson, S. V., Williams, L. E., & Power, M. L. (2008). The composition of milk from Bolivian squirrel monkeys (*Saimiri boliviensis boliviensis*). American journal of primatology, 70(1), 35-43.

- Mitchell, G., Van Sittert, S.J., & Skinner, J. D. (2009). Sexual selection is not the origin of long necks in giraffes. Journal of Zoology, 278, 281–286.
- Mumme, R. L. (1997). A bird's-eye view of mammalian cooperative breeding. Cooperative breeding in mammals. Cambridge University Press, Cambridge, 364-388.
- Murphey, R. M., Paranhos da Costa, M. J. R., Gomes da Silva, R., & de Souza, R. C. (1995). Allonursing in river buffalo, *Bubalus bubalis* e nepotism, incompetence, or thievery. Animal Behaviour, 49(6), 1611-1616.
- Nakamichi, M., Murata, C., Eto, R., Takagi, N., & Yamada, K. (2015). Daytime mothercalf relationships in reticulated giraffes (*Giraffa cameloparadalis reticulate*) at the Kyoto City Zoo. Zoo Biology, 34(2), 110–117.
- Nunez, C. M., Adelman, J. S., & Rubenstein, D. I. (2013). A free-ranging, feral mare *Equus caballus* affords similar maternal care to her genetic and adopted offspring. American Naturalist, 182, 674-681.
- Olléová, M., Pluháček, J., & King, S. R. B. (2012). Effect of social system on allosuckling and adoption in zebras. Journal of Zoology, 288, 127-134.
- Ono, K. A., Boness, D. J., & Oftedal, O. T. (1987). The effect of a natural environmental disturbance on maternal investment and pup behavior in the California sea lion. Behavioral Ecology and Sociobiology, 21(2), 109-118.
- Packard, J. M., Seal, U. S., Mech, L. D., & Plotka, E. D. (1985). Causes of reproductive failure in two family groups of wolves (*Canis lupus*). Zeitschrift für Tierpsychologie, 68(1), 24-40.
- Packer, C., Lewis, S., & Pusey, A. (1992). A comparative analysis of nonoffspring nursing. Animal Behaviour, 43(2), 265-281.
- Paul, M., & Bhadra, A. (2016). Selfish Pups: Weaning Conflict and Milk Theft in Free-Ranging Dogs. arXiv preprint arXiv:1607.00561.
- Pauw, A. (2000). Parental care in a polygynous group of bat-eared foxes, Otocyon megalotis (Carnivora: Canidae). African Zoology, 35(1), 139-145.
- Pélabon, C., Yoccoz, N. G., Ropert-Coudert, Y., Caron, M., & Peirera, V. (1998). Suckling and allosuckling in captive fallow deer (*Dama dama*, Cervidae). Ethology, 104(1), 75-86.

- Pereira, M. E., Klepper, A., & Simons, E. L. (1987). Tactics of care for young infants by forest-living ruffed lemurs (*Varecia variegata variegata*): Ground nests, parking, and biparental guarding. American Journal of Primatology,13(2), 129-144.
- Pereira, M. E., & Izard, M. K. (1989). Lactation and care for unrelated infants in forestliving ringtailed Lemurs. American Journal of Primatology, 18(2), 101-108.
- Pitcher, B. J., Ahonen, H., Charrier, I., & Harcourt, R. G. (2011). Allosuckling behavior in the Australian sea lion (*Neophoca cinerea*): An updated understanding. Marine Mammal Science, 27(4), 881-888.
- Pluháček, J., Bartoš, L., & Čulík, L. (2006). High-ranking mares of captive plains zebra *Equus burchelli* have greater reproductive success than low-ranking mares. Applied Animal Behaviour Science, 99(3), 315-329.
- Pluháček, J., & Bartošová, J. (2011). A case of suckling and allosuckling behaviour in captive common hippopotamus. Mammalian Biology, 76, 380-383.
- Pluháček, J., Bartošová, J., & Bartoš, L. (2011). A case of adoption and allonursing in captive plains zebra (*Equus burchellii*). Behavioural Processes, 86(2), 174.177.
- Pratt, D. M., & Anderson, V. H. (1979). Giraffe cow-calf relationships and social development of the calf in the Serengeti. Zeitschrift f
 ür Tierpsychologie, 51(3), 233-251.
- Pusey, A. E., & Packer, C. (1994). Non-offspring nursing in social carnivores: minimizing the costs. Behavioral Ecology, 5(4), 362-374.
- Ralls, K., Kranz, K., & Lundrigan. B. (1986). Mother-young relationships in captive ungulates: variability and clustering. Animal Behaviour, 34(1), 134-145.
- Réale, D., Bousses, P., & Chapuis, J. L. (1999). Nursing behaviour and mother–lamb relationships in mouflon under fluctuating population densities. Behavioural processes, 47(2), 81-94.
- Riedman, M. L. (1982). The evolution of alloparental care and adoption in mammals and birds. Quarterly Review of Biology, 57(4), 405-435.
- Riedman, M. L., & Le Boeuf, B. J. (1982). Mother-pup separation and adoption in northern elephant seals. Behavioral Ecology and Sociobiology, 11(3), 203-215.
- Rood, J. P. (1972). Ecological and behavioural comparisons of three genera of Argentine cavies. Animal Behaviour Monographs, 5, 1IN1-83IN4.
- Roulin, A. (2002). Why do lactating females nurse alien offspring? A review of hypotheses and empirical evidence. Animal Behaviour, 63, 201-208.

- Roulin, A., & Heeb, P. (1999). The immunological function of allosuckling. Ecology Letters, 2(5), 319-324.
- Russell, J. K. (1983). Altruism in coati bands: nepotism or reciprocity. Social behavior of female vertebrates, 263-290.
- Sadleir, R.M.F.S. (1984). Ecological consequences of lactation. Acta Zoologica Fennica, 171, 179–182.
- Sakai, M., Kita, Y. F., Kogi, K., Shinohara, M., Morisaka, T., Shiina, T., & Inoue-Murayama, M. (2016). A wild Indo-Pacific bottlenose dolphin adopts a socially and genetically distant neonate. Scientific reports, 6.
- Sargeant, E. J., Wikberg, E. C., Kawamura, S., & Fedigan, L. M. (2015). Allonursing in white-faced capuchins (*Cebus capucinus*) provides evidence for cooperative care of infants. Behaviour, 152(12-13), 1841-1869.
- Schaller, G. B. (1967). The deer and the tiger: a study of wildlife in India. University of Chicago Press. Chicago, USA: 384 pp.
- Simmons, R. E., & Scheepers, L. (1996). Winning by a neck: Sexual selection in the evolution of giraffe. American Naturalist, 148, 771–786.
- Smith, A. C., Tirado Herrera, E. R., Buchanan-Smith, H. M., & Heymann, E. W. (2001). Multiple breeding females and allo-nursing in a wild group of moustached tamarins (*Saguinus mystax*). Neotrop Primates, 9(2), 67-69.
- Smithers, R. H. N. (1983). The Mammals of the Southern African Subregion. University of Pretoria. Pretoria, South African Republic.
- Solomon, N. G., & French, J. A. (1997). The study of mammalian cooperative breeding. In N. G. Solomon & J. A. French (Eds.), *Cooperative breeding in mammals* (pp. 1– 10). Cambridge, U.K.: Cambridge University Press.
- Suraud, J. P., Fennessy, J., Bonnaud, E., Issa, A. M., Fritz, H., & Gaillard, J. M. (2012). Higher than expected growth rate of the endangered West African giraffe *Giraffa camelopardalis peralta*: a successful human–wildlife cohabitation. Oryx, 46(04), 577-583.
- Takamatsu, A. T. (2007). *Aloamamentação em cobaias Cavia porcellus* (Doctoral dissertation, Universidade de São Paulo).
- Tanaka, I. (2004). Non-offspring nursing by a nulliparous pregnant female just before first parturition in free-ranging Japanese macaques. Primates, 45, 205 – 206.

- Tarou, L. R., Bashaw, M. J., & Maple, T. L. (2000). Social attachment in giraffe: Response to social separation. Zoo Biology, 19, 41-51.
- Thalmann, U., Müller, A. E., Kerloc'h, P., & Zaramody, A. (2007). Non-maternal infant care in wild Silky Sifakas (*Propithecus candidus*). Lemur News, *6*, 11-16.
- Therrien, J. F., Côté, S.D., Festa-Bianchet, M., & Ouellet, J. P. (2007). Maternal care in white-tailed deer: trade-off between maintenance and reproduction under food restriction. Animal Behaviour, 75, 235–243.
- Trillmich, F. (1981). Mutual mother-pup recognition in Galapagos fur seals and sea lions: cues used and functional significance. Behaviour, 78(1), 21-42.
- Trivers, R. L. (1974). Parent-offspring conflict. American zoologist, 14(1), 249-264.
- Tučková, V., Šumbera, R., & Čížková, B. (2016). Alloparental behaviour in Sinai spiny mice Acomys dimidiatus: a case of misdirected parental care? Behavioral Ecology and Sociobiology, 70(3), 437-447.
- van der Jeugd, H. P., & Prins, H. H. T. (2000). Movements and group structure of giraffe *(Giraffa camelopardalis)* in Lake Manyara National Park, Tanzania. Journal of Zoology, 251, 15-21.
- Vidya, T. N. C. (2014). Novel behaviour shown by an Asian elephant in the context of allomothering. *Acta ethologica*, 17(2), 123-127.
- Víchová, J., & Bartoš, L. (2005). Allosuckling in cattle: gain or compensation? Applied Animal Behaviour Science, 94(3-4), 223-235.
- Webb, J. N., Houston, A. I., McNamara, J. M., & SzéKely, T. (1999). Multiple patterns of parental care. Animal Behaviour, 58(5), 983-993.
- Wilson, V. J. (1969). The large mammals of the Matopos National Park. National Museums of Southern Rhodesia. Arnoldia 4:1–32.
- Wilkinson, D. M., & Ruxton, G. D. (2012) Understanding selection for long necks in different taxa. Biological Reviews, 87, 616–630.
- Wilkinson, G. S. (1992). Communal nursing in the evening bat, *Nycticeius humeralis*. Behavioral Ecology and Sociobiology, 31, 225–235.
- Zapata, B., Correa, L., Soto-Gamboa, M., Latorre, E., González, B. A., & Ebensperger, L. A. (2010). Allosuckling allows growing offspring to compensate for insufficient maternal milk in farmed guanacos (*Lama guanicoe*). Applied Animal Behaviour Science, 122(2), 119-126.

- Zapata, B., Gaete, G., Correa, L., González, B., & Ebensperger, L. A. (2009a). A case of allosuckling in wild guanacos (*Lama guanicoe*). Journal of Ethology, 27(2), 295-297.
- Zapata, B., González, B. A., & Ebensperger, L. A. (2009b). Allonursing in captive guanacos, *Lama guanicoe*: milk theft or misdirected parental care? Ethology, 115(8), 731,737.

8. LIST OF APPENDICES

Appendix 1: Overview of allonursing for individual species

Appendix 2: Herd composition and changes in individual zoos

Table 1: Herd composition in Prague zoo

Table 2: Herd composition inf Olomouc zoo

 Table 3: Herd composition in Liberec zoo

Table 4: Herd composition of Rothschild's giraffes in Dvůr Králové zoo

Table 5: Herd composition of Reticulated giraffes in Dvůr Králové zoo

Appendix 3: Feed ration in individual zoos

Table 1: Feed ration in Prague zoo Table 2: Feed ration in Olomouc zoo Table 3: Feed ration in Liberec zoo Table 4: Feed ration in Dvůr Králové zoo

Appendix 1: Overview of allonursing for individual species

Species	Common name	Taxon	Possible explanation of allonursing	Source
Acomys dimidiatus	Sinai spiny mice	Rodentia	Misdirected parental care	Tučková et al. 2016
Alcelaphus buselaphus	Coke's hartebeest	Cetartiodactyla	Missing	R.D. Estes - pers. com. In Packer et al. 1992
Alouatta palliata	Mantled howler	Primates	Adoption	Clarke & Glander 1981
Ammotragus	Barbary sheep	Cetartiodactyla	Missing	Cassinello 1999
Antilocapra americana	Pronghorn	Cetartiodactyla	Milk theft	J. Byers - pers. com. In Packer 1992
Apodemus sylvaticus	Wood mouse	Rodentia	Kin selection	Gerlach & Bartmann 2002
Arctocephalus forsteri	New Zealand fur seal	Carnivora	Milk theft	Dowell 2005
Arctocephalus tropicalis	Subantarctic fur seal	Carnivora	Milk theft	dey Bruyn 2009
Artocephalus galapagoensis	Galapagos fur seal	Carnivora	Milk theft	Trillmich 1981
Axis axis	Chital	Cetartiodactyla	Missing	Schaller 1967
Bison bison	Bison	Cetartiodactyla	Reciprocity*	J. Berger & J. Wolff - pers. com. In Packer et al. 1992; Jones & Treanor 2008
Bos primigenius	Cattle	Cetartiodactyla	Compensation	Víchová & Bartoš 2005
Bos taurus	Cattle	Cetartiodactyla	Milk theft	Lidfords & Jensen 1988
Bubalus bubalis	Water buffalo	Cetartiodactyla	Misdirected parental care	Murphey et al. 1991; 1995
Callinthrix flaviceps	Buffy-headed marmoset	Primates	Missing	Guimaraes 1998
Callinthrix jacchus	Common marmoset	Primates	Social benefit	Digby 1995
Camelus bactrianus	Camels	Cetartiodactyla	Milk theft	Brandlová et al. 2013
Canis familiaris	Free-ranging dogs	Carnivora	Kin selection and milk theft	Paul & Bhadra 2016
Canis lupus	Wolf	Carnivora	Missing	Packard et al. 1985
Canis patrans	Coyote	Carnivora	Missing	Camenzind 1978
Capra hircus	Feral goat	Cetartiodactyla	Missing	R. Dunbar & P. Klopfer - pers. com. In Packer et al. 1992
Carollia perspicillata	Short-tailed fruitbat	Chiroptera	Missing	T. Fleming - pers. com. In Packer et al. 1992
Cavia aperea	Cavy	Rodentia	Missing	Rood 1972

Species	Common name	Taxon	Possible explanation of allonursing	Source
Cavia porcellus	Domestic guinea pig	Rodentia	Improved nutrition and milk theft	Fullerton et al. 1974; Takamatsu 2007
Cebus capucinus	White-faced capucin	Primates	Reciprocity	Manson, 1999; Sargeant et al. 2015
Cebus nigritus	Tufted capuchin monkeys	Primates	Social benefit	Baldovino & Bitetti 2007
Cebus olivaceus	Wedge-capped capuchin	Primates	Social benefit	T.G. O Brien - pers. com. In Packer et al. 1992
Cervus elaphus	Red deer	Cetartiodactyla	Milk theft, improved nutrition and misdirected parental care	F. Guiness & M. Marquez - pers. com. In Packer et al. 1992; Bartoš et al. 2001ab; Drábková et al. 2008
Cervus elaphus hispanicus	Iberian red deer	Cetartiodactyla	Compensation	Landete-Castillejos et al. 2000
Connchaetes taurinus	Wildebeeste	Cetartiodactyla	Missing	Estes & Estes 1979
Crocuta crocuta	Spotted hyaena	Carnivora	Kin selection and social benefit	M. East, L. Frank, H. Hofer, K. Holekamp, G. Mills & L. Smale - pers. com. In Packer et al. 1992; Knight et al. 1992
Cynomys ludovicianus	Black-tailed prairie dog	Carnivora	Kin selection	Hoogland et al. 1989
Cynomys parvidens	Utah prairie dogs	Carnivora	Reciprocity and kin selection	Hoogland 2009
Dama dama	Fallow deer	Cetartiodactyla	Kin selection and compensation	Ekvall, 1998; Pélabon et al. 1998
Delphinapterus leucas	Beluga	Cetartiodactyla	Missing	Leung et al. 2010
Ectophylla alba	Honduran white bat	Chiroptera	Milk theft	A. Brooke - pers. com. In Packer et al. 1992
Elephas maximus	Asiatic elephant	Proboscidea	Missing	McKay 1973; Vidya 2014
Enhydra lutris nereis	California sea otter	Carnivora	Milk theft	M. Riedman - pers. com. In Packer et al. 1992
Equus burchellii	Plains zebra	Perissodactyla	Adoption	Jan Pluháček et al. 2011
Equus caballus	Horse	Perissodactyla	Milk theft	S. Crowell - Davis; R. Keiper - pers. com. In Packer et al. 1992
Equus caballus	Feral horse	Perissodactyla	Kin selection	Nunez et al. 2013; Cameron et al. 1999a
Equus grevyi	Grevy's zebra	Perissodactyla	Reciprocity?	Olleova et al. 2012
Erythrocebus patas	Patas monkey	Primates	Missing	J. Chism & T.E. Rowell - pers. com. In Packer et al. 1992
Eumatopia jubatus	Steller sea lion	Carnivora	Milk theft	L. V. Higgins - pers. com. In Packer et al. 1992; Maniscalco et al. 2007
Felis catus	Domestic cat	Carnivora	Missing	Macdonald et al. 1987
Galea musteloides	Cuis	Rodentia	Milk theft	Rood 1972

Species	Common name	Taxon	Possible explanation of allonursing	Source
Giraffa camelopardalis	Giraffe	Cetartiodactyla	Milk theft	Pratt & Anderson 1979
Halichoeris grypus	Grey seal	Carnivora	Missing	Kovacs 1987
Helogale parvula	Dwarf mongoose	Carnivora	Kin selection and social benefit	N. & S. Creel & J. Rood - pers. com. In Packer et al. 1992; Creel et al. 1991
Heterocephalus glaber	Naked mole-rat	Rodentia	Missing	Ciszek 2000
Heterohyrax brucei	Bush hyrax	Hyracoidea	Milk theft	Hoeck 1982
Hippopotamus amphibius	Common hippopotamus	Cetartiodactyla	Kin selection *	Pluháček & Bartošová 2011
Hyaena brunnea	Brown hyaena	Carnivora	Kin selection and social benefit	G. Mills; D. & M. Owens; M. Knight & A. van Jaarsveld - pers. com. In Packer et al. 1992
Hydrochoreus hydrochoreus	Capybara	Rodentia	Missing	Macdonald 1981
Chlorocebus aethiops	Green monkey	Primates	Milk theft	L. Fairbanks - pers. com. In Packer et al. 1992
Lama guanicoe	Guanacos	Cetartiodactyla	Milk theft and compensation	Zapata et al. 2009ab; 2010
Lemur catta	Ringtail lemur	Primates	Kin selection and parenting	Pereira & Izard 1989; Gould 1992
Leptonychotes weddelli	Weddell seal	Carnivora	Milk theft	Kaufman et al. 1975
Loxodonta africana	African elephant	Proboscidea	Kin selection	P.C. Lee - pers. com. In Packer et a. 1992
Lycaon pictus	African wild dog	Carnivora	Kin selection	J. Malcolm per com In Packer et a. 1992
Macaca fuscata	Japanese macaque	Primates	Kin selection	Tanaka 2004
Macaca mulatta	Rhesus macaque	Primates	Kin selection	Berman 1982
Macaca radiata	Bonnet macaque	Primates	Missing	J. Silk - pers. com. In Packer etal. 1992
Macropus agilis	Agile wallaby	Diprotodontia	Missing	Merchant 1976
Macropus giganteus	Eastern grey kangaroo	Diprotodontia	Misdirected parental care	King et al. 2015
Meles meles	European badger	Carnivora	Missing	Dugdale et al. 2010
Microcavia australis	Dwarf cavy	Rodentia	Missing	Rood 1972
Microcebus murinus	Gray mouse lemur	Primates	Kin selection	Eberle & Kappeler 2006
Miopithecus talapoin	Talapoin monkey	Primates	Missing	Chism 1980
Mirounga angustirostris	Northern elephant seal	Carnivora	Milk theft	Le Boeuf et al. 1972; Riedman & Le Boeuf 1982

Species	Common name	Taxon	Possible explanation of allonursing	Source
Monachus schauinslandi	Hawaiian monk seal	Carnivora	Misdirected parental care	Boness 1990
Mungos mungo	Banded mongoose	Carnivora	Missing	J. Rood - pers. com. In Packer et al. 1992
Mus musculus	House mouse	Rodentia	Reciprocity and kin selection	J. Manning & W. Potts - pers. com. In Packer et al. 1992; Konig 2006
Nasua narica	Coati	Carnivora	Missing	Russell 1983
Neophoca cinerrea	Australian sea lion	Carnivora	Missing	L. V. Higgins - pers. com. In Packer et al. 1992; Pitcher at al. 2011
Nycticeius humeralis	Evening bat	Chiroptera	Milk evacuation	G. Wilkinson - pers. com. In Packer et al. 1992; Wilkinson 1992
Octodon degus	Degu	Rodentia	Kin selection	Ebensperger et al. 2002
Ochotona curzoniae	Black-lipped pika	Lagomorpha	Milk theft	A. Smith - pers. com. In Packer et al. 1992
Otocyon megalotis	Bat-eared fox	Carnivora	Kin selection	B. Maas - pers. com.in Packer et al. 1992; Pauw 2000
Ovis gmelini musimon	Mouflon	Cetartiodactyla	Compensation?	Réale et al. 1999
Panthera leo	African lions	Carnivora	Kin selection	A.E. Pusey & C. Packer - pers. obs. In Packer et al. 1992; Pusey & Packer 1994
Papio cynocephalus	Yellow baboon	Primates	Milk theft and social benefit	J. Altman & S. Wasse - pers. com. In Packer et al. 1992
Peromyscuss maniculatus	Deer mouse	Rodentia	Missing	Packer et al. 1992
Phacochoerus aethiopicus	Warthog	Cetartiodactyla	Kin selection	Bradley 1968; Plesner Jensen et al. 2000
Phyllostomus hastatus	Greater spear-nosed bat	Chiroptera	Missing	J. Bradbury - pers. com. In Packer et . 1992
Physeter macrocephalus	Sperm whales	Cetartiodactyla	Reciprocity and kin selection	Gero et al. 2009
Pipistrellus pipistrellus	Pipistrelle bat	ipistrelle bat Chiroptera Misdirected parental care		Kleiman 1969; Fanis & Jones 1996
Presbytis entellus Procavia johnsotni Propithecus candidus	Hanuman langur Rock hyrax Silky Sifaka	Primates Hyracoidea Primates	Milk theft Milk theft Missing	S.B. Hrdy - pers. com. In Packer et a. 1992 Hoeck 1982 Thalmann et al. 2007

Species	Common name	Taxon	Possible explanation of allonursing	Source
Rangifer tarandus	Reindeer	Cetartiodactyla	Milk theft, kin selection, reciprocity	Epsmark 1971; Engelhardt et al., 2014; 2015; 2016ab
Saguinus mystax	Moustached tamarin	Primates	Missing	Smith et al. 2001
Saimiri boliviensis boliviensis	Bolivian Squirrel Monkey	primates	Missing	Milligan et al. 2008
Senegalensis braccatus	Senegal galago	Primates	Missing	Kessler & Nash 2010
Suricata suricatta	<i>ricatta</i> Meerkat Carnivora Social		Social benefit	S.P. Doolan & D.W. Macdonald - pers. com. In Packer et al. 1992; Doolan & Macdonald 1999; MacLeod et al. 2013
Sus scrofa	Pig	Cetartiodactyla	Milk theft	Packer et al. 1992; Illmann et al. 2007
Syncerus caffer	Cape buffalo	Cetartiodactyla	Missing	F. Mizutani - pers. com. In Packer et al. 1992
Tadarida brasiliensis	Mexican free-tailed bat	Chiroptera	Misdirected parental care	McCracken - pers. com. In Packer et al. 1992
Tayassu tajacu	Collared peccary	Cetartiodactyla	Kin selection	Byers & Bekoff 1981; Byers 1983; Babbit & Packard 1990
Trichechus manatus	Florida manatee	Sirenia	Milk theft	T.J. O Shea - pers. com. in Packer et al. 1992
Tursiops aduncus	Bottlenose dolphin	Cetartiodactyla	Missing	Sakai et al. 2016
Ursus maritimus	Polar bear	Carnivora	Misdirected parental care	Lunn et al. 2000
Varecia variegata	Ruffed lemur	Primates	Kin selection	Pereira et al. 1987
Vulpes vulpes	Red fox	Carnivora	Kin selection and social benefit	Macdonald 1979
Zalophus californianus	California sea lion	Carnivora	Milk theft	Ono et al. 1987

* Extremely limited sample size

? Merely a plausible explanation (not directly tested, arises from the text)

Appendix 2: Herd composition and changes in individual zoos

Name	Sex	Age	Birth Date	Place of birth	Date of loss
Inallie	Sex	category	Date of increment	Where from	How / Where
Šimon	М	Adult	21.12.1986	Praha	6.5.2009
Berta	F	Adult	25.3.1988	Köln	
Kleopatra	F	Adult	13.1.1993 13.4.1994	Dvůr Králové Transport to Praha	
Eliška	F	Adult	6.10.1995	Praha	
Nikola	F	Adult	28.11.1997	Praha	30.3.2010
Nora	F	Adult	27.6.1999	Praha	
Diana	F	Adult	6.1.2003	Praha	-
Johan	М	Adult	20.12.1999	Rhenen	
Kasunga	F	Adult	2.7.2000	Olomouc	30.7.2009
Marek	М	Young	25.4.2006	Praha	5.5.2008
Hana	F	Young	16.8.2006	Praha	1.7.2009
Dagmar	F	Young	20.12.2006	Praha	7.3.2008
Inka	F	Young	26.1.2007	Praha	21.4.2008
Sandra	F	Young	23.8.2007	Praha	14.10.2008
Luděk	М	Young	26.8.2007	Praha	15.4.2009
Václav	М	Young	28.9.2007	Praha	15.4.2009
Mahulena	F	Young	17.11.2007	Praha	23.6.2009
Bořek	М	Young	11.7.2008	Praha	13.5.2010
Slávek	М	Young	19.1.2009	Praha	- 15.12.2010
Bedřiška	F	Young	1.3.2009	Praha	21.3.2011
Gabriela	F	Young	8.3.2009	Praha	-
Jiří	М	Young	28.4.2009	Praha	10.11.2010
Laura	F	Young	30.5.2009	Praha	- 21.3.2011
Farra	F	Young	30.10.2007 24.6.2009	Rapperswill Transport to Praha	
Jakub	М	Young	24.7.2010	Praha	

Table 1: Herd composition in Prague zoo

Name	Sex	Age	Birth Date	Place of birth	Date of loss
1 (unite	Dex	category	Date of increment	Where from	How / Where
František	М	Voung	14.10.2011	Praha	
FTAILISCK	IVI	Young			
Vilma	F	Voung	6.1.2011	Praha	
viinia	Г	Young			
Doubravka	F	Vouna	23.1.2011	Praha	
Бопріалка	г	Young			

Table 2: Herd composition in Olomouc zoo

Nama	Com	Age	Birth Date	Place of birth	Date of loss
Name	Sex	category	Date of increment	Where from	How / Where
Veronika	F	Adult	15.12.1988	Olomouc	
Amina	F	Adult	23.10.1994	Olomouc	
Vimborlor	F	Adult	20.3.1998	Dvůr Králové	
Kimberley	Г	Adult	15.4.1999	Transport to Olomouc	
Zaira	F	Adult	14.5.2000	Olomouc	
Lerbie	F	Adult	7.11.2002	Olomouc	
Samantha	F	Adult	31.5.2004	Olomouc	
Marc	М	Adult	24.5.2003	Arnhem	
Marc	IVI	Adult	24.5.2006	Transport to Olomouc	
Susanne	F	Young	2.5.2008	Olomouc	
Natasa	F	Young	19.5.2008	Olomouc	
Pavlina	F	Young	6.4.2009	Olomouc	
Kayla	F	Young	17.1.2010	Olomouc	
Zainabu	F	Young	26.2.2010	Olomouc	
Wambua	М	Young	12.5.2010	Olomouc	

Name	Sex	Age	Birth Date	Place of birth	Date of loss
Iname	Sex	category	Date of increment	Where from	How / Where
Nancy	F	Adult	30.3.1993	Liberec	
Sandra	F	Adult	27.1.2000	Liberec	21.4.2008
G19	F	A .J14	29.3.1985	Dvůr Králové	5 4 2000
Sulika	Г	Adult	16.4.1986	Transport to Liberec	5.4.2009
Kimi	М	Young	24.7.2007	Liberec	20.4.2009
Mike	М	Young	24.8.2006	Arnhem	
Nela	F	Young	21.4.2008	Liberec	
Nisa	F	Young	24.5.2008	Liberec	-
Sangha	F	Young	7.3.2006	Liberec	16.11.2008
Twiga	F	Young	9.12.2006	Liberec	

Table 3: Herd composition in Liberec zoo

Table 4: Herd composition of Rothschild's giraffes in Dvůr Králové zoo

Name	Sex	Age	Birth Date	Place of birth	Date of loss
Ivaille	Sex	category	Date of increment	Where from	How / Where
Viola	F	Adult	3.4.1982	Dvůr Králové	19.11.2010
Ali	М	Young	22.6.2009	Dvůr Králové	10.8.2010
Jan	М	Young	25.7.2009	Dvůr Králové	10.8.2010
Noel	М	Young	26.7.2008	Dvůr Králové	16.9.2010
Vilem	М	Young	15.12.2007	Dvůr Králové	11.8.2009
Kimi	F	Adult	6.2.1990	Dvůr Králové	
Mick	М	Young	2.8.2011	Dvůr Králové	_
Jenifer	F	Young	11.2.2007	Dvůr Králové	
Raha	F	Young	10.11.2011	Dvůr Králové	
Jaruna	F	Adult	2.7.1997	Olomouc	
Johan	М	Young	23.8.2011	Dvůr Králové	
Kenia	F	Adult	2.5.2000	Barcelona	
Akin	М	Young	7.10.2001	Dvůr Králové	

Name	Sex	Age	Birth Date	Place of birth	Date of loss
Iname	Sex	category	Date of increment	Where from	How / Where
	-				
Viktoria	F	Adult	1.11.2001	Dvůr Králové	
Tery	М	Young	18.8.2010	Dvůr Králové	
Etola	F	Adult	20.11.2001	Dvůr Králové	
Edgar	М	Young	12.8.2011	Dvůr Králové	
Ozák	М	Young	5.1.2010	Dvůr Králové	_
	Б	A 1 1/	26.9.2005	Dvůr Králové	
Ella	F	Adult			
Legas	F	Young	7.7.2010	Dvůr Králové	_
0			5.10.2006	Hannover	
Johari	F	Adult	28.5.2008	transport to DK	_
			12.7.1997	Liberec	
Nina	F	Adult	10.7.1998	transport to DK	-
			2.3.2002	Rhenen	
Tommy	М	Adult	13.5.2002	transport to DK	-

Table 5: Herd composition of Reticulated giraffes in Dvůr Králové zoo

Name	Sex	Age	Birth Date	Place of birth	Date of loss
Name	Sex	category	Date of increment	Where from	How / Where
Julie D	F	Adult	23.5.2003	Dvůr Králové	
Justina	F	Young	27.8.2011	Dvůr Králové	
Julie B	F	Adult	8.12.2006 11.4.2008	Brno Transport to DK	-
Joachim	М	Young	12.10.2011	Dvůr Králové	
Brindisi	F	Adult	28.12.1989	Dvůr Králové	
Bazyl	М	Young	1.11.2011	Dvůr Králové	
Lydie	F	Adult	23.12.2001	Amsterdam	
Lyule	1'	Auun	17.4.2003	Transport to DK	
Lukrecie	F	Young	7.11.2010	Dvůr Králové	
Tootsie	F	Adult	5.10.1995	Dvůr Králové	
Tim	М	Young	3.10.2010	Dvůr Králové	
Tanaka	F	Adult	11.8.2002	Dvůr Králové	
Tanja	F	Young	22.10.2010	Dvůr Králové	
Izabela	F	Young	23.9.2010	Dvůr Králové	

Name	Sex	Age	Birth Date	Place of birth	Date of loss	
	Sex	category	Date of increment	Where from	How / Where	
Leila	F	Young	16.7.2006	Dvůr Králové		
Ituri	F	Young	1.8.2006	Dvůr Králové		
Bisina	F	Young	29.8.2009	Dvůr Králové		
Jeník	М	Young	22.8.2009	Dvůr Králové		
Jitu	М	Adult	2.2.2003	Frankfurt		
JILU	IVI	Adult	2.6.2004	Transport to DK		

Appendix 3: Feeding ration in individual zoos

Type of feed	Summer	Winter	Comments
Bran	0.3 kg	0.3 kg	
Oat flakes	0.3 kg	0.3 kg	Mash
Mashed oat	1.5 kg	1.5 kg	
Pellets Browser	3 kg	3 kg	
Alfalfa pellets	1.5 kg	1.5 kg	
Alfalfa hay	cca 7 kg	cca 7 kg	
Fresh green fodder	cca / kg		
Browse (norway maple, goat willow, sessile oak, cherry tree)	1-2 branches	1-2 branches	
Carrot	1 kg	1 kg	
Cabbage	0.1 kg	0.1 kg	
Apples	1 kg	1 kg	
Onion	0.1 kg	0.1 kg	
Celery	0.5 kg	0.5 kg	
Parsley root	0.5 kg	0.5 kg	

Table 1: Feeding ration in Prague zoo

Table 2: Feeding ration in Olomouc zoo

Type of feed	Summer	Winter	Comments
Pellets ZOO A	4.3 kg	4.3 kg	
Alfalfa pellets	1.5 kg	1.5 kg	
Carrot, beetroot, apples	1 - 2 kg	1 - 2 kg	
Alfalfa hay		ad libitum	
Green alfalfa	5 kg		
Browse (birch, willow, hornbeam, oak, rowan berry)	1 - 2 branches	1 - 2 branches	
Oat flakes	0.2 kg	0.2 kg	
Linseed extrudate	0.5 kg	0.5 kg	
Wheat bran	0.2 kg	0.2 kg	
Milk powder	0.1 kg	0.1 kg	Mash
Glukopur	0.1 kg	0.1 kg	
Rapass (extruded rapeseed meal)	0.1 kg	0.1 kg	
Feeding limestone	10 g	10 g	

Table 3: Feeding ration in Liberec zoo

Type of feed	Summer	Winter	Comments
Pellets ZOO A	3.5 kg	3.5 kg	
Mzuri	1.5 kg	1.5 kg	
Boskos	0.75 kg	0.75 kg	
Carrot	1.5 kg		
Carrot		1.5 kg	5 times a week
Beetroot		1.5 kg	2 times a week
Alfalfa hay + meadow hay	30 kg	30 kg	
Browse	ad libitum	ad libitum	

Type of feed	Summer	Winter	Comments
Pellets ZOO A	3.5 kg		
Mzuri	1.5 kg		
Browser Kasper	0.75 kg		
Alfalfa pellets	1.25 kg	0 - 0.63 kg	
Vegetable + Fruit	3 kg	1.5 kg	Vegetable : Fruit in ratio 2 : 1
Carrot	1.5 kg		
Herbs (dried nettle)	ad libitum	ad libitum	
Vitamix S4 plus	ad libitum	ad libitum	
Uniruminal	30 g	30 g	
Lactiferm L5	5 g	5 g	
Mineral. lick (minerallecksteine and Mikro Mg Super)	ad libitum	ad libitum	
Browse	ad libitum	ad libitum	
Coarse forage		ad libitum	
Green fodder (green alfalfa-alfalfa hay and meadow hay)	ad libitum		
Oat flakes	250 g	250 g	
Linseed	200 g	200 g	
Wheat bran	250 g	250g	
Milk powder	125 g	125 g	
Herbs (dried nettle)	50 g	50 g	Mash
Glukopur	60 g	60 g	
vitamix S4 plus	50 g	50 g	
Soy flour	60 g	60 g	
Feeding limestone	50 g	50 g	
Oak bark	25 g	25 g	In cases of diarhea only

Table 4: Feeding ration in Dvůr Králové zoo